AREA OF RESIDENTIAL PROPERTIES IN THE PHASE

期數中的住宅物業的面積

Description	Description of Residential Property 物業的描述		Saleable Area (including balcony, utility platform and verandah, if any) sq. metre (sq.ft.) 實用面積 (包括露台、	Area of other specified items (Not included in the Saleable Area) 其他指明項目的面積 (不計算入實用面積) sq. metre (sq.ft.) 平方米(平方呎)									
Block Name 大廈名稱	Floor 樓層	Flat 單位	及工作平台及陽台 (如有)) 平方米 (平方呎)	Air-conditioning Plant Room 空調機房	Bay Window 窗台	Cockloft 閣樓	Flat Roof 平台	Garden 花園	Parking Space 停車位	Roof 天台	Stairhood 梯屋	Terrace 前庭	Yard 庭院
	6/F	Garden Suite A	135.852(1462) Balcony 露台: - Utility Platform 工作平台: 1.555(17)	_	_	_	_	66.662 (718)	_	-	_	_	_
	6樓	Garden Suite B	135.424(1458) Balcony 露台: - Utility Platform 工作平台: 1.555(17)	_	_	-	_	63.442 (683)	_	-	_	-	_
	7/F-12/F, 15/F-23/F & 25/F 7樓至12樓、	А	139.511(1502) Balcony 露台: 4.075(44) Utility Platform 工作平台: 1.555(17)	_	_	-	_	_	-	-	_	_	_
		В	87.473(942) Balcony 露台: 3.600(39) Utility Platform 工作平台: 1.500(16)	_	_	_	_	_	_	_	_	-	_
Crown Tower	15樓至23樓 及25樓	15樓至23樓 及25樓 C	138.799(1494) Balcony 露台: 3.800(41) Utility Platform 工作平台: 1.555(17)	-	_	_	-	_	_	-	_	-	_
	26/F	Villa A	141.348(1521) Balcony 露台: 4.200(45) Utility Platform 工作平台: 1.555(17)	_	_	-	23.199 (250)	-	_	-	_	-	-
	26樓	Villa B	150.123(1616) Balcony 露台: 3.800(41) Utility Platform 工作平台: 1.555(17)	_	_	-	33.723 (363)	_	-	-	_	_	_
	27/F	Penthouse A	141.348(1521) Balcony 露台: 4.200(45) Utility Platform 工作平台: 1.555(17)	_	_	_	_	-	-	107.514 (1157)	_	-	-
	27樓	Penthouse B	148.020(1593) Balcony 露台: 3.800(41) Utility Platform 工作平台: 1.555(17)	-	_	_	_	-	_	99.650 (1073)	_	-	_

The saleable area and the floor area of the residential property and the floor area of balcony, utility platform and verandah (if any) are calculated in accordance with Section 8 of the Residential Properties (First-hand Sales) Ordinance; and the areas of the other specified items (not included in the saleable area) are calculated in accordance with Part 2 of Schedule 2 of the Residential Properties (First-hand Sales) Ordinance.

Notes:

- 1. The areas as specified above in square feet are converted at a rate 1 square metre = 10.764 square feet and rounded off to the nearest whole square foot, which may slightly different from that shown in square metre.
- 2. The symbol " " as shown in the above table denotes "Not provided".
- 3. There is no verandah in the residential properties of the Phase.
- 4. 13/F,14/F and 24/F are omitted in each Tower.

住宅物業的實用面積,以及露台、工作平台及陽台(如有)的樓面面積,是按照《一手住宅物業銷售條例》第8條計算得出的。其他指明項目的面積(不計算入實用面積),是按照《一手住宅物業銷售條例》附表2第2部計算得出的。

- 1.上述以平方呎所列之面積,均以1平方米=10.764平方呎換算,並以四捨五 入至整數平方呎,與以平方米表述之面積可能有些微差異。
- 2. 上表所顯示之「一」符號代表「不提供」。
- 3. 期數的住宅物業不設陽台。
- 4. 每座均不設13樓、14樓及24樓。

AREA OF RESIDENTIAL PROPERTIES IN THE PHASE 期數中的住宅物業的面積

Description of Residential Property 物業的描述		al Property	Saleable Area (including balcony, utility platform and verandah, if any) sq. metre (sq.ft.) 實用面積 (包括露台、	Area of other specified items (Not included in the Saleable Area) 其他指明項目的面積 (不計算入實用面積) sq. metre (sq.ft.) 平方米(平方呎)									
Block Name 大廈名稱	Floor 樓層	Flat 單位	及工作平台及陽台 (如有)) 平方米 (平方呎)	Air-conditioning Plant Room 空調機房	Bay Window 窗台	Cockloft 閣樓	Flat Roof 平台	Garden 花園	Parking Space 停車位	Roof 天台	Stairhood 梯屋	Terrace 前庭	Yard 庭院
	6/F	Garden Suite A	114.216(1229) Balcony 露台: - Utility Platform 工作平台: 1.555(17)	_	_	_	-	71.786 (773)	_	-	_	_	-
	6樓	Garden Suite B	109.820(1182) Balcony 露台: - Utility Platform 工作平台: 1.555(17)	-	_	_	-	54.452 (586)	_	_	_	-	-
	A 7/F-12/F, 15/F-23/F & 25/F 7樓至12樓、 15樓至23樓 及25樓 C	А	117.247(1262) Balcony 露台: 3.500(38) Utility Platform 工作平台: 1.555(17)	-	_	_	-	_	_	_	_	-	-
		В	87.551(942) Balcony 露台: 3.600(39) Utility Platform 工作平台: 1.500(16)	-	_	_	-	-	_	_	_	-	-
Queen Tower 1		С	113.187(1218) Balcony 露台: 3.725(40) Utility Platform 工作平台: 1.555(17)	-	_	_	-	-	_	_	_	-	-
	26/F	Villa A	128.593(1384) Balcony 露台: 3.500(38) Utility Platform 工作平台: 1.555(17)	-	_	_	33.896 (365)	-	_	_	_	-	-
	26樓	Villa B	114.736(1235) Balcony 露台: 3.850(41) Utility Platform 工作平台: 1.555(17)	-	_	_	23.497 (253)	-	_	_	_	-	-
	27/F	Penthouse A	125.816(1354) Balcony 露台: 3.500(38) Utility Platform 工作平台: 1.555(17)	-	-	_	-	-	-	104.507 (1125)	_	-	-
	27樓	Penthouse B	114.735(1235) Balcony 露台: 3.850(41) Utility Platform 工作平台: 1.555(17)	_	_	_	_	_	_	64.965 (699)	/	_	_

The saleable area and the floor area of the residential property and the floor area of balcony, utility platform and verandah (if any) are calculated in accordance with Section 8 of the Residential Properties (First-hand Sales) Ordinance; and the areas of the other specified items (not included in the saleable area) are calculated in accordance with Part 2 of Schedule 2 of the Residential Properties (First-hand Sales) Ordinance.

Notes:

- 1. The areas as specified above in square feet are converted at a rate 1 square metre = 10.764 square feet and rounded off to the nearest whole square foot, which may slightly different from that shown in square metre.
- 2. The symbol " " as shown in the above table denotes "Not provided".
- 3. There is no verandah in the residential properties of the Phase.
- 4. 13/F,14/F and 24/F are omitted in each Tower.

住宅物業的實用面積,以及露台、工作平台及陽台(如有)的樓面面積,是按 照《一手住宅物業銷售條例》第8條計算得出的。其他指明項目的面積(不計算 入實用面積),是按照《一手住宅物業銷售條例》附表2第2部計算得出的。

- 1.上述以平方呎所列之面積,均以1平方米=10.764平方呎換算,並以四捨五 入至整數平方呎,與以平方米表述之面積可能有些微差異。
- 2. 上表所顯示之「一」符號代表「不提供」。
- 3. 期數的住宅物業不設陽台。
- 4. 每座均不設13樓、14樓及24樓。

AREA OF RESIDENTIAL PROPERTIES IN THE PHASE

期數中的住宅物業的面積

Description of Residential Property 物業的描述		al Property	Saleable Area (including balcony, utility platform and verandah, if any) sq. metre (sq.ft.) 實用面積 (包括露台、	Area of other specified items (Not included in the Saleable Area) 其他指明項目的面積 (不計算入實用面積) sq. metre (sq.ft.) 平方米(平方呎)									
Block Name 大廈名稱	Floor 樓層	Flat 單位	及工作平台及陽台 (如有)) 平方米 (平方呎)	Air-conditioning Plant Room 空調機房	Bay Window 窗台	Cockloft 閣樓	Flat Roof 平台	Garden 花園	Parking Space 停車位	Roof 天台	Stairhood 梯屋	Terrace 前庭	Yard 庭院
		Α	102.938(1108) Balcony 露台: 3.375(36) Utility Platform 工作平台: 1.500(16)	-	_	_	-	-	-	-	-	_	-
	6/F 6樓	В	96.794(1042) Balcony 露台: 3.500(38) Utility Platform 工作平台: 1.500(16)	-	-	-	-	-	-	-	-	-	1
		С	89.741(966) Balcony 露台: 3.400(37) Utility Platform 工作平台: 1.500(16)	-	-	_	-	-	-	-	-	-	1
		D	85.432(920) Balcony 露台: 3.738(40) Utility Platform 工作平台: 1.500(16)	-	-	-	-	-	-	-	-	-	-
Queen Tower 2		Α	102.469(1103) Balcony 露台: 3.375(36) Utility Platform 工作平台: 1.500(16)	-	_	_	-	-	-	-	-	-	_
	7/F-12/F,	В	90.516(974) Balcony 露台: 3.300(36) Utility Platform 工作平台: 1.500(16)	-	_	_	-	-	_	_	_	_	-
	15/F-23/F & 25/F 7樓至12樓、	С	96.878(1043) Balcony 露台: 3.500(38) Utility Platform 工作平台: 1.500(16)	-	-	-	-	-	-	-	-	-	-
	15樓至23樓 及25樓	D	89.873(967) Balcony 露台: 3.400(37) Utility Platform 工作平台: 1.500(16)	-	_	_	-	-	-	-	-	-	-
		E	85.538(921) Balcony 露台: 3.738(40) Utility Platform 工作平台: 1.500(16)	-	_	_	-	-	-	-	-	-	-

The saleable area and the floor area of the residential property and the floor area of balcony, utility platform and verandah (if any) are calculated in accordance with Section 8 of the Residential Properties (First-hand Sales) Ordinance; and the areas of the other specified items (not included in the saleable area) are calculated in accordance with Part 2 of Schedule 2 of the Residential Properties (First-hand Sales) Ordinance.

Notes:

- 1. The areas as specified above in square feet are converted at a rate 1 square metre = 10.764 square feet and rounded off to the nearest whole square foot, which may slightly different from that shown in square metre.
- 2. The symbol " " as shown in the above table denotes "Not provided".
- 3. There is no verandah in the residential properties of the Phase.
- 4. 13/F,14/F and 24/F are omitted in each Tower.

住宅物業的實用面積,以及露台、工作平台及陽台(如有)的樓面面積,是按照《一手住宅物業銷售條例》第8條計算得出的。其他指明項目的面積(不計算入實用面積),是按照《一手住宅物業銷售條例》附表2第2部計算得出的。

- 1.上述以平方呎所列之面積,均以1平方米=10.764平方呎換算,並以四捨五 入至整數平方呎,與以平方米表述之面積可能有些微差異。
- 2. 上表所顯示之「一」符號代表「不提供」。
- 3. 期數的住宅物業不設陽台。
- 4. 每座均不設13樓、14樓及24樓。

AREA OF RESIDENTIAL PROPERTIES IN THE PHASE 期數中的住宅物業的面積

Description of Residential Property 物業的描述		ial Property	Saleable Area (including balcony, utility platform and verandah, if any) sq. metre (sq.ft.) 實用面積 (包括露台、	Area of other specified items (Not included in the Saleable Area) 其他指明項目的面積 (不計算入實用面積) sq. metre (sq.ft.) 平方米(平方呎)									
Block Name 大廈名稱	Floor 樓層	Flat 單位	及工作平台及陽台 (如有)) 平方米 (平方呎)	Air-conditioning Plant Room 空調機房	Bay Window 窗台	Cockloft 閣樓	Flat Roof 平台	Garden 花園	Parking Space 停車位	Roof 天台	Stairhood 梯屋	Terrace 前庭	Yard 庭院
	26/F	Queen Mansion	197.618(2127) Balcony 露台: 3.375(36) Utility Platform 工作平台: 1.500(16)	-	_	_	62.431 (672)	_	_	_	_	-	-
Queen	26樓	Villa B	151.896(1635) Balcony 露台: - Utility Platform 工作平台: -	_	_	_	17.661 (190)	-	_	_	_	-	-
Tower 2	27/F	Penthouse A	199.958(2152) Balcony 露台: 3.375(36) Utility Platform 工作平台: 1.500(16)	_	_	_	-	-	-	145.198 (1563)	_	-	-
	27樓	Penthouse B	151.896(1635) Balcony 露台: - Utility Platform 工作平台: -	_	_	_	2.022 (22)	-	_	95.817 (1031)	3.240 (35)	-	-

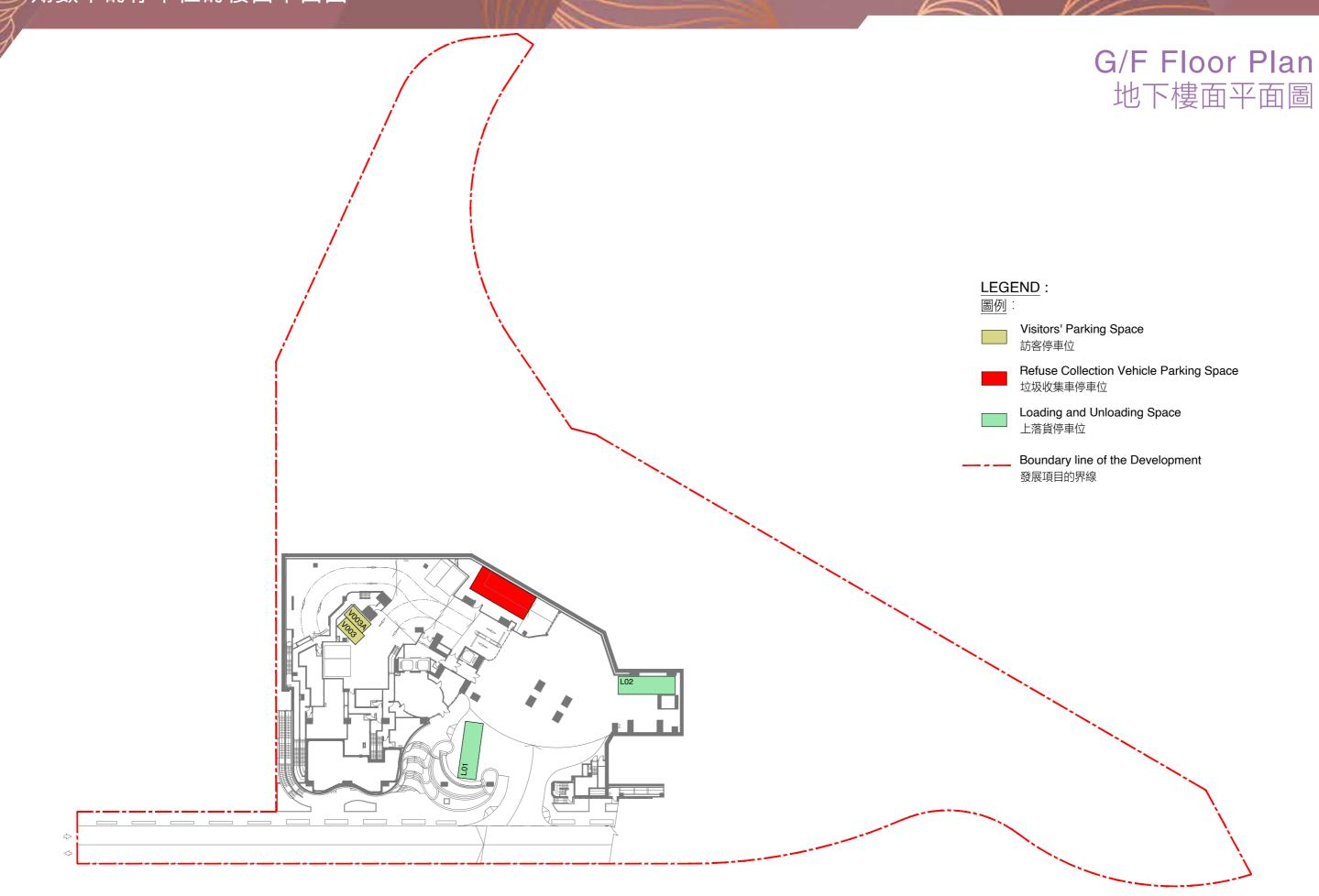
The saleable area and the floor area of the residential property and the floor area of balcony, utility platform and verandah (if any) are calculated in accordance with Section 8 of the Residential Properties (First-hand Sales) Ordinance; and the areas of the other specified items (not included in the saleable area) are calculated in accordance with Part 2 of Schedule 2 of the Residential Properties (First-hand Sales) Ordinance.

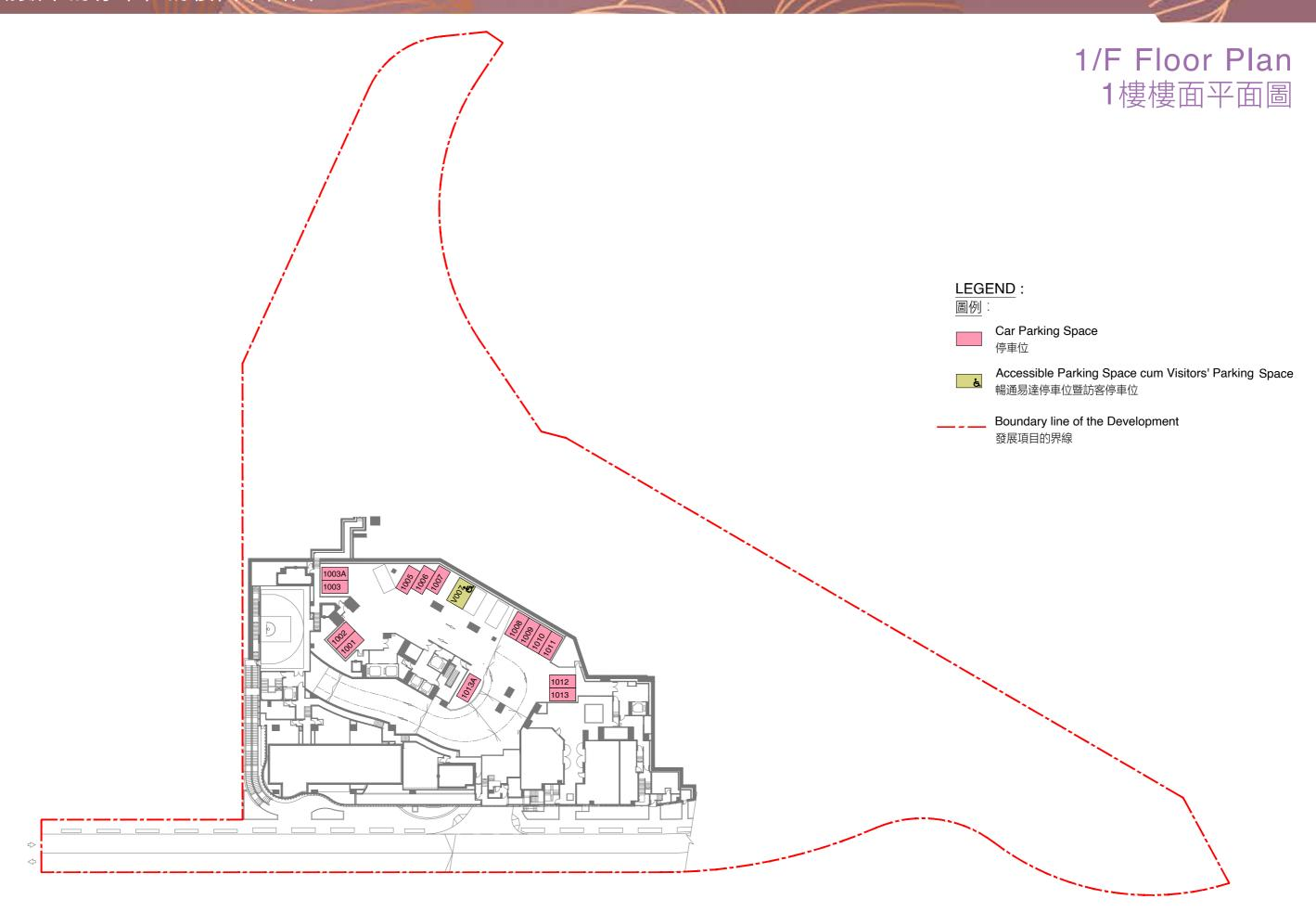
住宅物業的實用面積,以及露台、工作平台及陽台(如有)的樓面面積,是按 照《一手住宅物業銷售條例》第8條計算得出的。其他指明項目的面積(不計算 入實用面積),是按照《一手住宅物業銷售條例》附表2第2部計算得出的。

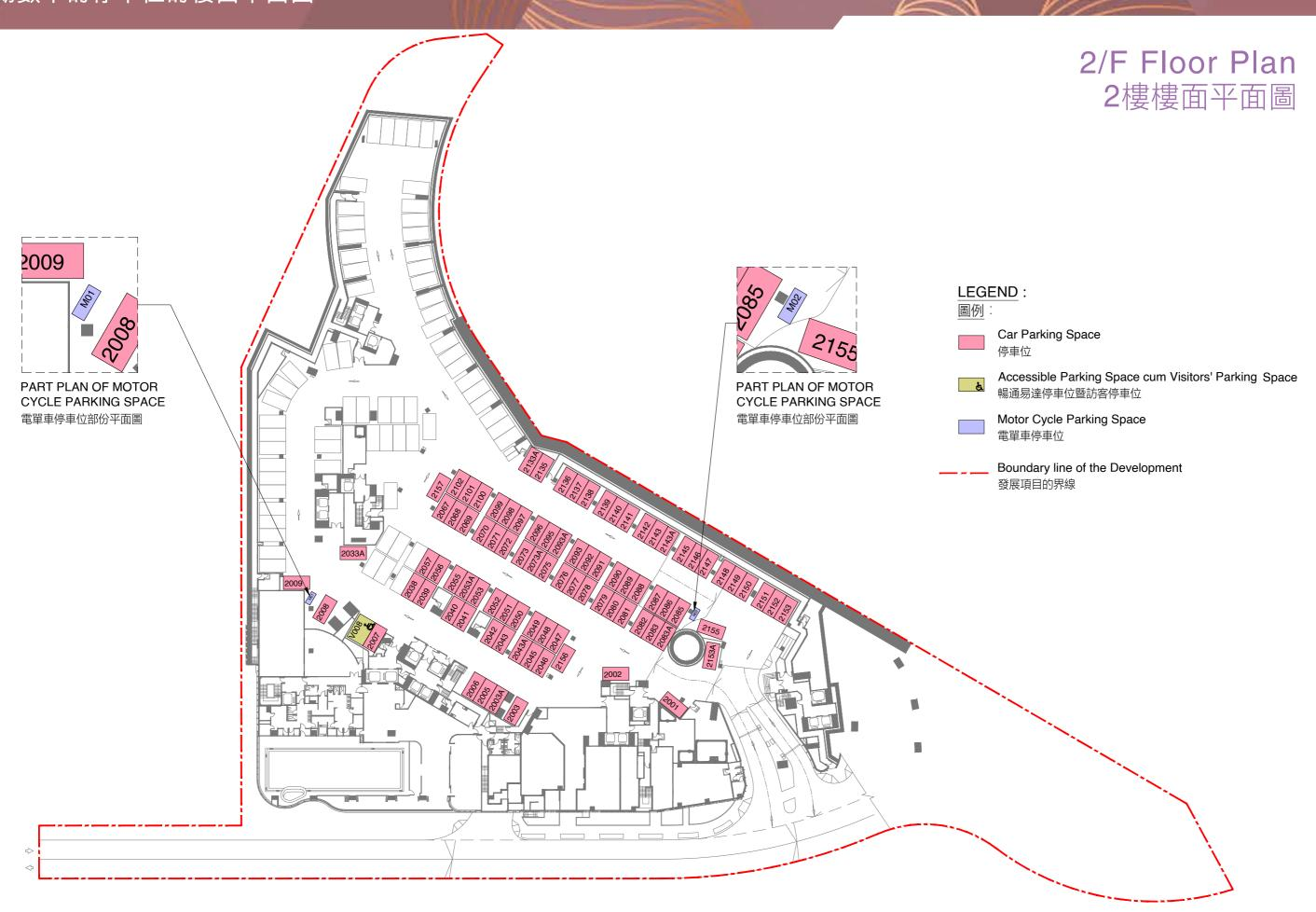
Notes:

- 1. The areas as specified above in square feet are converted at a rate 1 square metre = 10.764 square feet and rounded off to the nearest whole square foot, which may slightly different from that shown in square metre.
- 2. The symbol " " as shown in the above table denotes "Not provided".
- 3. There is no verandah in the residential properties of the Phase.
- 4. 13/F,14/F and 24/F are omitted in each Tower.

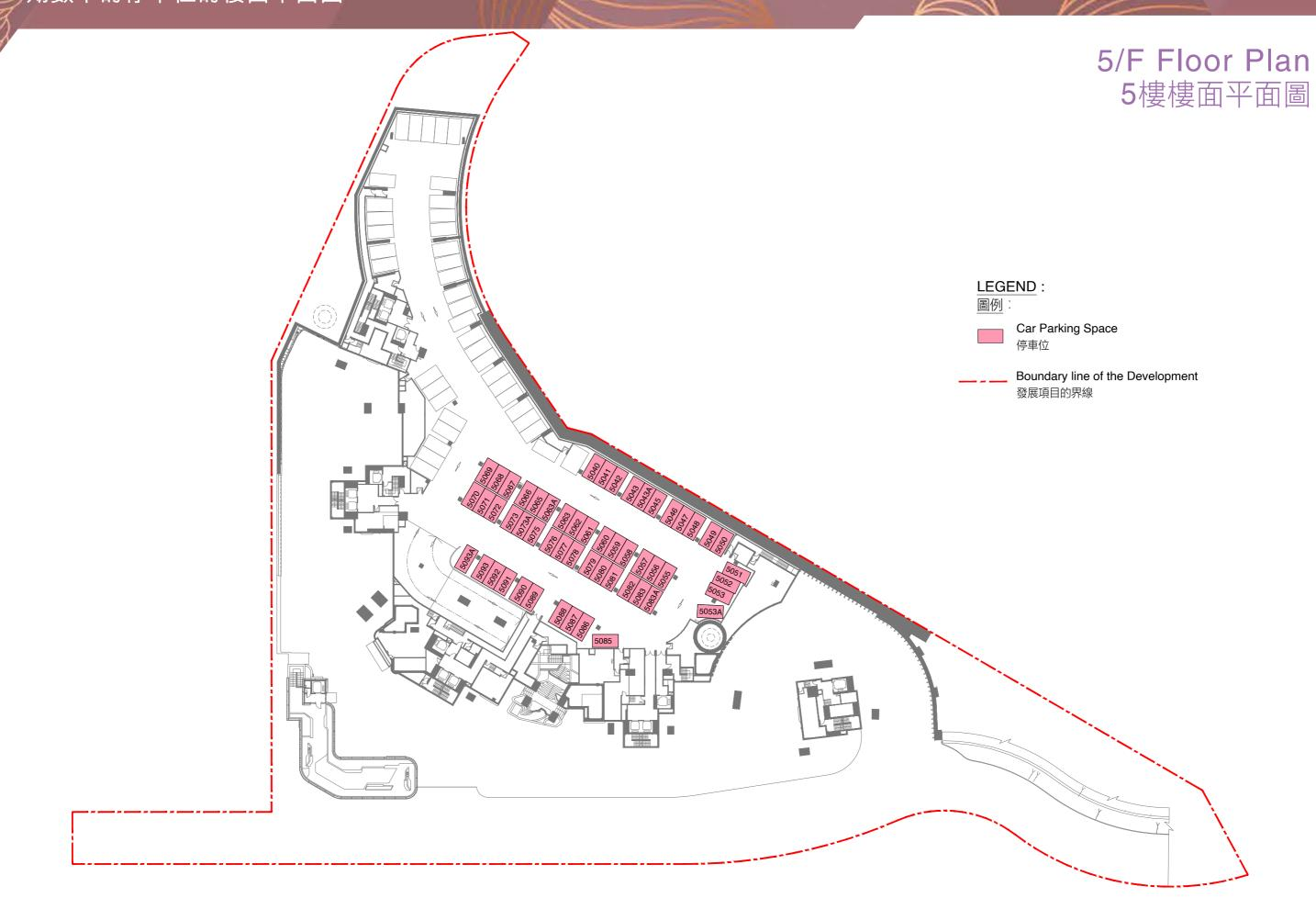
- 1.上述以平方呎所列之面積,均以1平方米=10.764平方呎換算,並以四捨五 入至整數平方呎,與以平方米表述之面積可能有些微差異。
- 2. 上表所顯示之「一」符號代表「不提供」。
- 3. 期數的住宅物業不設陽台。
- 4. 每座均不設13樓、14樓及24樓。











FLOOR PLANS OF PARKING SPACES IN THE PHASE 期數中的停車位的樓面平面圖

LOCATION, NUMBER, DIMENSIONS AND AREA OF PARKING SPACES 停車位位置、數目、尺寸及面積:

	Type of Parking Space 停車位類別	Location 位置	Number 數目	Dimensions (LxW) (m) 尺寸(長x闊)(米)	Area of each Parking Space (sq.m.) 每個停車位面積(平方米)	
		5/F 5樓	55			
	Car Parking Space	3/F 3樓	56	5.0 x 2.5	12.5	
	停車位	2/F 2樓	90	5.0 X 2.5	12.5	
		1/F 1樓	14			
	Motor Cycle Parking Space 電單車停車位	2/F 2樓	2	2.4 x 1.0	2.4	
		3/F 3樓	1			
	Accessible Parking Space cum Visitors' Parking Space 暢通易達停車位暨訪客停車位	2/F 2樓	1	5.0 x 3.5	17.5	
Ė		1/F 1樓	1			
	Visitors' Parking Space 訪客停車位	G/F	2	5.0 x 2.5	12.5	
	Refuse Collection Vehicle Parking Space 垃圾收集車停車位	地下	1	12.0 x 5.0	60	
	Loading and Unloading Space	3/F 3樓	1	11.0 x 3.5	38.5	
	上落貨停車位	G/F 地下	2	11.0 x 3.5	30.3	

SUMMARY OF THE PRELIMINARY AGREEMENT FOR SALE AND PURCHASE

臨時買賣合約的摘要

- 1. A preliminary deposit of 5% is payable on the signing of the preliminary agreement for sale and purchase (the "preliminary agreement");
- 2. The preliminary deposit paid by the purchaser on the signing of the preliminary agreement will be held by a firm of solicitors acting for the owner, as stakeholders;
- 3. If the purchaser fails to execute the agreement for sale and purchase within 5 working days after the date on which the purchaser enters into the preliminary agreement
 - (i) the preliminary agreement is terminated;
 - (ii) the preliminary deposit is forfeited; and
 - (iii) the owner does not have any further claim against the purchaser for the failure.

- 1. 在簽署臨時買賣合約(該"臨時合約")時須支付款額為5%的臨時訂金;
- 2. 買方在簽署該臨時合約時支付的臨時訂金,會由代表擁有人行事的律師事務所以保證金保存人的身分 持有;
- 3. 如買方沒有於訂立該臨時合約的日期之後5個工作日內簽立買賣合約一
 - (i) 該臨時合約即告終止;
 - (ii) 有關的臨時訂金即予沒收;及
 - (iii) 擁有人不得就買方沒有簽立買賣合約而針對買方提出進一步申索。

The executed Deed of Mutual Covenant and Management Agreement of the Development ("DMC") provides that: -

A. Common parts of the Development

- (i) "Common Areas and Facilities" means collectively the Development Common Areas and Facilities, the Residential Common Areas and Facilities, the Car Park Common Areas and Facilities and all those parts and such of the facilities of the Development designated as common areas and facilities in any Sub-Deed of Mutual Covenant (as defined below).
- (ii) "Development Common Areas and Facilities" means and includes :-
 - (a) such parts of the Development which are intended for common use and benefit of the Development including but not limited to the passages, entrances, walkways, stairways, landings, platforms, boundary fence walls, lobbies, landscaped areas, driveways, roadways and pavements, ramps, planters, vertical greening, refuse storage & material recovery chamber, refuse collection vehicle parking space, main switch rooms, sub-main switch room, emergency generator room, caretakers' office, Owners' Committee office (if any), fire service control room, water meter cabinet, lift lobby, lift, hose reels, electrical rooms, pipe ducts, fuel tank room, street hydrant pump room, sprinkler pump room, fire service water pump room, potable/flushing water pump room, potable/flushing and fire service water booster pump room, sprinkler control valve room and emergency vehicular access and such of the drains, channels, water mains, sewers, fresh and salt water storage tanks, fresh and salt water intakes and mains, storm water storage tank and drainage connection, communal television and radio aerial systems for reception of television and radio broadcast, telecommunications and broadcasting distribution networks, cable television system (if any), wires, cables and other facilities whether ducted or otherwise which are or at any time may be in under or over or passing through the Lot through which fresh or salt water, sewage, gas, telephone, electricity and other services are supplied to the Development, trees, shrubs and other plants and vegetation, lamp posts and other lighting facilities, fire prevention and fighting equipment and apparatus, security systems and apparatus, ventilation system and any other mechanical systems, devices or facilities installed or provided in the Development intended for common use and benefit of the Development which are (insofar as they are capable of being identified and shown on plans and insofar as Phase 1 is concerned) for the purposes of identification only shown coloured Orange on the plans certified by the Authorized Person and annexed to the DMC:
 - (b) T278 (which being the tree (being ixonanthes reticulate) which is required to be preserved by the Owners under the Conditions and is shown for identification purpose only coloured Orange and marked "T278" on the plans certified by the Authorized Person and annexed to the DMC) and T18 (which being the tree (being aquilaria sinensis) which is required to be preserved by the Owners under the Conditions and is shown for identification purpose only coloured Orange and marked "T18" on the plans certified by the Authorized Person and annexed to the DMC);
 - (c) the Slope and Retaining Structures;
 - (d) the Pink Hatched Blue Area and the Pink Hatched Blue Hatched Black Area (but excluding for the avoidance of doubt, such parts of the Residential Common Areas and Facilities which are shown coloured Green Cross Hatched Orange for identification purpose only on the plans certified by the Authorized Person and annexed to the DMC);
 - (e) parts of the Landscaped Works and Areas (other than those forming part of the Residential Common Areas and Facilities);

- (f) the transformer room(s), cable accommodations and all associated facilities;
- (g) such other areas, apparatus, devices, systems and facilities of and in the Lot and the Development designated as Development Common Areas and Facilities in accordance with the DMC and the Sub-Deed of Mutual Covenant (if any); and
- (h) to the extent not specifically provided in paragraphs (a) to (f) above, such other parts of the Lot and the Development:-
 - (i) any parts of the Development covered by paragraph (a) of the definition of "common parts" set out in section 2 of the Building Management Ordinance (Cap.344); and/or
 - (ii) any parts specified in Schedule 1 to the Building Management Ordinance (Cap.344) and included under paragraph (b) of the definition of "common parts" set out in section 2 of the Building Management Ordinance (Cap.344);

but excluding:-

- (i) the Residential Common Areas and Facilities and the Car Park Common Areas and Facilities; and
- (ii) such areas within the Development the exclusive right and privilege to hold, use, occupy and enjoy which belongs to any particular Owner and such facilities within the Development serving only any particular Owner.
- (iii) "Residential Common Areas and Facilities" means and includes:-
 - (a) those parts of the Residential Accommodation in the Development intended for the common use and benefit of the Owners, occupiers and tenants of the Residential Accommodation and the bona fide guests, visitors or invitees thereof, includes but not limited to the Residential Recreational Facilities, the Loading and Unloading Spaces, the Visitors' Parking Spaces, the Accessible Parking Spaces, flat roofs (other than those forming part of an Unit), roofs (other than those forming part of an Unit), upper roofs, lift machine rooms, fan rooms, water meter cabinets, pipe ducts, electrical meter rooms, gas meter room, electricity room, telecommunication and broadcasting equipment rooms, sub-main switch rooms, vertical greening, trellis, hose reels, cable duct, air duct, reinforced concrete cover, refuse storage and material recovery rooms, non-structural prefabricated external walls and such of the passages, common corridors, lift lobbies, fireman's lift lobbies, entrances, landings, halls, entrance lobbies, air conditioning platforms (if any), structural walls, stairways, potable /flushing water pump rooms, F.S. pump rooms, and such of the lifts, lift shafts, firemen's lifts, water tanks, aerials, meters, lighting, drains, channels, sewers, salt and fresh water intakes and mains, wires, cables, air conditioning and ventilation system and other facilities whether ducted or otherwise through which fresh or salt water, sewage, gas, electricity and other services are supplied to the Residential Accommodation, pumps, tanks, sanitary fittings, electrical installations, fittings, equipment and apparatus, fire prevention and fighting equipment and apparatus, security systems and appa ratus, ventilation system and such other areas and any other systems, devices or facilities which are at or provided or installed in the Development intended for the common use and benefit of the Owners and residents or tenants of the Residential Accommodation and their bona fide guests, visitors or invitees and such other areas within the Lot and such other systems, devices and facilities within the Development intended for common use and benefit of the Residential Accommodation in accordance with the DMC which are (insofar as they are capable of being shown on plans and insofar as Phase 1 is concerned) for the purposes of identification only shown coloured Green, Violet and Green Cross Hatched Orange respectively on the plans certified by Authorized Person and annexed to the DMC;

- (b) parts of the Landscaped Works and Areas (other than those forming part of the Development Common Areas and Facilities);
- (c) the external walls and architectural features (if any) of the Residential Accommodation; and
- (d) such other areas, apparatus, devices, systems and facilities of and in the Lot and the Development within the Residential Accommodation designated as Residential Common Areas and Facilities in accordance with the DMC and the Sub-Deed of Mutual Covenant (if any);

but excluding:-

- (i) the Development Common Areas and Facilities and the Car Park Common Areas and Facilities; and
- (ii) such areas within the Development in respect of which the exclusive right and privilege to hold, use, occupy and enjoy the same belongs to any particular Owner and such facilities within the Development serving only any particular Owner.
- (iv) "Car Park Common Areas and Facilities" means and includes :-
 - (a) those parts of the Development including but not limited to the Common EV Facilities, driveways, passages, ramps, electrical meter rooms (carpark EV charging), fan rooms and such other areas and facilities which are intended for the common use and benefit of all the Accessible Parking Spaces, Visitors' Parking Spaces, Car Parking Spaces and Motor Cycle Parking Spaces (insofar as they are capable of being shown on plans and insofar as Phase 1 is concerned) for the purposes of identification only shown coloured Yellow on the plans certified by the Authorized Person and annexed to the DMC; and
 - (b) such other area, apparatus, devices, systems and facilities of and in the Lot and the Development designated as Car Park Common Areas and Facilities in accordance with the DMC and the Sub-Deed of Mutual Covenant (if any);

but excluding :-

- (i) the Development Common Areas and Facilities and the Residential Common Areas and Facilities; and
- (ii) such areas within the Development the exclusive right and privilege to hold, use, occupy and enjoy which belongs to any particular Owner and such facilities within the Development serving only any particular Owner.
- (v) "Sub-Deed of Mutual Covenant" means a Sub-Deed of Mutual Covenant to be entered into between the First Owner and another co-owner or owners of the Development setting forth the rights and obligations of any component part of the Development.
- (vi) The Owners shall not convert any part of the Common Areas and Facilities to his own use or his own benefit unless approved by the Owner's Committee.

- (vii) The Owners shall not obstruct the Common Areas and Facilities nor do anything in the Common Areas and Facilities as may be or become a nuisance to any other Owners or occupiers of the Development.
- (viii) The Common Areas and Facilities shall be under the exclusive control of the Manager, who is appointed to act as agent for and on behalf of all Owners duly authorized in accordance with the provisions of the DMC and the relevant Sub-Deed of Mutual Covenant (if any) in respect of any matter concerning that Common Areas and Facilities.

B. Number of undivided shares assigned to each residential property in the Phase

Crown Tower

Undivided Share for each flat	Garden Suite A (6/F) Flat A (7/F-12/F, 15/F-23/F & 25/F) Villa A (26/F) Penthouse A (27/F)	Garden Suite B (6/F) Flat B (7/F-12/F, 15/F-23/F & 25/F) Villa B (26/F) Penthouse B (27/F)	С
6/F	2822	2807	-
7/F-12/F, 15/F-23/F & 25/F	2689	1658	2680
26/F	2770	2974	-
27/F	2938	3063	-

Queen Tower 1

Flat Undivided Share for each flat Floor	Garden Suite A (6/F) Flat A (7/F-12/F, 15/F-23/F & 25/F) Villa A (26/F) Penthouse A (27/F)	Garden Suite B (6/F) Flat B (7/F-12/F, 15/F-23/F & 25/F) Villa B (26/F) Penthouse B (27/F)	С
6/F	2400	2277	-
7/F-12/F, 15/F-23/F & 25/F	2254	1659	2169
26/F	2549	2244	-
27/F	2634	2327	-

Queen Tower 2

Undivided Share for each flat	Flat A (6/F-12/F, 15/F-23/F & 25/F) Queen Mansion (26/F) Penthouse A (27/F)	Flat B (6/F-12/F, 15/F-23/F & 25/F) Villa B (26/F) Penthouse B (27/F)	С	D	E
6/F	1971	1846	1707	1614	-
7/F-12/F, 15/F-23/F & 25/F	1962	1724	1848	1709	1616
26/F	3989	3073	-	-	-
27/F	4202	3240	-	-	-

Notes:

There are no 13/F, 14/F and 24/F in Crown Tower, Queen Tower 1 and Queen Tower 2.

C. Term of years for which the Manager of the Development is appointed

The Manager has been appointed under the DMC as the Manager of the Development for an initial term of not exceeding two years commencing from the date of the DMC and to be continued thereafter, subject to the provisions for termination contained in the DMC.

- D. Basis on which the Management Expenses are shared among the owners of residential properties in the Development
- (a) The Manager shall prepare the annual budget for the ensuing year in consultation with the Owners' Committee (if already formed). The annual budget shall be in two parts. The first part shall cover all expenditure which in the opinion of the Manager is to be expended for the benefit of all Owners or required for the proper management of the Green Area and the Green Area Structures (until possession of which is re-delivered to the Government), the Development and the Development Common Areas and Facilities. The second part shall cover expenditure which in the opinion of the Manager is specifically referable to different specific parts of the Development and shall be divided into two sections which cover respectively the following:
 - (i) all expenditure which in the opinion of the Manager is specifically referable to the Residential Common Areas and Facilities providing service to Owners of Residential Units; and
 - (ii) all expenditure which in the opinion of the Manager is specifically referable to the Car Park Common Areas and Facilities.
- (b) Each Owner shall pay for every Undivided Share allocated to any Unit of which he is the Owner a fraction of the total amount assessed under the first part of the annual adopted budget in which the numerator shall be one and the denominator is equal to the total number of Undivided Shares of all the Units in the Development.
- (c) (i) Each Owner of the Residential Units in addition to the amount payable under sub-paragraph (b) above shall in respect of each Undivided Share allocated to a Residential Unit of the Residential Accommodation of which he is the Owner pay a fraction of the aggregate of (i) the total amount assessed under section (i) of the second part of the annual adopted budget and (ii) a percentage (calculated in accordance with the formula set out in sub-paragraph (c)(ii) below) of the total amount assessed under section (ii) of the second part of the annual adopted budget. The numerator of the said fraction shall be one and the denominator shall be the total number of Undivided Shares allocated to all the Residential Units.
 - (ii) Percentage in Number of Accessible Parking Spaces and Visitors' Parking Spaces
 sub-paragraph (c)(i) = Number of Accessible Parking Spaces and Visitors' Parking Spaces +
 Number of Car Parking Spaces +
 (Number of Motor Cycle Parking Spaces x 1/5)
- (d) Where any expenditure for the management and maintenance of the Development and the Lot shall in the reasonable opinion of the Manager be specifically referable to or is being expended for a particular Unit or group of Units and no Owner of any other Unit shall receive any material benefit therefrom, the full amount shall be excluded from the annual budget and shall be paid by the Owner(s) of that particular Unit or group of Units on demand.

(e) The liability of the Owner of a Unit to contribute to the amount under the annual budget of management expenses prepared by the Manager shall only accrue with effect (i) from the date of the DMC if his Unit is situated in Phase 1; and (ii) from the date of the relevant Sub-Deed of Mutual Covenant of any Phase 2 if his Unit is situated in such Phase 2.

E. Basis on which the Management Fee Deposit is fixed

The amount of Management Fee Deposit is 3 months' management fee.

F. Area (if any) in the Development retained by the owner for its own use

There is no area in the Development which is retained by the owner (Mainco Limited) for that owner's use as referred to in section 14(2)(f), Part 1, Schedule 1 of Residential Properties (First-hand Sales) Ordinance.

Notes:

- 1. Unless otherwise defined in the sales brochure, capitalized terms used in the above shall have the same meaning of such terms in the DMC.
- For full details, please refer to the DMC which is free for inspection during opening hours at the sales office. Full script of the DMC is available for inspection upon request and copies of the DMC can be obtained upon paying necessary photocopying charges.

已簽立的發展項目公契及管理協議(「公契」)有下述條文:-

A. 發展項目的公用部分

- (i) 「公用地方及設施」包括發展項目公用地方及設施、住宅公用地方及設施、停車場公用地方及設施及在任何副公契(定義見下文)中指定為公用地方及設施的發展項目的所有該等部分及設施。
- (ii) 「發展項目公用地方及設施」指並包括:-
 - (a) 擬供發展項目共同使用與享用的發展項目的部分,包括但不限於通道、入口、人行道、樓梯、梯台、平台、邊界圍牆、大堂、園景區、行車道、行車路及行人徑、斜道、花槽、垂直綠化、垃圾及物料回收房、垃圾收集車輛停車位、主電掣房、副電掣房、緊急發電機房、管理員辦公室、業主委員會辦事處(如有)、消防控制房、水錶櫃、升降機大堂、升降機、消防喉轆、電力房、管道槽、燃料箱房、街道消防栓泵房、灑水泵房、消防水泵房、食水/沖廁水泵房、食水/沖廁水泵房、流水控制房和緊急車輛通道及排水渠、渠道、總喉、污水渠、食水及鹹水儲水缸、食水及鹹水進水口及總喉、雨水儲水缸及排水接口、為接收電視及電台廣播、電視及廣播分配網絡而設的公用電視及電台廣播系統、有線電視系統(如有)、電線、電纜及目前或任何時候在該地段之內、之下、之上或經過該地段供應食水或鹹水、污水、煤氣、電話、電力及其他服務給發展項目的其他設施(不論是否有套上管道)、樹木、灌木及其他植物及草木、燈柱及其他照明設施、防火及滅火設備與器具、保安系統與器具、通風系統及在發展項目內裝設或提供擬供發展項目共同使用與享用的任何其他機械系統、裝置或設施,在附錄於公契的圖則(經認可人士核實)以橙色顯示(如可以在圖則上顯示及識別以及就第1期發展項目而言),僅供識別;
 - (b) T278(即根據批地文件必須保存的樹(為黏木),並且在附錄於公契的圖則(經認可人士核實) 以橙色顯示並標記為「T278」,僅供識別)及T18(即根據批地文件必須保存的樹(為牙香樹),並且在附錄於公契的圖則(經認可人士核實)以橙色顯示並標記為「T18」,僅供識別);
 - (c) 斜坡及擋土構築物;
 - (d) 粉紅色間藍斜線範圍及粉紅色間藍斜線間黑斜線範圍(為避免生疑,不包括住宅公用地方及設施中,在附錄於公契及經認可人士核實的圖則內以綠色間橙十字斜線範圍,僅供識別);
 - (e) 部分園景美化工程及區域(構成住宅公用地方及設施的部分除外);
 - (f) 電力變壓房、電纜裝置及所有相關設施;
 - (g) 根據公契及副公契(如有)劃定為發展項目公用地方及設施並位於該地段及發展項目內的其他 範圍、設備、裝置、系統及設施;
 - (h) 上述(a) 至(f) 分段未特別提及,該地段及發展項目的其他部分:
 - (i) 《建築物管理條例》(第344章)第2條列明的「**公用部分**」定義(a)分段涵蓋的發展項目的 任何部分;及/或
 - (ii) 《建築物管理條例》(第344章)第一附表指定並納入《建築物管理條例》(第344章)第2條 列明的「**公用部分**」定義(b)分段的任何部分。

但不包括:-

- (i) 住宅公用地方及設施及停車場公用地方及設施;及
- (ii) 發展項目內任何個別業主有獨家權利及特權持有、使用、佔用及享用的範圍和發展項目內僅服務 任何個別業主的設施。

- (iii) 「住宅公用地方及設施」指並包括:-
 - (a) 發展項目的住宅樓宇中供住宅樓宇的業主、佔用人及租客和他們真正的客人、訪客或受邀者共同使用與享用的部分,包括但不限於住宅康樂設施、上落貨車車位、訪客停車位、暢通易達車位、平台(構成單位一部份的平台除外)、天台(構成單位一部份的天台除外)、上層天台、升降機機房、通風機房、水錶櫃、管道槽、電錶房、煤氣錶房、電力房、電視及廣播設備房、副電掣房、垂直綠化、棚架、消防喉轆、電纜槽、氣槽、鋼筋混凝土封蓋、垃圾及物料回收房、和工大廳、預製外牆,及通道、公用走廊、升降機大堂、消防升降機大堂、入口、梯台、大廳、入口大廳、入口大廳、入戶氣機平台(如有)、結構牆、樓梯、食水/沖廁水泵房、消防泵房,以及升降機、升降機、消防升降機、水缸、天線、儀表、照明、排水渠、渠道、污水渠、鹹水及食水進水口及總條、電線、電纜、冷氣機及通風系統和輸送食水或鹹水、污水、煤氣、電力及其他服務予住宅樓宇、地設施(不論是否有套上管道)、泵、水缸、衛生裝置、電力裝置、固定物、設備及設施、消防及滅火設備及設施、保安系統及設施、通風系統及在發展項目內或提供或安裝擬供住宅樓宇、的業主及住客或租客和他們真正的客人、訪客或受邀者共同使用與享用的其他系統、裝置及設施,在附錄於公契的圖則(經認可人士核實)分別以綠色、紫色及綠色間橙十字斜線顯示(如可以在圖則上顯示及就第1期發展項目而言),僅供識別;
 - (b) 部分園景美化工程及區域(構成發展項目公用地方及設施的部分除外);
 - (c) 住宅樓宇的外牆及建築裝飾(如有);及
 - (d) 根據公契及副公契(如有)在住宅樓宇中劃定為住宅公用地方及設施並位於該地段及發展項目內的其他範圍、設備、裝置、系統及設施;

但不包括:-

- (i) 發展項目公用地方及設施及停車場公用地方及設施;及
- (ii) 發展項目內任何個別業主有獨家權利及特權持有、使用、佔用及享用的範圍和發展項目內僅服務 任何個別業主的設施。
- (iv) 「停車場公用地方及設施」指並包括:-
 - (a) 發展項目的部分,包括但不限於公用電動車設施、行車道、通道、斜道、電錶房(停車場充電)、 通風機房及所有暢通易達車位、訪客停車位、停車位及電單車停車位中擬用於共同使用與享用 的其他區域及設施,在附錄於公契的圖則(經認可人士核實)以黃色顯示(如可以在圖則上顯示及 就第1期發展項目而言),僅供識別;及
 - (b) 根據公契及副公契(如有)劃定作為停車場公用地方及設施的在該地段及發展項目內的其他區域、 設備、裝置、系統及設施;

但不包括:-

- (i) 發展項目公用地方及設施及住宅公用地方及設施;及
- (ii) 發展項目內任何個別業主有獨家權利及特權持有、使用、佔用及享用的範圍和發展項目內僅服務 任何個別業主的設施。
- (v) 「副公契」指於於簽立公契後第一業主與發展項目的其他共同擁有人或業主之間訂立的公契副公契 列明業主就發展項目任何部份的權益和責任。
- (vi) 除非獲業主委員會批准,業主不得將任何公用地方及設施之部分改為作自己使用或享用。
- (vii) 業主不得阻礙公用地方及設施,亦不得在公用地方及設施作出任何對發展項目的任何其他業主或 佔用人造成滋擾的行為。
- (viii) 公用地方及設施須由管理人專門控制。管理人獲正式委任代表全體業主按公契及相關副公契(如有)處理公用地方及設施的任何事宜。

B. 分配予期數中每個住宅物業的不分割份數的數目

Crown Tower

單位 毎單位 不分割份數 樓層	Garden Suite A (6樓) A (7樓-12樓, 15樓-23樓 及 25樓) Villa A (26樓) Penthouse A (27樓)	Garden Suite B (6樓) B (7樓-12樓, 15樓-23樓 及 25樓) Villa B (26樓) Penthouse B (27樓)	С
6樓	2822	2807	-
7樓至12樓、15樓至23樓及25樓	2689	1658	2680
26樓	2770	2974	-
27樓	2938	3063	-

Queen Tower 1

單位 每單位 不分割份數 樓曆	Garden Suite A (6樓) A (7樓-12樓, 15樓-23樓 及 25樓) Villa A (26樓) Penthouse A (27樓)	Garden Suite B (6樓) B (7樓-12樓, 15樓-23樓 及 25樓) Villa B (26樓) Penthouse B (27樓)	C
6樓	2400	2277	-
7樓至12樓、15樓至23樓及25樓	2254	1659	2169
26樓	2549	2244	-
27樓	2634	2327	-

Queen Tower 2

單位 毎單位 不分割份數 樓層	A (6樓-12樓, 15樓-23樓 及 25樓) Queen Mansion (26樓) Penthouse A (27樓)		С	D	E
6樓	1971	1846	1707	1614	-
7樓至12樓、15樓至23樓及25樓	1962	1724	1848	1709	1616
26樓	3989	3073	-	-	-
27樓	4202	3240	-	-	-

備註:

Crown Tower、Queen Tower 1 及Queen Tower 2 不設13樓、14樓及24樓。

C. 有關發展項目的管理人的委任年期

管理人已根據公契被委任為發展項目的管理人,首屆任期為公契日期起計不多於兩年,並在其後續任,但受 公契中的終止條文規限。

D. 管理開支按甚麼基準在發展項目中的住宅物業的擁有人之間分擔

- (a) 管理人須在諮詢業主委員會(如已經成立)後編製來年的年度預算。年度預算分開兩個部分。 第一部分須涵蓋管理人認為為了全體業主的利益或妥善管理綠色區域及綠色區域構築物(直至 其管有權重新歸還政府)、發展項目和發展項目公用地方及設施需要支出的一切開支。第二部分 須涵蓋管理人認為特別涉及發展項目各個部分的開支並劃分為兩個欄目,分別涵蓋以下開支:
 - (i) 管理人認為特別涉及住宅公用地方及設施,而提供服務予住宅單位業主的開支;及
 - (ii) 管理人認為特別涉及停車場公用地方及設施的開支。
- (b) 每位業主須就其作為業主擁有任何單位的每份不分割份數支付已採納年度預算第一部分評估的總款項的其中一部分,該部分的分子為1,分母則為發展項目所有單位的不分割份數總數。
- (c) (i) 每位住宅單位業主除了支付按上述(b)分段應付的款項外,還須就他作為業主擁有的住宅樓宇的住宅單位獲分配的每份不分割份數支付(i)根據年度預算第二部分欄目(i)所評估的總額的某個百分比(根據以下(c)(ii)分段所列的公式計算)。該部分的分子為1,分母則為所有住宅單位的不分割份數總數。
 - (ii) (c)(i)分段所述的百分比 = 暢通易達停車位及訪客停車位的數量 暢通易達停車位及訪客停車位的數量 + 停車位的數量 + (電單車停車位的數量x 1/5)
- (d) 如果管理人合理地認為發展項目及該地段的任何管理與保養開支特別涉及個別單位或若干單位, 而任何其他單位業主沒有從中取得任何重大利益,則該等全部款項須從年度預算中剔除並由該 個別單位或若干單位的業主在應要求時支付。
- (e) 每位業主必須由(i)如其單位位於第1期,從公契之日期起,及(ii)如其單位位於第2期,從第2期的有關副公契之日期起,負責繳付管理人編製的年度管理費預算。

E. 計算管理費按金的基準

管理費按金的金額相等於3個月管理費。

F. 擁有人在發展項目中保留作自用的範圍 (如有的話)

擁有人(MaincoLimited)在發展項目中並無《一手住宅物業銷售條例》附表1第1部第14(2)(f)條所述之保留作自用的範圍。

- 公契中界定的文字及詞語除非在售樓説明書中重新定義或明確説明,否則在本摘要內使用時具有相同的含義。
- 2. 完整的公契現存於售樓處,於開放時間可供免費查閱,並可在支付所需影印費後取得公契之複印本。

批地文件的摘要

- The Phase is constructed on Sha Tin Town Lot No.609 ("the Lot") which is held under New Grant No.22370 dated 5th September 2016 as varied or modified by an extension letter dated 31st August 2020 ("the Land Grant").
- 2. The Lot is granted for a term of 50 years commencing from 5th September 2016.
- 3. User restrictions applicable to that land:
 - (a) The Lot shall not be used for any purpose other than for private residential purposes.
 - (b) No grave or columbarium shall be erected or made on the Lot, nor shall any human remains or animal remains whether in earthenware jars, cinerary urns or otherwise be interred therein or deposited thereon.
- 4. Facilities that are required to be constructed and provided for the Government, or for public use:
 - (a) Such portions of future public roads shown coloured green on the plan annexed to the Land Grant which are required to be laid and formed by the Grantee ("the Green Area"); and such bridges, tunnels, over-passes, under-passes, culverts, viaducts, flyovers, pavements, roads or such other structures as the Director of Lands ("the Director") may in his sole discretion require to be provided and constructed by the Grantee (collectively "the Structures") so that building, vehicular and pedestrian traffic may be carried on the Green Area.
 - (b) Surfacing, kerbing and channeling the Green Area and provision of the same with such gullies, sewers, drains, fire hydrants with pipes connected to water mains, street lights, traffic signs, street furniture and road markings as the Director may require.
 - (c) Carrying out and completing to the satisfaction of the Director such geotechnical investigations and such slope treatment, landslide preventive, mitigation and remedial works on the area shown coloured green hatched black on the plan annexed to the Land Grant ("the Green Hatched Black Area") as the Director in his absolute discretion may require. In the event that any landslip, subsidence or falling away occurs within the Green Hatched Black Area at any time during the term of the Land Grant, the Grantee shall at his own expense reinstate and make good the same to the satisfaction of the Director together with any adjacent or adjoining areas which have also been affected.
- 5. The Grantee's obligation to lay, form or landscape any areas, or to construct or maintain any structures or facilities, within or outside that land:
 - (a) Special condition No.(6) stipulates that the Grantee shall develop the Lot by the erection thereon of a building or buildings complying in all respects with the Land Grant and all ordinances, bye-laws and regulations relating to building, sanitation and planning, such building or buildings to be completed and made fit for occupation on or before 31st December 2022.
 - (b) General Condition No. 7(a) of the Land Grant stipulates that the Grantee shall throughout the tenancy having built or rebuilt (which word refers to redevelopment as contemplated in General Condition No. 7(b) of the Land Grant) in accordance with the Land Grant:-
 - (i) maintain all buildings in accordance with the approved design and disposition and any approved building plans without variation or modification thereto; and
 - (ii) maintain all buildings erected or which may hereafter be erected in accordance with the Land Grant or any subsequent contractual variation of them, in good and substantial repair and condition and in such repair and condition deliver up the same at the expiration or sooner determination of the tenancy.

- (c) Special Condition No. (2)(a) of the Land Grant stipulates that:-
 - (i) The Grantee shall:-
 - (1) on or before the 31st day of December 2022 or such other date as may be approved by the Director, at his own expense, in such manner with such materials and to such standards, levels, alignment and design as the Director shall approve and in all respects to the satisfaction of the Director:-
 - (I) lay and form the Green Area; and
 - (II) provide and construct the Structures
 - so that building, vehicular and pedestrian traffic may be carried on the Green Area;
 - (2) on or before the 31st day of December 2022 or such other date as may be approved by the Director, at his own expense and to the satisfaction of the Director, surface, kerb and channel the Green Area and provide the same with such gullies, sewers, drains, fire hydrants with pipes connected to water mains, street lights, traffic signs, street furniture and road markings as the Director may require; and
 - (3) maintain at his own expense the Green Area together with the Structures and all structures, surfaces, gullies, sewers, drains, fire hydrants, services, street lights, traffic signs, street furniture, road markings and plant constructed, installed and provided thereon or therein to the satisfaction of the Director until such time as possession of the Green Area has been delivered in accordance with Special Condition No. (3) of the Land Grant.
 - (ii) In the event of the non-fulfilment of the Grantee's obligations under Special Condition No. (2)(a) of the Land Grant by the date specified therein or such other date as may be approved by the Director, the Government may carry out the necessary works at the cost of the Grantee who shall pay to the Government on demand a sum equal to the cost thereof, such sum to be determined by the Director whose determination shall be final and shall be binding upon the Grantee.
- (d) Special Condition No. (10) of the Land Grant stipulates that:-
 - (i) (1) The Grantee shall on or before the 30th day of June 2022 or such other date as may be approved by the Director, at his own expense, in such manner, with such materials and to such standards, levels, alignment and design as the Director shall approve and in all respects to the satisfaction of the Director, surface, kerb and channel the portion of access road shown coloured pink hatched blue ("the Pink Hatched Blue Area") and shown coloured pink hatched blue hatched black ("the Pink Hatched Blue Hatched Black Area") respectively on the plan annexed to the Land Grant and provide the same with such gullies, sewers, drains, fire hydrants with pipes connected to water mains, services, street lights, traffic signs, street furniture, road markings and plant as the Director may require so that vehicular and pedestrian traffic may be carried on the Pink Hatched Blue Area and the Pink Hatched Blue Hatched Black Area.
 - (2) In the event of the non-fulfilment of the Grantee's obligations under Special Condition No. (10)(a)(i) of the Land Grant by the date specified therein or such other date as may be approved by the Director, the Government may carry out the necessary works at the cost of the Grantee who shall pay to the Government on demand a sum equal to the cost thereof, such sum to be determined by the Director whose determination shall be final and shall be binding upon the Grantee.
 - (ii) Except with the prior written consent of the Director, no building or structure or support for any building or structure (other than the access road referred to in Special Condition No. (10)(a) of the Land Grant) shall be erected or constructed or placed on, over, above, under, below or within the Pink Hatched Blue Area and the Pink Hatched Blue Hatched Black Area.
 - (iii) The Grantee shall at all times during the term of the Land Grant at his own expense maintain and manage the Pink Hatched Blue Area and the Pink Hatched Blue Hatched Black Area and all structures, surfaces, gullies, sewers, drains, fire hydrants, services, street lights, traffic signs, street furniture, road markings and plant constructed, installed and provided thereon or therein in good and substantial repair and condition in all respects to the satisfaction of the Director.

SUMMARY OF LAND GRANT 批地文件的摘要

- (e) Special Condition No. (12) of the Land Grant stipulates that:-
 - (i) The Grantee may erect, construct and provide within the Lot such recreational facilities and facilities ancillary thereto ("the Facilities") as may be approved in writing by the Director. The type, size, design, height and disposition of the Facilities shall also be subject to the prior written approval of the Director.
 - (ii) In the event that any part of the Facilities is exempted from the gross floor area calculation pursuant to Special Condition No. (12)(b) of the Land Grant ("the Exempted Facilities"):
 - (1) the Exempted Facilities shall be designated as and form part of the common areas ("the Common Areas") for the common use and benefit of the owners of the Lot;
 - (2) the Grantee shall at his own expense maintain the Exempted Facilities in good and substantial repair and condition and shall operate the Exempted Facilities to the satisfaction of the Director; and
 - (3) the Exempted Facilities shall only be used by the residents of the residential block or blocks erected or to be erected on the Lot and their bona fide visitors and by no other person or persons.
- (f) Special Condition No.(13) of the Land Grant stipulates that:-
 - (i) No tree growing on the Lot or adjacent thereto shall be removed or interfered with without the prior written consent of the Director who may, in granting consent, impose such conditions as to transplanting, compensatory landscaping or replanting as he may deem appropriate.
 - (ii) Without prejudice to the provisions of Special Condition No. (13)(a) of the Land Grant, the Grantee shall preserve and shall not fell, remove or interfere with the trees shown and marked on the plan annexed to the Land Grant as "T278" (ixonanthes reticulate) and "T18" (aquilaria sinensis) and shall at his own expense and in all respects to the satisfaction of the Director keep and maintain the said ixonanthes reticulate and aquilaria sinensis in a healthy condition throughout the term of the Land Grant.
 - (iii) Save with the prior written consent of the Director, no building or structure or support for any building or structure may be erected or constructed on, over, above, under, below or within the areas shown coloured pink stippled green on the plan annexed to the Land Grant.
- (g) Special Condition No. (14) of the Land Grant stipulates that:-
 - (i) The Grantee shall at his own expense submit to the Director for his approval a landscape plan indicating the location, disposition and layout of the landscaping works to be provided within the Lot in compliance with the requirements stipulated in Special Condition No. (14)(b) of the Land Grant.
 - (ii) The Grantee shall at his own expense landscape the Lot in accordance with the approved landscape plan in all respects to the satisfaction of the Director, and no amendment, variation, alteration, modification or substitution of the approved landscape plan shall be made without the prior written consent of the Director.
 - (iii) The Grantee shall thereafter at his own expense maintain and keep the landscaped works in a safe, clean, neat, tidy and healthy condition all to the satisfaction of the Director.
- (h) Special Condition No. (23) of the Land Grant stipulates that:-
 - (i) (1) Spaces shall be provided within the Lot to the satisfaction of the Director for the parking of motor vehicles licensed under the Road Traffic Ordinance, any regulations made thereunder and any amending legislation, and belonging to the residents of the building or buildings erected or to be erected on the Lot and their bona fide guests, visitors or invitees ("the Residential Parking Spaces") according to a prescribed rate.
 - (2) Additional spaces for the parking of motor vehicles licensed under the Road Traffic Ordinance, any regulations made thereunder and any amending legislation, and belonging to the bona fide guests, visitors or invitees of the residents of the building or buildings erected or to be erected on the Lot shall be provided within the Lot to the satisfaction of the Director at a prescribed rate or at such other rates as may be approved by the Director.

- (3) The spaces provided under Special Condition Nos. (23)(a)(i)(l) and (23)(a)(iii) of the Land Grant (as may be respectively varied under Special Condition No. (26) of the Land Grant) and Special Condition No. (23)(a)(i)(ll) of the Land Grant shall not be used for any purpose other than those respectively stipulated therein and, in particular, the said spaces shall not be used for the storage, display or exhibiting of motor vehicles for sale or otherwise or for the provision of car cleaning and beauty services.
- (ii) (1) Out of the spaces provided under Special Condition Nos. (23)(a)(i)(l) and (23)(a)(iii) of the Land Grant (as may be respectively varied under Special Condition No. (26) of the Land Grant) and Special Condition No. 23(a)(i)(II) of the Land Grant, the Grantee shall reserve and designate such number of spaces for the parking of motor vehicles by disabled persons as defined in the Road Traffic Ordinance, any regulations made thereunder and any amending legislation ("the Parking Spaces for the Disabled Persons") as the Building Authority may require and approve.
 - (2) The Parking Spaces for the Disabled Persons shall not be used for any purpose other than for the parking of motor vehicles by disabled persons as defined in the Road Traffic Ordinance, any regulations made thereunder and any amending legislation, and belonging to the residents of the building or buildings erected or to be erected on the Lot and their bona fide guests, visitors or invitees and in particular the said spaces shall not be used for the storage, display or exhibiting of motor vehicles for sale or otherwise or for the provision of car cleaning and beauty services.
- (iii) (1) Spaces shall be provided within the Lot to the satisfaction of the Director for the parking of motor cycles licensed under the Road Traffic Ordinance, any regulations made thereunder and any amending legislation, and belonging to the residents of the building or buildings erected or to be erected on the Lot and their bona fide guests, visitors or invitees ("the Motor Cycle Parking Spaces") at a prescribed rate.
 - (2) The Motor Cycle Parking Spaces (as may be varied under Special Condition No. (26) of the Land Grant) shall not be used for any purpose other than for the purpose set out in Special Condition No. (23)(c)(i) of the Land Grant and in particular the said spaces shall not be used for the storage, display or exhibiting of motor vehicles for sale or otherwise or for the provision of car cleaning and beauty services.
- (i) Special Condition No. (24) of the Land Grant stipulates that spaces shall be provided within the Lot to the satisfaction of the Director for the loading and unloading of goods vehicles according to a prescribed rate or such other rates as may be approved by the Director and such spaces shall not be used for any purpose other than for the loading and unloading of goods vehicles in connection with the building or buildings erected or to be erected on the Lot.
- (j) Special Condition No. (25) of the Land Grant stipulates that spaces shall be provided within the Lot to the satisfaction of the Director for the parking of bicycles belonging to the residents of the building or buildings erected or to be erected on the Lot and their bona fide guests, visitors or invitees at a prescribed rate or such other rates as may be approved by the Director.
- (k) Special Condition No. (30) of the Land Grant stipulates that a plan approved by the Director indicating the layout of all the parking, loading and unloading spaces to be provided within the Lot in accordance with the Land Grant or a copy of such plan certified by an authorized person (as defined in the Buildings Ordinance, any regulations made thereunder and any amending legislation) shall be deposited with the Director. The parking, loading and unloading spaces indicated on the said approved plan shall not be used for any purpose other than for the purposes set out respectively in Special Condition Nos. (23), (24) and (25) of the Land Grant. The Grantee shall maintain the parking, loading and unloading spaces and other areas, including but not restricted to the lifts, landings and manoeuvring and circulation areas, in accordance with the said approved plan and shall not alter the layout except with the prior written consent of the Director. Except for the parking spaces indicated on the said approved plan, no part of the Lot or any building or structure thereon shall be used for parking purposes.

AQ002

批地文件的摘要

- (I) Special Condition No. (33)(a) of the Land Grant stipulates that where there is or has been any cutting away, removal or setting back of any land, or any building-up or filling-in or any slope treatment works of any kind whatsoever, the Grantee shall at his own expense carry out and construct such slope treatment works, retaining walls or other support, protection, drainage or ancillary or other works as shall or may then or at any time thereafter be necessary to protect and support such land within the Lot and also any adjacent or adjoining Government or leased land and to obviate and prevent any falling away, landslip or subsidence occurring thereafter. The Grantee shall at all times during the term of the Land Grant maintain at his own expense the said land, slope treatment works, retaining walls or other support, protection, drainage or ancillary or other works in good and substantial repair and condition to the satisfaction of the Director. Special Condition No. (33)(c) of the Land Grant stipulates that in the event that as a result of works done by the Grantee or owing to any other reasons, any falling away, landslip or subsidence occurs at any time, the Grantee shall at his own expense reinstate and make good the same to the satisfaction of the Director and shall indemnify the Government, its agents and contractors from and against all costs, charges, damages, demands and claims whatsoever which shall or may be made, suffered or incurred through or by reason of such falling away, landslip or subsidence. Special Condition No. (33)(d) of the Land Grant stipulates that the Director shall be entitled by notice in writing to call upon the Grantee to carry out, construct and maintain the said land, slope treatment works, retaining walls, or other support, protection, and drainage or ancillary or other works or to reinstate and make good any falling away, landslip or subsidence, and if the Grantee shall neglect or fail to comply with the notice to the satisfaction of the Director within the period specified, the Director may forthwith execute and carry out any necessary works and the Grantee shall on demand repay to the Government the cost thereof, together with any administrative or professional fees and charges.
- (m) Special Condition No. (35) of the Land Grant stipulates that where prestressed ground anchors have been installed, upon development or redevelopment of the Lot or any part thereof, the Grantee shall at his own expense carry out regular maintenance and regular monitoring of the prestressed ground anchors throughout their service life to the satisfaction of the Director and shall supply to the Director such reports and information on all such monitoring works as the Director may from time to time at his absolute discretion require. If the Grantee shall neglect or fail to carry out the required monitoring works, the Director may forthwith execute and carry out the monitoring works and the Grantee shall on demand repay to the Government the cost thereof.
- (n) Special Condition No. (36) of the Land Grant stipulates that:-
 - (i) In the event of earth, spoil, debris, construction waste or building materials ("the waste") from the Lot, or from other areas affected by any development of the Lot being eroded, washed down or dumped onto public lanes or roads or into or onto road-culverts, foreshore or seabed, sewers, storm-water drains or nullahs or other Government properties ("the Government properties"), the Grantee shall at his own expense remove the waste from and make good any damage done to the Government properties. The Grantee shall indemnify the Government against all actions, claims and demands arising out of any damage or nuisance to private property caused by such erosion, washing down or dumping.
 - (ii) Notwithstanding Special Condition No. (36)(a) of the Land Grant, the Director may (but is not obliged to), at the request of the Grantee, remove the waste from and make good any damage done to the Government properties and the Grantee shall pay to the Government on demand the cost thereof.

- (o) Special Condition No. (37)(a) of the Land Grant stipulates that the Grantee shall at his own expense carry out and complete to the satisfaction of the Director such geotechnical investigations and such slope treatment, landslide preventive, mitigation and remedial works on the area shown coloured green hatched black on the plan annexed to the Land Grant ("the Green Hatched Black Area") as the Director in his absolute discretion may require and shall, at all times during the term of the Land Grant, at his own expense, maintain in good and substantial repair and condition to the satisfaction of the Director the Green Hatched Black Area including all land, slope treatment works, earth-retaining structures, drainage and any other works therein and thereon. In the event that any landslip, subsidence or falling away occurs within the Green Hatched Black Area at any time during the term of the Land Grant, the Grantee shall at his own expense reinstate and make good the same to the satisfaction of the Director together with any adjacent or adjoining areas which, in the opinion of the Director (whose opinion shall be final and binding on the Grantee), have also been affected. The Grantee shall at all times indemnify and keep indemnified the Government, its agents and contractors against all liabilities, losses, charges, demands, actions, claims, proceedings, costs, damages and expenses whatsoever incurred by reason of such landslip, subsidence or falling away. The Grantee shall ensure at all times that there shall be no illegal excavation or dumping on the Green Hatched Black Area and, subject to the prior written approval of the Director, the Grantee may erect fences or other barriers for the prevention of such illegal excavation or dumping. In addition to any other rights or remedies the Director may have in respect of any breach of the Land Grant, the Director may at any time by notice in writing call upon the Grantee to carry out such geotechnical investigations, slope treatment, landslip preventive, mitigation and remedial works and to maintain, reinstate and make good any land, structure or works affected by such landslip, subsidence or falling away, and if the Grantee shall neglect or fail to comply with such notice to the satisfaction of the Director within the period specified therein, the Director may, after the expiry of such period, execute and carry out the required works and the Grantee shall on demand repay to the Government the cost thereof. Notwithstanding Special Condition No. (37)(a) of the Land Grant, the obligations and rights of the Grantee in respect of the Green Hatched Black Area or any part thereof under Special Condition No. (37) of the Land Grant shall absolutely determine upon the Government giving to the Grantee notice to that effect, and no claim whatsoever shall be made against the Government or the Director or his authorized officers by the Grantee in respect of any loss, damage or disturbance suffered or any expense incurred as a result of such determination.
- (p) Special Condition No. (41) of the Land Grant stipulates that:-
 - (i) The Grantee shall within six calendar months from the date of the Land Grant or such other period as may be approved by the Director, at his own expense and in all respects to the satisfaction of the Director of Drainage Services submit or cause to be submitted to the Director of Drainage Services for his approval in writing a drainage impact assessment ("the DIA") containing, among others, such information and particulars as the Director of Drainage Services may require including but not limited to all adverse drainage impacts as may arise from the development of the Lot, and recommendations for mitigation measures, improvement works and other measures and works.
 - (ii) The Grantee shall at his own expense and within such time limit as may be stipulated by the Director of Drainage Services implement the recommendations in the DIA as approved by the Director of Drainage Services in all respects to the satisfaction of the Director of Drainage Services.
 - (iii) The technical aspects of the DIA shall be undertaken by a member of the Hong Kong Institution of Engineers with civil engineering as the specialist discipline or a chartered civil engineer.
 - (iv) No building works and site formation works (other than ground investigation) shall be commenced on the Lot or any part thereof until the DIA shall have been approved in writing by the Director of Drainage Services.

- (v) The Government and its officers shall be under no responsibility, obligation or liability whatsoever to the Grantee for any cost, damage or loss caused to or suffered by the Grantee whether arising out of or incidental to the fulfilment of the Grantee's obligations under Special Condition No. (41) of the Land Grant or otherwise and no claim whatsoever shall be made against the Government or its officers by the Grantee in respect of any such cost, damage or loss.
- (q) Special Condition No. (42) of the Land Grant stipulates that:-
 - (i) The Grantee shall within six calendar months from the date of the Land Grant or such other period as may be approved by the Director, at his own expense and in all respects to the satisfaction of the Director of Environmental Protection submit or cause to be submitted to the Director of Environmental Protection for his approval in writing a sewerage impact assessment ("the SIA") containing, among others, such information and particulars as the Director of Environmental Protection may require including but not limited to all adverse sewerage impact as may arise from the development of the Lot, and recommendations for mitigation measures, improvement works and other measures and works.
 - (ii) The Grantee shall at his own expense and within such time limit as may be stipulated by the Director of Environmental Protection implement the recommendations in the SIA as approved by the Director of Environmental Protection in all respects to the satisfaction of the Director of Environmental Protection.
 - (iii) The technical aspects of the SIA shall be undertaken by a member of the Hong Kong Institution of Engineers with civil engineering as the specialist discipline or a chartered civil engineer.
 - (iv) No building works (other than ground investigation and site formation works) shall be commenced on the Lot or any part thereof until the SIA shall have been approved in writing by the Director of Environmental Protection.
 - (v) The Government and its officers shall be under no responsibility, obligation or liability whatsoever to the Grantee for any cost, damage or loss caused to or suffered by the Grantee whether arising out of or incidental to the fulfilment of the Grantee's obligations under Special Condition No. (42) of the Land Grant or otherwise and no claim whatsoever shall be made against the Government or its officers by the Grantee in respect of any such cost, damage or loss.
- (r) Special Condition No. (43) of the Land Grant stipulates that:-
 - (i) The Grantee shall construct and maintain at his own expense and to the satisfaction of the Director such drains and channels, whether within the boundaries of the Lot or on Government land, as the Director may consider necessary to intercept and convey into the nearest stream-course, catchpit, channel or Government storm-water drain all storm-water or rain-water falling or flowing on to the Lot, and the Grantee shall be solely liable for and shall indemnify the Government and its officers from and against all actions, claims and demands arising out of any damage or nuisance caused by such storm-water or rain-water.
 - (ii) The works of connecting any drains and sewers from the Lot to the Government storm-water drains and sewers, when laid and commissioned, may be carried out by the Director who shall not be liable to the Grantee for any loss or damage thereby occasioned and the Grantee shall pay to the Government on demand the cost of such connection works. Alternatively, the said connection works may be carried out by the Grantee at his own expense to the satisfaction of the Director and in such case any section of the said connection works which is constructed within Government land shall be maintained by the Grantee at his own cost and upon demand be handed over by the Grantee to the Government for future maintenance thereof at the expense of the Government and the Grantee shall pay to the Government on demand the cost of the technical audit in respect of the said connection works. The Director may, upon failure of the Grantee to maintain any section of the said connection works which is constructed within Government land, carry out such maintenance works as he considers necessary and the Grantee shall pay to the Government on demand the cost of such works.

- (s) Special Condition No. (44) of the Land Grant stipulates that:-
 - (i) The Grantee shall within six calendar months from the date of the Land Grant or such other period as may be approved by the Director at his own expense and in all respects to the satisfaction of the Director submit or cause to be submitted to the Director for his written approval a noise impact assessment ("the NIA") on the development of the Lot containing, among others, such information and particulars as the Director may require including but not limited to all adverse noise impacts on the development of the Lot and proposals for appropriate noise mitigation measures ("Noise Mitigation Measures").
 - (ii) The Grantee shall at his own expense and within such time limit as shall be stipulated by the Director carry out and implement the Noise Mitigation Measures as proposed in the NIA and approved by the Director ("the Approved Noise Mitigation Measures") in all respects to the satisfaction of the Director.
 - (iii) No building works (other than ground investigation and site formation works) shall be commenced on the Lot or any part thereof until the NIA shall have been approved in writing by the Director.
 - (iv) The Government and its officers shall be under no responsibility, obligation or liability whatsoever to the Grantee for any cost, damage or loss caused to or suffered by the Grantee whether arising out of or incidental to the fulfilment of the Grantee's obligations under Special Condition No. (44) of the Land Grant or otherwise and no claim whatsoever shall be made against the Government or its officers by the Grantee in respect of any such cost, damage or loss.
- (t) Special Condition No. (45) of the Land Grant stipulates that in the event that the Approved Noise Mitigation Measures comprise the erection or construction of a noise barrier or noise barriers on the Lot with projection extending beyond the boundary of the Lot and over and above any portion of the adjoining Government land ("the Noise Barrier"), the following conditions shall apply:-
 - (i) The Grantee shall at his own expense design, erect and construct the Noise Barrier in accordance with the plans approved by the Building Authority and in all respects in compliance with the Buildings Ordinance, any regulations made thereunder and any amending legislation;
 - (ii) No foundation or support for the Noise Barrier may be erected on, upon or underneath any Government land adjoining the Lot;
 - (iii) No alteration, addition, replacement or attachment whatsoever shall be made or affixed to or upon the Noise Barrier or any part or parts thereof except with the prior written approval of the Director:
 - (iv) The Grantee shall at all times and at his own expense uphold, maintain and repair the Noise Barrier or (where approved by the Director) any replacement thereof in good and substantial repair and condition in all respects to the satisfaction of the Director and if temporary traffic closure or diversion shall be required for carrying out any works under Special Condition No. (45)(d) of the Land Grant, written agreement of the Commissioner for Transport on the temporary traffic arrangement shall have been obtained before commencement of any works:
 - (v) The Noise Barrier shall not be used for any purpose other than noise barrier and the Grantee shall not use or suffer or allow to be used the Noise Barrier or any part or parts thereof for advertising or for the display of any signs, notices or posters whatsoever except with the prior written approval of the Director;
 - (vi) Subject to the prior written approval of the Director, the Grantee, his contractors, workmen or any other persons authorized by the Grantee shall be permitted be enter into the Government land adjoining the Lot with or without tools, equipment, plant, machinery or motor vehicles for the purposes of carrying out any erection, construction, inspection, repair, maintenance, cleaning, renewing and replacement of the part or parts of the Noise Barrier projecting over the Government land in accordance with Special Condition No. (45) of the Land Grant;

批地文件的摘要

- (vii) The Government shall have no responsibility or liability for any loss, damage, nuisance or disturbance whatsoever caused to or suffered by the Grantee or any other person whether arising out of or incidental to their entry or carrying out of the works referred to Special Condition No. (45)(f) of the Land Grant and no claim whatsoever shall be made against the Government in respect of any such loss, damage, nuisance or disturbance;
- (viii) The Grantee shall at all times take such precautions as may be necessary to prevent any damage or injury being caused to any Government land adjoining the Lot and the Noise Barrier or to any persons or vehicles entering or using any Government land adjoining the Lot and the Noise Barrier as a result of the erection, construction, repair, maintenance, alteration, use, demolition or removal of the Noise Barrier;
- (ix) The Director shall, at any time and at his absolute discretion, have the right to serve upon the Grantee a written notice requiring the Grantee to demolish and remove the part or parts of the Noise Barrier that project over the Government land without any replacement within six calendar months from the date of the written notice and upon receipt of such written notice, the Grantee shall at his own expense demolish and remove the aforesaid part or parts of the Noise Barrier within such period as stipulated in such written notice and in all respects to the satisfaction of the Director;
- (x) In the event of the non-fulfilment of any of the Grantee's obligations under Special Condition No. (45) of the Land Grant, the Director may carry out the necessary works and the Grantee shall pay to the Director on demand the cost of such works;
- (xi) The Grantee shall at all times permit the Director, his officers, contractors, his or their workmen and any other persons authorized by the Director with or without tools, equipment, plant, machinery or motor vehicles, the right of free and unrestricted ingress, engress and regress to, from and through the Lot or any part thereof and any building or buildings erected or to be erected thereon for the purpose of inspecting, checking, and supervising any works to be carried out in accordance with Special Condition Nos. (45)(a), (d) and (i) of the Land Grant and carrying out any works in accordance with Special Condition No. (45)(j) of the Land Grant or any other works which the Director may consider necessary;
- (xii) Neither the Government nor the Director shall have any liability in respect of any loss, damage, nuisance or disturbance whatsoever caused to or suffered by the Grantee or any other person whether arising out of or incidental to the fulfilment of the Grantee's obligations under Special Condition No. (45) of the Land Grant, the exercise by the Director of the right of entry under Special Condition No. (45)(k) of the Land Grant or the carrying out of any works under Special Condition No. (45)(j) of the Land Grant and the Grantee shall not be entitled to any claim whatsoever against the Government or the Director or his authorized officers nor any compensation whatsoever in respect of such loss, damage, nuisance or disturbance; and
- (xiii) The Grantee shall at all times indemnify and keep indemnified the Government, the Director, its officers and workmen from and against all liabilities, losses, damages, claims, costs, expenses, charges, demands, actions and proceedings whatsoever arising whether directly or indirectly out of or in connection with the erection, construction, presence, repair, maintenance, alteration, use, demolition or removal of the Noise Barrier or in connection with the works under Special Condition No. (45)(j) of the Land Grant.
- (u) Special Condition No. (46) of the Land Grant stipulates that:-
 - (i) The Grantee shall within six calendar months from the date of the Land Grant or such other period as may be approved by the Director, at his own expense and in all respects to the satisfaction of the Director of Environmental Protection submit or cause to be submitted to the Director of Environmental Protection for his written approval an air impact assessment ("the AIA") containing, among others, such information and particulars as the Director of Environmental Protection may require including but not limited to an air impact assessment of the surrounding roads and highways in connection with the development of the Lot, and recommendations for mitigation measures, improvement works and other measures and works within the Lot to demonstrate that the development of the Lot is in compliance with the Hong Kong Planning Standards and Guidelines which are prevailing at the date of submission of the AIA.

- (ii) The Grantee shall at his own expense and within such time limit as may be stipulated by the Director of Environmental Protection implement the recommendations in the AIA as approved by the Director of Environmental Protection in all respects to the satisfaction of the Director of Environmental Protection.
- (iii) No building works (except ground investigation and site formation works) shall be commenced on the Lot or any part thereof until the AIA shall have been approved in writing by the Director of Environmental Protection.
- (iv) The Government and its officers shall be under no responsibility, obligation or liability whatsoever to the Grantee for any cost, damage or loss caused to or suffered by the Grantee whether arising out of or incidental to the fulfilment of the Grantee's obligations under Special Condition No. (46) of the Land Grant or otherwise and no claim whatsoever shall be made against the Government or its officers by the Grantee in respect of any such cost, damage or loss.
- 6. The lease conditions that are onerous to a purchaser:
 - (a) Special Condition No. (10)(e) of the Land Grant stipulates that the Grantee shall at all reasonable times throughout the whole term of the Land Grant permit the Director, his officers, contractors and agents, his or their workmen and any persons authorized by the Director, with or without tools, equipment, plant, machinery or motor vehicles, the right of free and unrestricted ingress, egress and regress to, from and through the Pink Hatched Blue Area and the Pink Hatched Blue Hatched Black Area for the purpose of inspecting, checking and supervising any works to be carried out in compliance with Special Condition No. (10)(a)(i) of the Land Grant and the carrying out, inspecting, checking and supervising of the works under Special Condition No. (10)(a)(ii) of the Land Grant and any other works which the Director may consider necessary in the Pink Hatched Blue Area and the Pink Hatched Blue Hatched Black Area or any Government land in the vicinity.
 - (b) Special Condition No. (28) of the Land Grant stipulates that the Residential Parking Spaces and the Motor Cycle Parking Spaces shall not be:-
 - (i) assigned except:-
 - together with a residential unit or units in the building or buildings erected or to be erected on the Lot; or
 - (2) to a person who is already the owner of a residential unit or units in the building or buildings erected or to be erected on the Lot; or
 - (ii) underlet except to residents of the residential units in the building or buildings erected or to be erected on the Lot

Provided that in any event not more than three in number of the total of the Residential Parking Spaces and the Motor Cycle Parking Spaces shall be assigned to the owner or underlet to the resident of any one residential unit in the building or buildings erected or to be erected on the Lot.

- (c) Special Condition No. (38) of the Land Grant stipulates that:-
 - (i) The Grantee acknowledges that as at the date of the Land Grant there are existing Government fresh water mains and existing Government salt water mains (collectively "the Water Mains") passing along, through, over, upon, under and in the area shown coloured pink hatched black on the plan annexed to the Land Grant ("the Pink Hatched Black Area"), the Pink Hatched Blue Hatched Black Area and the area shown coloured pink hatched black stippled black on the plan annexed to the Land Grant ("Pink Hatched Black Stippled Black Area") (collectively "the Waterworks Reserve Area") and marked "WWR" on the plan annexed to the Land Grant, the approximate location of the Water Mains is shown, for the purpose of identification only, and marked "EXISTING FRESH WATER MAIN" and "EXISTING SALT WATER MAIN" by blue and red lines respectively on the plan annexed to the Land Grant. No development of the Lot or any part thereof which requires resiting, diversion or relocation of the Water Mains or any part thereof shall be allowed.

- (ii) Prior to the commencement of any works whatsoever within the Waterworks Reserve Area, the Grantee shall submit to the Director of Water Supplies for his approval details of all the works proposed within the Waterworks Reserve Area. No works shall be commenced within the Waterworks Reserve Area or any part thereof until the proposed works shall have been approved in writing by the Director of Water Supplies.
- (iii) No structures shall be built or materials stored within the Waterworks Reserve Area.
- (iv) No trees or shrubs with penetrating roots shall be planted within the Waterworks Reserve Area. No change of the existing site condition shall be carried out within the Waterworks Reserve Area without the prior written consent of the Director of Water Supplies. Rigid root barriers may be required if the clear distance between the proposed tree and the Water Mains is 2.5 metres or less, and the barrier must extend below the invert level of the pipe. The decision of the Director of Water Supplies as to whether such rigid root barriers are required shall be final and binding on the Grantee.
- (v) Within the Waterworks Reserve Area, no planting or obstruction of any kind except turfing shall be permitted within the space of 1.5 metres around the cover of any valve or within a distance of one metre from any hydrant outlet.
- (vi) No tree shall be planted within the Waterworks Reserve Area without the prior written approval of the Director of Water Supplies.
- (d) Special Condition No. (39) of the Land Grant stipulates that:-
 - (i) The Water Authority, its officers, officers of other Government departments designated by the Water Authority, contractors, licensees, workmen employed by the Water Authority or by other designated Government departments or by their contractors or licensees, whether with or without tools, equipment, plant, machinery or motor vehicles shall have the right of free and unrestricted ingress, egress and regress at all times to, from and through the Waterworks Reserve Area for the purposes of:
 - (1) inspecting, operating, maintaining, repairing and renewing the Water Mains or any part thereof;
 - (2) inspecting, operating, maintaining, repairing and renewing the existing waterworks installation within and in the vicinity of the nearby Government land under Government Land Allocation No. GLA-ST STA5023 shown and marked on the plan annexed to the Land Grant ("the Government Land Allocation");
 - (3) constructing any future waterworks installation and associated water mains within and in the vicinity of the Government Land Allocation; and
 - (4) subsequent inspecting, operating, maintaining, repairing and renewing such waterworks installation and associated water mains referred to in Special Condition No. (39)(a)(iii) of the Land Grant.
 - (ii) The Water Authority, any Government departments or any of the classes of persons referred to in Special Condition No. (39)(a) of the Land Grant shall have no liability whatsoever to the Purchaser in respect of any loss, damage, nuisance or disturbance whatsoever caused to or suffered by the Grantee or any part thereof arising out of or incidental to the exercise of the right of ingress, egress and regress conferred under Special Condition No. (39)(a) of the Land Grant, and no claim whatsoever shall be made by the Grantee against the Water Authority, any Government departments or any of the classes of persons referred to in Special Condition No. (39)(a) of the Land Grant in respect of any loss, damage, nuisance or disturbance.

- (e) Special Condition No. (40) of the Land Grant stipulates that the Grantee shall take or cause to be taken all proper and adequate care, skill and precautions at all times, and particularly when carrying out construction, maintenance, renewal or repair work ("the Works"), to avoid causing any damage, disturbance or obstruction to any Government or other existing drain, waterway or watercourse, water main, road, footpath, street furniture, sewer, nullah, pipe, cable, wire, utility service or any other works or installations being or running upon, over, under or adjacent to the Lot, the Green Area or the Green Hatched Black Area or any part of any of them ("the Services"). The Grantee shall prior to carrying out any of the Works make or cause to be made such proper search and enquiry as may be necessary to ascertain the present position and levels of the Services, and shall submit his proposals for dealing with any of the Services which may be affected by the Works in writing to the Director for his approval in all respects, and shall not carry out any work whatsoever until the Director shall have given his written approval to the Works and to such aforesaid proposals. The Grantee shall comply with and at his own expense meet any requirements which may be imposed by the Director in respect of the Services in granting the aforesaid approval, including the cost of any necessary diversion, relaying or reinstatement. The Grantee shall at his own expense and in all respects repair, make good and reinstate to the satisfaction of the Director any damage, disturbance or obstruction caused to the Lot, the Green Area, the Green Hatched Black Area or any part of any of them or of any of the Services in any manner arising out of the Works (except for nullah, sewer, storm-water drain or water main, the making good of which shall be carried out by the Director, unless the Director elects otherwise, and the Grantee shall pay to the Government on demand the cost of such works). If the Grantee fails to carry out any such necessary diversion, relaying, repairing, making good and reinstatement of the Lot, the Green Area, the Green Hatched Black Area or any part of any of them or of any of the Services to the satisfaction of the Director, the Director may carry out any such diversion, relaying, repairing, making good or reinstatement as he considers necessary and the Grantee shall pay to the Government on demand the cost of such works.
- (f) See paragraphs 4 and 5 above.
- (g) General Condition No.11 of the Land Grant stipulates that upon any failure or neglect by the Grantee to perform, observe or comply with the Land Grant, the Government shall be entitled to re-enter upon and take back possession of the Lot or any part thereof and all or any buildings, erections and works on the Lot or any part thereof, and that upon the re-entry: (i) the Grantee's rights on the part of the Lot re-entered shall absolutely cease and determine; (ii) the Grantee shall not be entitled to any refund of premium, payment or compensation; and (iii) the Government's any other rights, remedies and claims are not to be thereby prejudiced.

Notes:

- The "Grantee" as mentioned in this section means the Purchaser under the Land Grant and where
 the context so admits or requires include his executors, administrators and assigns and in case of a
 corporation its successors and assigns.
- For full details, please refer to the Land Grant. Full script of the Land Grant is available for inspection upon request during opening hours at the sales office and copies of the Land Grant can be obtained upon paying necessary photocopying charges.
- 3. The plan annexed to the Land Grant is reproduced under the "Information on Public Facilities and Public Open Spaces" section.

SUMMARY OF LAND GRANT 批地文件的摘要

- 1. 期數興建於按日期為2016年9月5日的新批地條件第22370號及經日期為2020年8月31日的延期信函修 訂(「批地文件」)而持有的沙田市地段第609號(「該地段」)。
- 2. 該地段批地年期為由2016年9月5日起計50年。
- 3. 適用於該地段的用途限制:
 - (a) 該地段不得用作私人住宅以外的用途。
 - (b) 該地段內不得興建或提供墳墓或靈灰安置所,亦不得於該地段內安葬或放置人類遺骸或動物 遺骸(不論是否置於陶瓶或骨灰甕內或以其他方式安葬或放置)。
- 4. 按規定須興建並提供予政府或供公眾使用的設施:
 - (a) 在批地文件附錄圖則上顯示為綠色並須由承授人鋪設及平整的若干未來公眾道路部分(「綠色範圍」);及地政總署署長(「署長」)可全權指定須由承授人提供及興建致使建造、車輛及行人交通將可於綠色範圍上通行的橋樑、隧道、高架道路、地下通道、溝渠、高架橋、行車天橋、行人路、道路或其他構築物(統稱「該等構築物」)。
 - (b) 在綠色範圍鋪設表面、建造路緣和渠道,並且按照署長規定為此等設施提供溝渠、污水渠、 排水渠、消防栓連水管接駁總水管、街燈、交通標誌、街道設施及道路標記。
 - (c) 於批地文件附錄圖則上以綠色間黑斜線顯示的範圍(「綠色間黑斜線範圍」)按署長絕對酌情決定的要求進行與完成土力工程勘察及斜坡處理、防止山泥傾瀉、緩解及修補工程。倘若在批地年期的期間,綠色間黑斜線範圍內發生任何山泥傾瀉、土地下陷或泥土剝落,承授人須自費還原及修復綠色間黑斜線範圍及任何毗連或毗鄰該等地區而亦受影響之範圍致使署長滿意。
- 5. 有關承授人在該地段內外鋪設、建造或作環境美化的任何範圍,或興建或維持任何構築物或設施的 責任:
 - (a) 批地文件特別條件第(6)條規定承授人須於該地段興建建築物以發展該地段,前述建築物須在各方面遵守批地文件及所有關於建築物、衛生設備及規劃的一切法例、法規及規例。前述建築物須於2022年12月31日或之前完工及可以入伙。
 - (b) 批地文件一般條件第7(a)條規定,承授人須於批地年期的期間根據批地文件建造或重建(該詞語指批地文件一般條件第7(b)條預期的重新發展):-
 - (i) 按經批准的設計、配置及任何經批准建築圖則維持一切建築物,不得對其作出修訂或更改;及
 - (ii) 保養所有已興建或今後可能按批地文件或任何其後的合同修訂興建的所有建築物於修繕妥當 及良好的狀況,直至批地年期結束或提前終止而交還為止。
 - (c) 批地文件特別條件第(2)(a)條規定:-
 - (i) 承授人須:
 - (1) 於2022年12月31日或之前或其他經署長批准的日期,自費以署長批准的方式、材料、標準、水準、定線及設計進行下列工程,達致署長在各方面滿意:
 - (I) 鋪設及平整綠色範圍;及
 - (II) 提供及興建該等構築物
 - 致使建造、車輛及行人交通可於綠色範圍上通行;
 - (2) 於2022年12月31日或之前或其他經署長批准的日期,自費在綠色範圍鋪設路面、建造路緣及渠道並為其提供署長要求的溝渠、污水渠、排水渠、消防栓連接駁總水管的水管、街燈、交通標誌、街道設施及道路標記,以達致署長滿意;及

- (3) 自費保養綠色範圍,連同該等構築物及所有在該範圍之上或之內興建、設置及提供的構築物、表面、溝渠、污水渠、排水渠、消防栓、服務、街燈、交通標誌、街道設施、 道路標記及植物,以達致署長滿意,直至按批地文件特別條件第(3)條交還綠色範圍的 管有權為止。
- (ii) 倘若承授人沒有於批地文件特別條件第(2)(a)條所述的指定日期或其他經署長批准的日期內履行該分條訂明的責任,政府可進行必要的工程,並由承授人承擔該等費用。承授人須應要求向政府償還該工程的費用,金額將由署長決定,而其決定將為最終決定並對承授人具有約束力。

(d) 批地文件特別條件第(10)條規定:-

- (i) (1) 承授人須於2022年6月30日或之前或其他經署長批准的日期,自費以署長批准的方式、 材料、標準、水準、定線及設計,分別在批地文件附錄圖則上以粉紅色間藍斜線顯示的 範圍(「粉紅色間藍斜線範圍」)及粉紅色間藍斜線間黑斜線顯示的範圍(「粉紅色間 藍斜線間黑斜線範圍」)的通道部份鋪設路面、建造路緣及渠道並為其提供署長要求的 溝渠、污水渠、排水渠、消防栓連接駁總水管的水管、服務、街燈、交通標誌、街道 設施、道路標記及植物,達致署長在各方面滿意,致使車輛及行人交通可於粉紅色間藍 斜線範圍及粉紅色間藍斜線間黑斜線範圍上通行。
 - (2) 倘若承授人沒有於批地文件特別條件第(10)(a)(i)條所述的指定日期或其他經署長批准的日期內履行該分條訂明的責任,政府可進行必要的工程,並由承授人承擔該等費用。 承授人須應要求向政府償還該工程的費用,金額將由署長決定,而其決定將為最終決定並對承授人具有約束力。
- (ii) 除非得到署長事先書面同意,不得在粉紅色間藍斜線範圍及粉紅色間藍斜線間黑斜線範圍之上、上方、上面、之下、下面或之內搭建或興建任何建築物、構築物或任何建築物或任何 構築物(批地文件特別條件第(10)(a)條所指的通道除外)的支撐物。
- (iii) 承授人須於批地年期的期間內自費保養及管理粉紅色間藍斜線範圍及粉紅色間藍斜線間黑斜線範圍,及所有在該等範圍之上或之內興建、設置及提供的構築物、表面、溝渠、污水渠、排水渠、消防栓、服務、街燈、交通標誌、街道設施、道路標記及植物,於修繕妥當及良好的狀況,以達致署長滿意。

(e) 批地文件特別條件第(12)條規定:-

- (i) 承授人可於該地段內搭建、興建及提供經署長書面批准的康樂設施及其附屬設施(「設施」)。 設施的類型、大小、設計、高度及配置須事先獲得署長書面批准。
- (ii) 若設施任何部份根據批地文件特別條件第(12)(b)條被豁免計算在總樓面面積上(「獲豁免的 設施」):
 - (1) 獲豁免的設施必須指定為並構成公用地方(**「公用地方」**)的一部份,供該地段業主共同 使用及享用;
 - (2) 承授人須自費保養獲豁免的設施,使其處於修繕妥當及良好的狀況,並運作獲豁免的設施,以達致署長滿意;及
 - (3) 獲豁免的設施僅供已建或擬建的一幢或多幢住宅大廈的住客及其真正訪客使用,其他人士 不得使用。

(f) 批地文件特別條件第(13)條規定:-

- (i) 除獲署長事先書面同意外,不得移除或干擾生長於該地段或毗連土地的樹木。署長發出有關書面同意時,可施加其認為合適的移植、補償性環境美化或重植條件。
- (ii) 在不損批地文件特別條件第(13)(a)條的規定下,承授人應保存並不得砍伐、移除或干擾於 批地文件附錄圖則中以"T278" (ixonanthes reticulate)及"T18" (aquilaria sinensis)顯示及 標示的樹木,並須在批地年期期間自費保持和保養上述樹木於健康狀態,以在各方面達致 署長滿意。
- (iii)除非事先獲得署長的書面同意,不得在批地文件附錄圖則中以粉紅色綴綠點顯示的範圍之上、上方、上面、之下、下面或之內搭建或興建任何建築物、構築物或任何建築物或任何 構築物的支撐物。

批地文件的摘要

- (g) 批地文件特別條件第(14)條規定:-
 - (i) 承授人須自費按批地文件特別條件第(14)(b)條的要求提交園景美化圖則予署長, 述明即將在 該地段內進行的園景美化工程的位置、配置和布局, 以供署長批准。
 - (ii) 承授人須自費根據已批准的園景美化圖則美化該地段,以在各方面達致署長滿意,而且除非 得到署長事先書面同意,否則不得修改、修訂、變更、更改或取代已批准的園景美化圖則。
 - (iii) 承授人須以後自費保養及維持園景美化工程於一個安全、清潔、整潔、整齊及健康狀態, 以達致署長滿意。
- (h) 批地文件特別條件第(23)條規定:-
 - (i) (1) 須於該地段內按指定比率提供車位,供按《道路交通條例》、其任何附屬規例及任何修訂 法例領有牌照及屬於該地段已建或擬建建築物的住客及其真正客人、訪客或獲邀請人士 之車輛停泊(**「住宅車位」**),以達致署長滿意。
 - (2) 須於該地段內按指定比率或署長批准的其他比率提供額外車位,供按《道路交通條例》、 其任何附屬規例及任何修訂法例領有牌照及屬於該地段已建或擬建建築物的住客的真正 客人、訪客或獲邀請人士之車輛停泊,以達致署長滿意。
 - (3) 根據批地文件特別條件第(23)(a)(i)(I)及(23)(a)(iii)條(可分別根據批地文件特別條件 第(26)條有所調整)及批地文件特別條件第(23)(a)(i)(II)條提供的車位不可用作該等特別 條件規定以外的用途,尤其是不得用作存放、陳列或展示車輛以供出售或其他用途, 或提供車輛清潔及美容服務。
 - (ii) (1) 根據批地文件特別條件第(23)(a)(i)(l)及(23)(a)(iii)條(可分別根據批地文件特別條件 第(26)條有所調整)及批地文件特別條件第(23)(a)(i)(II)條提供的車位中,承授人須按 建築事務監督要求及批准,保留及指定車位數目供《道路交通條例》、其任何附屬規例 及任何修訂法例所界定的傷殘人士停泊車輛(「傷殘人士車位」)。
 - (2) 傷殘人士車位除用作停泊《道路交通條例》、其附屬規例及任何修訂法例界定的傷殘人士、 及屬於該地段已建或擬建建築物的住客及其真正客人、訪客或獲邀請人士之車輛外, 不得作其他用途,尤其不得用作存放、陳列或展示車輛以供出售或其他用途,或用作提供 車輛清潔及美容服務。
 - (iii) (1) 須於該地段內按指定比率提供車位,供按《道路交通條例》、其附屬規例及任何修訂法例 領有牌照之電單車停泊,及屬於該地段已建或擬建建築物的住客及其真正客人、訪客或 獲邀請人士停泊(「電單車車位」),以達致署長滿意。
 - (2) 電單車車位(可根據批地文件特別條件第(26)條有所調整) 不可用作批地文件特別條件 第(23)(c)(i)條所指明以外的用途,尤其該等車位不得用作存放、陳列或展示車輛以供 出售或其他用途,或用作提供車輛清潔及美容服務。
- (i) 批地文件特別條件第(24)條規定,須於該地段內按指定比率或署長批准的其他比率提供車位供 貨車裝卸使用,以達致署長滿意,而該等裝卸車位不得用作與有關該地段上已建或擬建建築物 的貨車裝卸以外用途。
- (j) 批地文件特別條件第(25)條規定,須於該地段內按指定比率或署長批准的其他比率提供車位, 供屬於該地段上已建或擬建建築物的住客及其真正客人、訪客或獲邀請人士之單車停泊,以達 致署長滿意。
- (k) 批地文件特別條件第(30)條規定,經署長批准標示按批地文件在該地段內提供的所有車位及裝卸車位的圖則或其由認可人士(按《建築物條例》、其任何附屬規例及任何修訂法例界定)核實的圖則副本須提交給署長。上述經批准圖則標示的車位及裝卸車位只可用作批地文件特別條件第(23)、(24)及(25)條分別指定的用途。承授人須按該經批准圖則維持車位、裝卸車位及其他區域,包括但不限於升降機、梯台及調度及迴旋區,及未經署長事先書面同意,不得對其作出變更。除了上述批准圖則標示的車位,該地段任何部分或其上之任何建築物或構築物不得用作泊車用途。

- (I) 批地文件特別條件第(33)(a)條規定,若有或曾有任何土地之削去、清除或後移,或任何種類的堆土、填土或斜坡處理工程,承授人須自費進行及興建該等有需要之斜坡處理工程、擋土牆或其他支撐、防護或排水系統或附屬或將會或可能會或於今後任何時間成為必要的其他工程,以保護及支持該地段內的該等土地及任何毗連或毗鄰之政府土地或已出租土地,及排除及預防其後發生的任何泥土剝落、山泥傾瀉或土地下陷。承授人須於批地年期期間內的所有時間自費保養上述土地、斜坡處理工程、擋土牆或其他支撐、防護措施、排水系統或輔助或其他工程於修繕妥當及良好的狀況,致使署長滿意。批地文件特別條件第(33)(c)條規定,若於任何時間內由於承授人進行的工程或任何其他原因而造成任何泥土剝落、泥石傾瀉或土地下陷而將會或可能引致、蒙受或招致的任何成本、費用、賠償、要求及申索彌償政府、其代理人及承辦商。批地文件特別條件第(33)(d)條規定署長有權以書面通知形式要求承授人進行、興建及保養上述土地、斜坡處理工程、擋土牆或其他支撐、防護措施、排水系統或輔助或其他工程,及還原和修復任何泥土剝落、泥石傾瀉或土地下陷,且如承授人忽略或未能在指明期限內遵從該通知致使署長滿意,署長可即時執行和進行任何有需要的工程,而承授人須在應要時向政府歸還該工程的費用連同任何行政或專業費用及收費。
- (m) 批地文件特別條件第(35)條規定如該地段或其任何部分的發展或重建已安裝預應力地錨,承授人 須自費在預應力地錨的服務年限期間,對其進行定期維修及監察,以達致署長滿意,並且在署長 不時全權酌情要求時提交上述維修及監察的報告及資料。如承授人忽略或未能執行規定的監察 工程,署長可即時執行和進行監察工程,承授人必須應要求向政府償還有關的費用。
- (n) 批地文件特別條件第(36)條規定:-
 - (i) 倘若從該地段或從其他受該地段的任何發展所影響的區域有泥土、廢土、瓦礫、建築廢料或建材(「廢料」)遭侵蝕、流入或傾倒至公共巷徑或道路或路渠、海灘或海床、污水渠、雨水渠或明渠或其他政府產業(「政府產業」),承授人須自費清理該等廢料並修復對政府產業造成的損壞。承授人須就該等侵蝕、流入或傾倒對私人產業造成的任何損壞或滋擾所引致的一切訴訟、申索及要求對政府作出彌償。
 - (ii) 儘管批地文件特別條件第(36)(a)條另有規定,署長可以(惟沒有義務)應承授人要求清理該等 廢料並修復對政府產業造成的損壞,而承授人須應要求向政府支付上述工程費用。
- (o) 批地文件特別條件第(37)(a)條規定,承授人必須按署長絕對酌情決定的要求,自費在附錄圖則 上以綠色間黑斜線顯示的範圍(「綠色間黑斜線範圍」),進行與完成土力工程勘察、斜坡處理、 防止山泥傾瀉、緩解及補救工程,以達致署長滿意及必須在批地年期的期間內任何時候自費 保養綠色間黑斜線範圍,使其處於修繕妥當及良好的狀況,以達致署長滿意,包括一切土地、 斜坡處理工程、護土構築物、排水渠及在綠色間黑斜線範圍之內及之上的任何其他工程。如於 批地年期的期間內任何時候綠色間黑斜線範圍內發生任何山泥傾瀉、土地下陷或泥土剝落的情況, 承授人須自費還原及修復該綠色間黑斜線範圍以及署長認為(以其看法為最終看法並對承授人 具約束力)與任何該等地區毗連或毗鄰亦受影響範圍,以達致署長滿意。承授人須就上述山泥 傾瀉、土地下陷或泥土剝落而招致的一切責任、損失、收費、要求、訴訟、申索、司法程序、 費用、損害和開支,對政府、其代理人及承建商作出彌償。承授人須確保任何時候在綠色間黑 斜線範圍內不得有任何非法挖掘或棄置垃圾。在署長的事先書面批准下,承授人可搭建圍欄或 其他障礙物,以防止非法挖掘或棄置垃圾。除署長享有就違反批地文件條件具有任何其他權利 或補償外,署長可在任何時候以書面通知要求承授人進行上述土力工程勘測、斜坡處理、防止 山泥傾瀉、緩解及補救工程並保養、還原及修復受到上述山泥傾瀉、土地下陷或泥土剝落影響 的任何土地、構築物或工程。如承授人忽略或未能於通知所述期限內遵從該等通知以達致署長 滿意,署長可於該等期限屆滿後執行及進行所需工程,而承授人須應要求向政府支付有關 費用。儘管批地文件特別條件第(37)(a)條另有規定,承授人按批地文件特別條件第(37)條就綠色 間黑斜線範圍或其任何部分的責任及權利將於政府向承授人給予相關通知時完全終止。承授人 不能對有關終止產生的任何損失、損害、滋擾或侵擾或招致的任何開支向政府、署長或其授權 的人員索取賠償。

批地文件的摘要

- (p) 批地文件特別條件第(41)條規定:-
 - (i) 承授人須由批地文件之日起6個曆月內或署長批准之其他時間,自費向渠務署署長提交或促使其他人提交一份排水影響評估(「排水影響評估」),供渠務署署長書面批准,以在各方面達致渠務署署長滿意。排水影響評估除其他事項外,還須載有渠務署署長要求的資料及詳情,包括但不限於所有因發展該地段而引起一切不利的排水影響,及有關緩解措施、改善工程及其他措施及工程的建議。
 - (ii) 承授人須自費,及在渠務署署長指定的時限內實施由渠務署署長批准的排水影響評估中的建議, 以在各方面達致渠務署署長滿意。
 - (iii) 排水影響評估中的技術問題須由香港工程師學會的成員(土木工程為其專業)或特許土木工程師 負責。
 - (iv) 在渠務署署長對排污影響評估發出書面批准前,不得在該地段或其任何部分展開建築工程及 地盤平整工程(土地勘察除外)。
 - (v) 政府及其人員對承授人因履行批地文件特別條件第(41)條或其他的責任所引起或附帶所引起的任何費用、損害或損失毋須承擔任何責任或義務。承授人亦無權就上述費用、損害或損失向政府或其人員作出索償。

(q) 批地文件特別條件第(42)條規定:-

- (i) 承授人須由批地文件之日起6個曆月內或署長批准之其他時間,自費向環境保護署署長提交或促使其他人提交一份排污影響評估(「排污影響評估」),供環境保護署署長書面批准,以在各方面達致環境保護署署長滿意。排污影響評估除其他事項外,還須載有環境保護署署長要求的資料及詳情,包括但不限於所有因發展該地段而引起一切不利的排污影響,及有關緩解措施、改善工程及其他措施及工程的建議。
- (ii) 承授人須自費,及在環境保護署署長指定的時限內實施由環境保護署署長批准的排污影響 評估中的建議,以在各方面達致環境保護署署長滿意。
- (iii) 排污影響評估中的技術問題須由香港工程師學會的成員(土木工程為其專業)或特許土木工程師 負責。
- (iv) 在環境保護署署長對排污影響評估發出書面批准前,不得在該地段或其任何部分展開建築工程 (土地勘察及地盤平整工程除外)。
- (v) 政府及其人員對承授人因履行批地文件特別條件第(42)條或其他的責任所引起或附帶所引起 的任何費用、損害或損失毋須承擔任何責任或義務。承授人亦無權就上述費用、損害或損失 向政府或其人員作出索償。

(r) 批地文件特別條件第(43)條規定:-

- (i) 承授人須自費興建及保養署長認為需要不論是否位於該地段範圍內或政府土地上的排水渠及渠道,以將落在或流經該地段上的暴雨或雨水截流並排送至最就近的水道、集水井、渠道或政府雨水渠,以達致署長滿意。承授人須自行負責,並就該等暴雨或雨水造成的任何損壞或滋擾所引致的一切訴訟、申索及要求對政府及其人員作出彌償。
- (ii) 連接該地段的任何排水渠及污水渠至政府的雨水渠及污水渠的工程(當已鋪設或委託鋪設)可由署長進行,署長無須就因此等工程對承授人造成的損失或損害負責,而承授人須應要求向政府支付上述連接工程的費用。或者,該等連接工程亦可由承授人自費進行,以達致署長滿意,而在該種情況下,該等連接工程任何一段若在政府土地內興建,須由承授人自費保養,直至政府要求時由承授人移交給政府,由政府出資負責往後的保養,而承授人須應要求向政府支付上述連接工程的技術檢查之費用。倘若承授人未能保養興建在該政府土地內的上述連接工程的任何一段,署長可以進行其認為必要的保養工程,而承授人須應要求向政府支付該等工程費用。

(s) 批地文件特別條件第(44)條規定:-

(i) 承授人須由批地文件之日起6個曆月內或署長批准之其他時間,自費向署長提交或促使其他人提交一份發展該地段的噪音影響評估(「噪音影響評估」),供署長書面批准,以在各方面達致署長滿意。噪音影響評估除其他事項外,還須載有署長要求的資料及詳情,包括但不限於所有因發展該地段而引起一切不利的噪音影響,及適當的噪音緩解措施的建議(「噪音緩解措施」)。

- (ii) 承授人須自費,及在署長指定的時限內進行及實施噪音影響評估中所建議並經署長批准的噪音緩解措施(「**獲批准噪音緩解措施」**),以在各方面達致署長滿意。
- (iii) 在署長對噪音影響評估發出書面批准前,不得在該地段或其任何部分展開建築工程(土地勘察及地盤平整工程除外)。
- (iv) 政府及其人員對承授人因履行批地文件特別條件第(44)條或其他的責任所引起或附帶所引起 的任何費用、損害或損失毋須承擔任何責任或義務。承授人亦無權就上述費用、損害或損失 向政府或其人員作出索償。
- (t) 批地文件特別條件第(45)條規定倘若獲批准噪音緩解措施中包括在該地段構建或興建一個或多個隔音屏障並伸延至超出該地段的地界至任何毗鄰政府土地任何部分之上或上方(「隔音屏障」), 以下條件將適用:
 - (i) 承授人須自費按照獲建築事務監督批准的圖則設計、構建及興建隔音屏障,並須在各方面 符合《建築物條例》、其任何附屬規例及任何修訂法例;
 - (ji) 不得在任何該地段毗鄰的政府土地之上、上面或下面構建隔音屏障的地基或支撐物;
 - (iii) 未經署長的事先書面批准,不可對隔音屏障或其任何部分作出變更、增建、更換或附加附屬裝置;
 - (iv) 承授人須在任何時間自費維護、保養和維修隔音屏障或(如獲署長批准)任何更換的隔音 屏障,使其處於修繕妥當及良好的狀況,以在各方面達致署長滿意,如為進行批地文件特別 條件第(45)(d)條規定的任何工程而需臨時封閉交通或改道,須得到運輸署署長對臨時交通 安排的書面同意才可開展任何工程;
 - (v) 隔音屏障除用作阻隔噪音用途外,不得用作其他用途,未經署長的事先書面批准,承授人不得使用或容許或允許隔音屏障或其任何部分用作廣告宣傳用途或展示任何標誌、通告或海報;
 - (vi) 在得到署長事先書面批准的前提下,承授人、其承辦商、工人或承授人授權的任何其他人士 (無論攜帶或不攜帶工具、設備、機械、機器或車輛)可獲允許進入該地段毗鄰的政府土地, 以在按批地文件特別條件第(45)條構建、興建、視察、維修、保養、清潔、翻新及更換伸展 到政府土地上的隔音屏障之部分;
 - (vii) 政府對承授人或任何其他人士就進入或進行批地文件特別條件第(45)(f)條所述的工程所產生或附帶產生而對承授人或任何其他人士造成或蒙受的任何損失、損害、滋擾或干擾或其他情況毋須承擔任何責任,以及承授人無權就任何上述損失、損害、滋擾或干擾向政府提出索償;
 - (viii)承授人須在任何時間採取所需的預防措施,以防止對任何該地段毗鄰的政府土地及隔音屏障或對任何因構建、興建、維修、保養、變更、使用、拆除或移除隔音屏障而進入或使用任何該地段毗鄰的政府土地及隔音屏障的人士或車輛造成任何損害或傷害;
 - (ix)署長有權於任何時間行使其絕對酌情權向承授人送達書面通知,要求承授人於書面通知之日起的6個曆月內拆除及移除跨越政府土地的部分隔音屏障,並不得作出替換,而承授人須於收到該書面通知規定的期限內自費拆除及移除上述隔音屏障的部分,以在各方面達致署長滿意;
 - (x) 倘若承授人未能履行批地文件特別條件第(45)條的任何責任,署長可進行他認為必要的工程,買方須應要求向政府支付該等工程的費用;
 - (xi) 承授人須在任何時間允許署長、其人員、承辦商、代理人及工人及任何獲署長授權的人士 (無論攜帶或不攜帶工具、設備、機械、機器或車輛)自由及不受阻礙地進出、返回及通過該 地段或其任何部分及任何於該地段已建或擬建的建築物,以視察、檢查和監督任何根據批地 文件特別條件第(45)(a)、(d)及(i)條進行的任何工程及根據批地文件特別條件第(45)(j)條進行 的任何工程或署長認為需要的任何其他工程;
 - (xii) 政府或署長對因承授人或任何其他人士在履行批地文件特別條件第(45)條的責任、署長行使 批地文件特別條件第(45)(k)條的進入權或按批地文件特別條件第(45)(j)條進行的任何工程所 引起或附帶所引起的任何損失、損害、滋擾或干擾毋須承擔任何責任或義務。承授人無權就 上述損失、損害、滋擾或干擾向政府或署長或其授權的人員提出任何索償;及
 - (xiii)承授人須於任何時間對政府、署長、其人員及工人就構建、興建、展示、維修、保養、變更、使用、拆除或移除隔音屏障或進行批地文件特別條件第(45)(j)條相關工程所引起(無論是直接或間接)或附帶所引起的一切責任、損失、損害、申索、費用、開支、收費、要求、訴訟及司法程序對其作出彌償。

批地文件的摘要

- (u) 批地文件特別條件第(46)條規定:-
 - (i) 承授人須由批地文件之日起6個曆月內或署長批准之其他時間,自費向環境保護署署長提交或促使其他人提交一份空氣影響評估(「空氣影響評估」),供環境保護署署長書面批准,以在各方面達致環境保護署署長滿意。空氣影響評估除其他事項外,還須載有環境保護署署長要求的資料及詳情,包括但不限於與該地段的發展有關的周邊道路和高速公路的空氣影響評估,及有關緩解措施、改善工程及其他在該地段內的措施及工程的建議,以顯示該地段的發展符合於提交空氣影響評估之日所適用的香港規劃標準與準則。
 - (ii) 承授人須自費,及在環境保護署署長指定的時限內實施由環境保護署署長批准的空氣影響 評估中的建議,以在各方面達致環境保護署署長滿意。
 - (iii) 在環境保護署署長對空氣影響評估發出書面批准前,不得在該地段或其任何部分展開建築工程(土地勘察及地盤平整工程除外)。
 - (iv) 政府及其人員對承授人因履行批地文件特別條件第(46)條或其他的責任所引起或附帶所引起 的任何費用、損害或損失毋須承擔任何責任或義務。承授人亦無權就上述費用、損害或損失 向政府或其人員作出索償。
- 6. 對買方造成負擔的租用條件:
 - (a) 批地文件特別條件第(10)(e)條規定,承授人須在整個批地年期期間內於任何合理時間允許署長、其人員、承辦商及代理人及其工人及任何獲署長授權的人士(無論攜帶或不攜帶工具、設備、機械、機器或車輛)有權自由及不受阻礙地進出、返回及通過粉紅色間藍斜線範圍及粉紅色間藍斜線間黑斜線範圍,以視察、檢查和監督任何根據批地文件特別條件第(10)(a)(i)條所進行的任何工程及根據批地文件特別條件第(10)(a)(ii)條所進行、視察、檢查和監督的任何工程,及署長認為在粉紅色間藍斜線範圍及粉紅色間藍斜線間黑斜線範圍或任何周邊政府土地所需要的任何其他工程。
 - (b) 批地文件特別條件第(28)條規定,住宅車位及電單車車位不得:-
 - (i) 轉讓,除非:-
 - (1) 連同該地段上已建或擬建的建築物住宅單位;或
 - (2) 轉讓予已經是該地段上已建或擬建的建築物住宅單位的業主;或
 - (ii) 出租[,]除非租予該地段上已建或擬建的建築物住宅單位的住客。 惟無論如何,不得向該地段上已建或擬建的建築物的任何一個住宅單位的業主轉讓或向該地段上 已建或擬建的建築物的任何一個住宅單位的住客出租總共超過三個的住宅車位及電單車車位。
 - (c) 批地文件特別條件第(38)條規定:-
 - (i) 承授人確認在批地文件之日,現有的政府食水總水管及鹹水總水管(統稱「總水管」)通過、經過或穿越在批地文件附錄圖則上標示為「WWR」,並以粉紅色間黑斜線顯示的範圍(「粉紅色間黑斜線範圍」)、粉紅色間藍斜線間黑斜線範圍及在批地文件附錄圖則以粉紅色間黑斜線綴黑點顯示的範圍(「粉紅色間黑斜線綴黑點範圍」)(統稱「水務工程保留範圍」),或在上述範圍之上、下或其內。總水管的大約位置在批地文件附錄圖則上分別以藍色及紅色線顯示其大約位置並註明為「現有食水總水管」及「現有鹹水總水管」,僅作識別之用。該地段或其任何部分的發展如需要重置、改道或搬遷總水管或其任何部分不會被允許。
 - (ii) 在水務工程保留範圍內展開任何工程前,承授人須向水務署署長提交在水務工程保留範圍內 所有擬建工程的詳情,以供批准。在水務署署長對擬建工程發出書面批准前,不得在水務 工程保留範圍或其任何部分展開工程。
 - (iii) 不得在水務工程保留範圍內建造構築物或貯存材料。
 - (iv) 不得在水務工程保留範圍內種植根部渗透的樹木或矮樹。如非事前獲水務署署長書面批准,不可更改水務工程保留範圍之內的現有地盤狀況。如建議植樹與總水管之間的淨距離僅有 2.5米或以下,必須架設堅固根部防護欄。防護欄必須深入至水管的管道內底水平之下。就 是否須要堅固根部防護欄,水務署署長的決定為最終決定並對承授人具約束力。
 - (v) 在水務工程保留範圍內,除鋪植草皮外,任何閥門蓋周圍1.5米範圍或任何消防栓水管出口1米 範圍內不得栽種植物或放置阻礙物。
 - (vi) 在水務署署長發出書面批准前,不得在水務工程保留範圍之內種植樹木。

- (d) 批地文件特別條件第(39)條規定:-
 - (i) 水務監督、其人員、由水務監督指定的其他政府部門人員、承辦商、獲許可的人士及由水務 監督或其他政府部門或承辦商或獲許可的人士僱用的工人(無論攜帶或不攜帶工具、設備、 機械、機器或車輛)有權自由及不受阻礙地進出、返回及通過水務工程保留範圍,以用作:
 - (1) 視察、操作、保養、維修及翻新總水管或其任何部分;
 - (2) 視察、操作、保養、維修及翻新在附近政府土地內及周邊的現有水務裝置,該政府土地 在批地文件附錄圖則中以政府撥地第GLA-ST STA5023號顯示及標示(「政府撥地」);
 - (3) 在政府撥地內及周邊興建未來水務裝置及相關的總水管;及
 - (4) 其後視察、操作、保養、維修及翻新該等批地文件特別條件第(39)(a)(iii)條所指的水務 裝置及相關的總水管。
 - (ii) 水務監督、任何政府部門或批地文件特別條件第(39)(a)條所指的任何類別的人士因行使批地 文件特別條件第(39)(a)條授予的進出、返回及通過權利所引起或附帶所引起的任何損失、 損害、滋擾或干擾毋須承擔任何責任。承授人無權就上述損失、損害、滋擾或干擾向水務 監督、任何政府部門或批地文件特別條件第(39)(a)條所指的任何類別的人士作出索償。
- (e) 批地文件特別條件第(40)條規定,承授人須在任何時候,尤其在進行建築、保養、翻新或維修 工程(**「工程」**)期間,採取或促使他人採取一切妥當及足夠的謹慎、技巧及預防措施,避免 對該地段、綠色範圍或綠色間黑斜線範圍或其中任何部分之上、上面、之下或毗鄰的任何政府 擁有或其他現有排水渠、水路或水道、總水喉、道路、行人路、街道設施、污水渠、明渠、 水管、電纜、電線、公用事業服務或其他工程或裝置(**「服務」**)造成任何損壞、干擾或 阻塞。承授人在進行任何工程之前須進行或促使他人進行適當的勘測及必要的查詢以確定服務 的現況及水平,並提交處理任何可能受工程影響的服務的書面建議給署長,並於各方面取得他 的批准,及須在取得署長對工程及上述建議的書面批准後才能進行工程。承授人須遵守及自費 履行署長於批准上述建議時對服務施加的任何要求,包括承擔任何必要的改道、重鋪或修復的 費用。承授人須自費全面維修、復原及修復因進行工程而對該地段、綠色範圍及綠色間黑斜線 範圍或其中任何部分或任何服務以任何方式造成的任何損壞、干擾或阻塞(除非署長另作 選擇,明渠、污水渠、雨水渠或總水管須由署長負責修復,而承授人須應要求向政府支付上述 工程費用),以達致署長滿意。倘若承授人未能對該地段、綠色範圍及綠色間黑斜線範圍或其中 任何部分或任何服務進行該等必要的改道、重鋪、維修、復原及修復工程以達致署長滿意。 署長可進行他認為必要的該等改道、重鋪、維修、復原或修復工程,而承授人須應要求向政府 支付上述工程費用。
- (f) 請參閱上文第4段和第5段。
- (g) 根據批地文件一般條件第11條,當承授人未能或忽略履行、遵守或符合批地文件,政府有權收回該地段或其任何部分以及在該地段或其任何部分的所有或任何建築物、搭建物及工程,並取回其管有權,且當該地段被收回時:(i)承授人在該地段被收回之部分的權利將絕對地停止或終止;(ii)承授人無權獲得任何地價退款、款項或賠償;及(iii)政府之任何其他權利、補償及申索將不受影響。

- 1. 本節所載的「承授人」指批地文件訂明的「買方」,如上下文意允許或規定則包括其遺產執行人、 遺產管理人及受讓人;如屬公司則包括其繼承人及受讓人。
- 2. 請參閱批地文件以了解全部詳情。完整的批地文件文本可於售樓處營業時間作出要求後免費查閱 並可在支付所需影印費後取得批地文件之複印本。
- 3. 附於批地文件的圖則於「公共設施及公共休憩用地的資料」部份內複製。

INFORMATION ON PUBLIC FACILITIES AND PUBLIC OPEN SPACES

公共設施及公眾休憩用地的資料

- A. Facilities that are required under the Land Grant to be constructed and provided for the Government, or for public use
 - 1. The Green Area and the Structures as referred to in Special Condition Nos. (2), (3), (4) and (5) of the Land Grant
 - (1) Provisions of the Land Grant

Special Condition No. (2) stipulates that:-

- (a) The Purchaser shall:
 - (i) on or before the 31st day of December 2022 or such other date as may be approved by the Director, at his own expense, in such manner with such materials and to such standards, levels, alignment and design as the Director shall approve and in all respects to the satisfaction of the Director:-
 - (I) lay and form those portions of the future public roads shown coloured green on the plan annexed to the Land Grant ("the Green Area"); and
 - (II) provide and construct such bridges, tunnels, over-passes, under-passes, culverts, viaducts, flyovers, pavements, roads or such other structures as the Director in his sole discretion may require ("the Structures")
 - so that building, vehicular and pedestrian traffic may be carried on the Green Area;
 - (ii) on or before the 31st day of December 2022 or such other date as may be approved by the Director, at his own expense and to the satisfaction of the Director, surface, kerb and channel the Green Area and provide the same with such gullies, sewers, drains, fire hydrants with pipes connected to water mains, street lights, traffic signs, street furniture and road markings as the Director may require; and
 - (iii) maintain at his own expense the Green Area together with the Structures and all structures, surfaces, gullies, sewers, drains, fire hydrants, services, street lights, traffic signs, street furniture, road markings and plant constructed, installed and provided thereon or therein to the satisfaction of the Director until such time as possession of the Green Area has been delivered in accordance with Special Condition No. (3) hereof.
- (b) In the event of the non-fulfilment of the Purchaser's obligations under sub-clause (a) of this Special Condition by the date specified therein or such other date as may be approved by the Director, the Government may carry out the necessary works at the cost of the Purchaser who shall pay to the Government on demand a sum equal to the cost thereof, such sum to be determined by the Director whose determination shall be final and shall be binding upon the Purchaser.
- (c) The Government shall have no liability in respect of any loss, damage, nuisance or disturbance whatsoever caused to or suffered by the Purchaser or any other person whether arising out of or incidental to the fulfilment of the Purchaser's obligations under sub-clause (a) of this Special Condition or the exercise of the rights by the Government under sub-clause (b) of this Special Condition or otherwise, and no claim whatsoever shall be made against the Government by the Purchaser in respect of any such loss, damage, nuisance or disturbance.

Special Condition No. (3) stipulates that:-

For the purpose only of carrying out the necessary works specified in Special Condition No. (2) hereof, the Purchaser shall on the date of this Agreement be granted possession of the Green Area. The Green Area shall be re-delivered to the Government on demand and in any

event shall be deemed to have been re-delivered to the Government by the Purchaser on the date of a letter from the Director indicating that these Conditions have been complied with to his satisfaction. The Purchaser shall at all reasonable times while he is in possession of the Green Area allow free access over and along the Green Area for all Government and public vehicular and pedestrian traffic and shall ensure that such access shall not be interfered with or obstructed by the carrying out of the works whether under Special Condition No. (2) hereof or otherwise.

Special Condition No. (4) stipulates that:-

The Purchaser shall not without the prior written consent of the Director use the Green Area for the purpose of storage or for the erection of any temporary structure or for any purposes other than the carrying out of the works specified in Special Condition No. (2) hereof.

Special Condition No. (5) stipulates that:-

- (a) The Purchaser shall at all reasonable times while he is in the possession of the Green Area:
 - (i) permit the Government, the Director and his officers, contractors and agents and any persons authorized by the Director the right of ingress, egress and regress to, from and through the lot and the Green Area for the purpose of inspecting, checking and supervising any works to be carried out in compliance with Special Condition No. (2)(a) hereof and the carrying out, inspecting, checking and supervising of the works under Special Condition No. (2)(b) hereof and any other works which the Director may consider necessary in the Green Area;
 - (ii) permit the Government and the relevant public utility companies authorized by the Government the right of ingress, egress and regress to, from and through the lot and the Green Area as the Government or the relevant public utility companies may require for the purpose of any works to be carried out in, upon or under the Green Area or any adjoining land including but not limited to the laying and subsequent maintenance of all pipes, wire, conduits, cable-ducts and other conducting media and ancillary equipment necessary for the provision of telephone, electricity, gas (if any) and other services intended to serve the lot or any adjoining or neighbouring land or premises, and the Purchaser shall co-operate fully with the Government and also with the relevant public utility companies duly authorized by the Government on all matters relating to any of the aforesaid works to be carried out within the Green Area; and
 - (iii) permit the officers of the Water Authority and such other persons as may be authorized by them the right of ingress, egress and regress to, from and through the lot and the Green Area as the officers of the Water Authority or such authorized persons may require for the purpose of carrying out any works in relation to the operation, maintenance, repairing, replacement and alteration of any other waterworks installations within the Green Area.
- (b) The Government, the Director and his officers, contractors and agents and any persons or public utility companies duly authorized under sub-clause (a) of this Special Condition shall have no liability in respect of any loss, damage, nuisance or disturbance whatsoever caused to or suffered by the Purchaser or any person arising out of or incidental to the exercise of the rights by the Government, the Director and his officers, contractors and agents and any persons or public utility companies duly authorized under sub-clause (a) of this Special Condition.

INFORMATION ON PUBLIC FACILITIES AND PUBLIC OPEN SPACES

公共設施及公眾休憩用地的資料

(2) Provisions of the Deed of Mutual Covenant

Clause 37 stipulates that :-

In addition to the other powers expressly provided in this Deed, the Manager shall have authority to do all such acts and things as may be necessary or expedient for or in connection with the Lot and the Development and the management thereof for and on behalf of all Owners including in particular but without in any way limiting the generality of the foregoing:

- (ac) To have the sole right to represent all the Owners in all matters and dealings with the Government or any statutory body or any utility or other competent authority or any other person whomsoever in any way touching or concerning the Lot and the Development as a whole or the Common Areas and Facilities or the Green Area and the Green Area Structures (until possession of which is re-delivered to the Government) with power to bind all Owners as to any policy adopted or decision reached or action taken in relation to any such dealings;
- (az) To repair, maintain and upkeep the Green Area together with the Green Area Structures (until possession of which is re-delivered to the Government) and all structures, surfaces, gullies, sewers, drains, fire hydrants, services, street lights, traffic signs, street furniture, road markings and plants constructed, installed and provided thereon or therein in good repair and condition and to the satisfaction of the Director of Lands before the Green Area has been re-delivered to the Government;
- (bf) To manage and maintain for and on behalf of the Owners the land, areas, structures, facilities or drains or channels whether within or outside (if required by the Government) the Lot, the construction of which is the liability and/or responsibility of the First Owner and, for the purpose of this sub-clause, such management and maintenance shall include the Green Area and the Green Area Structures up to the time at which possession thereof is re-delivered to the Government in accordance with the terms of the Conditions.

Clause 36 of the Third Schedule stipulates that :-

The Owners shall at their own expenses in the proportion of the number of Undivided Shares (excluding the Undivided Shares allocated to the Common Areas and Facilities) allotted to their respective Units maintain the Green Area and the Green Area Structures (until possession of which is re-delivered to the Government) and to carry out such works thereon and thereto to the satisfaction of the Director of Lands and in observance and compliance with Special Condition Nos.(2) to (5) and any other provisions of the Conditions.

(3) The general public has the right to use those facilities or open space (if any) mentioned above in accordance with the Land Grant.

2. The Green Hatched Black Area as referred to in Special Condition No. (37) of the Land Grant

(1) Provisions of the Land Grant

Special Condition No. (37) stipulates that:-

- (a) The Purchaser shall at his own expense carry out and complete to the satisfaction of the Director such geotechnical investigations and such slope treatment, landslide preventive, mitigation and remedial works on the area shown coloured green hatched black on the plan annexed hereto (hereinafter referred to as "the Green Hatched Black Area") as the Director in his absolute discretion may require and shall, at all times during the term hereby agreed to be granted, at his own expense, maintain in good and substantial repair and condition to the satisfaction of the Director the Green Hatched Black Area including all land, slope treatment works, earth-retaining structures, drainage and any other works therein and thereon. In the event that any landslip, subsidence or falling away occurs within the Green Hatched Black Area at any time during the term hereby agreed to be granted, the Purchaser shall at his own expense reinstate and make good the same to the satisfaction of the Director together with any adjacent or adjoining areas which, in the opinion of the Director (whose opinion shall be final and binding on the Purchaser), have also been affected. The Purchaser shall at all times indemnify and keep indemnified the Government, its agents and contractors against all liabilities, losses, charges, demands, actions, claims, proceedings, costs, damages and expenses whatsoever incurred by reason of such landslip, subsidence or falling away. The Purchaser shall ensure at all times that there shall be no illegal excavation or dumping on the Green Hatched Black Area and, subject to the prior written approval of the Director, the Purchaser may erect fences or other barriers for the prevention of such illegal excavation or dumping. In addition to any other rights or remedies the Director may have in respect of any breach of these Conditions, the Director may at any time by notice in writing call upon the Purchaser to carry out such geotechnical investigations, slope treatment, landslip preventive, mitigation and remedial works and to maintain, reinstate and make good any land, structure or works affected by such landslip, subsidence or falling away, and if the Purchaser shall neglect or fail to comply with such notice to the satisfaction of the Director within the period specified therein, the Director may, after the expiry of such period, execute and carry out the required works and the Purchaser shall on demand repay to the Government the cost thereof.
- (b) Notwithstanding sub-clause (a) of this Special Condition, the obligations and rights of the Purchaser in respect of the Green Hatched Black Area or any part thereof under this Special Condition shall absolutely determine upon the Government giving to the Purchaser notice to that effect, and no claim whatsoever shall be made against the Government or the Director or his authorized officer by the Purchaser in respect of any loss, damage or disturbance suffered or any expense incurred as a result of such determination. However, such determination shall be without prejudice to any rights or remedies of the Government in respect of any antecedent breach, non-performance or non-observance of sub-clause (a) of this Special Condition.
- (2) Provisions of the Deed of Mutual Covenant

Clause 37 stipulates that :-

In addition to the other powers expressly provided in this Deed, the Manager shall have authority to do all such acts and things as may be necessary or expedient for or in connection with the Lot and the Development and the management thereof for and on behalf of all Owners including in particular but without in any way limiting the generality of the foregoing:-

INFORMATION ON PUBLIC FACILITIES AND PUBLIC OPEN SPACES 公共設施及公眾休憩用地的資料

(bh) Pursuant to Special Condition No.(37)(a) of the Conditions and until the determination of the Owners' obligation in accordance with Special Condition No.(37)(b) of the Conditions, to maintain in good and substantial repair and condition to the satisfaction of the Director of Lands the Green Hatched Black Area including all land, slope treatment works, earth-retaining structures, drainage and other works therein and thereon, and in the event that the Director of Lands shall by notice in writing call upon the Owners to carry out such geotechnical investigations, slope treatment, landslip preventive practice, mitigation and remedial works and to maintain, reinstate and make good any land, structure or works affected by such landslip, subsidence or falling away to the satisfaction of the Director of Lands.

Clause 48 of the Third Schedule stipulates that :-

The Owners shall until the determination of the Owners' obligation in accordance with Special Condition No.(37)(b) of the Conditions at all times and at their own expense maintain in good and substantial repair and condition to the satisfaction of the Director of Lands the Green Hatched Black Area including all land, slope treatment works, earth-retaining structures, drainage and any other works therein and thereon, and in the event that the Director of Lands shall by notice in writing call upon the Owners, the Owners shall carry out such geotechnical investigations, slope treatment, landslip preventive practice, mitigation and remedial works and shall maintain, reinstate and make good any land, structure or works affected by such landslip, subsidence or falling away to the satisfaction of the Director of Lands.

- (3) The general public has the right to use those facilities or open space (if any) mentioned above in accordance with the Land Grant.
- B. Facilities that are required under the Land Grant to be managed, operated or maintained for public use at the expense of the owners of the residential properties in the Development
 - 1. Please refer to paragraphs A1 and A2 above.
 - 2. The facilities or open spaces (if any) mentioned in paragraphs A1 and A2 above are required to be managed, operated or maintained at the expense of the owners of the residential properties in the Development, and those owners are required to meet a proportion of the expense of the managing, operating or maintaining those facilities or open spaces (if any) through the management expenses apportioned to the residential properties concerned.
- C. Size of any open space that is required under the Land Grant to be managed, operated or maintained for public use at the expense of the owners of the residential properties in the Development

Not Applicable.

D. Any part of the land (on which the Development is situated) that is dedicated to the public for the purposes of regulation 22(1) of the Building (Planning) Regulations (Cap. 123 sub. Leg. F)

Not Applicable.

Notes:

- The term "Director" in the Land Grant means "the Director of Lands", unless otherwise specified.
- 2. The term "Purchaser" in the Land Grant means "the Grantee", unless otherwise specified.
- 3. The term "Conditions" in the Deed of Mutual Covenant means "the Land Grant", unless otherwise specified.

INFORMATION ON PUBLIC FACILITIES AND PUBLIC OPEN SPACES

公共設施及公眾休憩用地的資料

A. 批地文件規定須興建並提供予政府或供公眾使用的設施

- 1. 批地文件特別條件第(2)、(3)、(4)及(5)條所指之「綠色範圍」及「該等構築物」
 - (1) 批地文件的條款

特別條件第(2)條規定:-

- (a) 買家須:
 - (i) 於2022年12月31日或之前或其他經署長批准的日期,自費以署長批准的方式、材料、標準、水準、定線及設計進行下列工程,達致署長在各方面滿意:
 - 1. 鋪設及平整在批地文件附錄圖則上以綠色顯示之若干未來公共道路部份(**「綠色 範圍」**);及
 - 2. 提供及興建橋樑、隧道、高架道路、地下通道、溝渠、高架橋、行車天橋、行人路、 道路或署長全權酌情要求的其他構築物(**「該等構築物」**)

致使建造、車輛及行人交通可於綠色範圍上通行;

- (ii) 於2022年12月31日或之前或其他經署長批准的日期,自費在綠色範圍鋪設路面、建造路緣及渠道並為其提供署長要求的溝渠、污水渠、排水渠、消防栓連接駁總水管的水管、街燈、交通標誌、街道設施及道路標記,以達致署長滿意;及
- (iii) 自費保養綠色範圍,連同該等構築物及所有在該範圍之上或之內興建、設置及提供的構築物、表面、溝渠、污水渠、排水渠、消防栓、服務、街燈、交通標誌、街道設施、道路標記及植物,以達致署長滿意,直至按特別條件第(3)條交還綠色範圍的管有權為止。
- (b) 倘若買家沒有於本特別條件(a)分條所述的指定日期或其他經署長批准的日期內履行該分條 訂明的責任,政府可進行必要的工程,並由買家承擔該等費用。買家須應要求向政府償還該 工程的費用,金額將由署長決定,而其決定將為最終決定並對買家具有約束力。
- (c) 政府對買家或任何其他人士就買家履行本特別條件(a)分條的責任或政府行使本特別條件(b) 分條的權利或其他權利所產生或附帶產生而造成或蒙受的任何損失、損害、滋擾或干擾或其他情況毋須承擔任何責任,以及買家無權就任何上述損失、損害、滋擾或干擾向政府提出索償。

特別條件第(3)條規定:-

僅為了按特別條件第(2)條進行必要工程,買家在本協議之日獲授予綠色範圍的管有權。綠色範圍須在政府要求時交還予政府,而於任何情況下,倘若署長發信表示其滿意接受此等條件已經履行,則綠色範圍於發信日期即被視作已由買家交還予政府。買家管有綠色範圍期間,須於所有合理時間允許所有政府及公眾車輛及行人交通自由及不受阻礙通行及往來綠色範圍,並須確保通行不受工程干擾或妨礙(無論是否按特別條件第(2)條或其他進行的工程)。

特別條件第(4)條規定:-

除非獲得署長事先書面同意,買家不得使用綠色範圍存放物品或搭建任何臨時構築物,又或作進行特別條件第(2)條指定工程以外的用途。

特別條件第(5)條規定:-

- (a) 買家管有綠色範圍期間,須於所有合理時間:
 - (i) 允許政府、署長及其人員、承辦商及代理人及署長授權的任何人士有權進出、返回及通 過該地段及綠色範圍,以視察、檢查及監督遵照特別條件第(2)(a)條進行的任何工程, 並且進行、視察、檢查及監督按特別條件第(2)(b)條進行的工程以及綠色範圍內署長 認為必要的其他工程;

- (ii) 允許政府及政府授權的相關公用事業公司有權按需要進出、返回及通過該地段及綠色範圍,以於綠色範圍之內、之上或之下或任何毗連土地進行任何工程,包括但不限於鋪設及其後維修所有必要水管、電線、管道、電線槽及其他導體和輔助設備,藉此提供擬供該地段或任何毗連或毗鄰土地或樓宇使用的電話、電力、氣體(如有)及其他服務。買家須與政府及政府妥為授權的相關公用事業公司全面合作,以處理關乎上述擬於綠色範圍內進行的工程之所有事宜;及
- (iii) 允許水務監督人員及其授權之其他人士有權按需要進出、返回及通過該地段及綠色範圍, 以進行任何關於運作、保養、維修、更換及變更綠色範圍內任何其他水務裝置的工程。
- (b) 政府、署長及其人員、承辦商及代理人和其他獲本特別條件(a)分條獲妥為授權的人士或公用事業公司,毋須為政府、署長及其人員、承辦商及代理人和其他獲本特別條件(a)分條獲妥為授權的人士或公用事業公司因行使其權利而引起或附帶引起而令買方或任何其他人士造成或蒙受的任何損失、損害、滋擾或干擾承擔任何責任。
- (2) 公契的條款

第37條規定:-

除本契約明確訂立之其他權力外,管理人亦有權鑒於或因應該地段及發展項目代表所有業主和該處之管理事務進行所有必要或恰當的行為及事項。茲毋損前文之一般規定,管理人之權力包括下列各項:

- (ac) 有獨有權代表所有業主與政府、任何法定機關、任何公用事業公司、其他主管當局或 任何其他個人交涉,以處理所有有關或關乎該地段及發展項目整體、公用地方及設施或 綠色範圍及綠色範圍構築物(直至交還該管有權予政府)的事宜,並有權就與該等交涉 有關的任何已採納的政策、已達成的決定或已採取的行動約束所有業主;
- (az) 綠色範圍交還予政府前,管理人有權維修、保養及保持綠色範圍連同綠色範圍構築物(直至交還該管有權予政府),及在該範圍之上或之內興建、設置及提供的所有構築物、表面、溝渠、污水渠、排水渠、消防栓、服務、街燈、交通標誌、街道設施、道路標記及植物,於修繕妥當及良好的狀況,以達致署長滿意;
- (bf) 代表業主管理和維修位於該地段內或外(如政府要求)而第一業主有責任興建及/或應負責 興建的土地、區域、構築物、設施或排水渠或渠道;就本特別條款而言,該等管理和 維修包括綠色範圍及綠色範圍構築物,直至根據批地文件的條款交還管有權予政府。

第三附錄第36條規定:-

業主須自費按照分配予各單位的不分割份數數目(不包括分配予公用地方及設施的不分割份數)的比例,以維持綠色範圍及綠色範圍構築物(直至管有權交還予政府),並在此等範圍以上或對此等範圍進行有關工程,以在各方面達致署長滿意及遵守並遵從特別條件第(2)至(5)條及批地條件的任何其他條文。

(3) 公眾有權按照批地文件使用上述之設施或休憩用地(如有)。

2. 批地文件特別條件第(37)條所指之綠色間黑斜線範圍

(1) 批地文件的條款

特別條件第(37)條規定:-

INFORMATION ON PUBLIC FACILITIES AND PUBLIC OPEN SPACES

公共設施及公眾休憩用地的資料

- (a) 買家必須按署長絕對酌情決定的要求,自費在批地文件附錄圖則上以綠色間黑斜線顯示的 範圍(「綠色間黑斜線範圍」),進行與完成土力工程勘察、斜坡處理、 防止山泥傾瀉、緩解及補救工程,以達致署長滿意及必須在批地年期的 期間內任何時候自費保養綠色間黑斜線範圍,使其處於修繕妥當及良好的狀況, 以達致署長滿意,包括一切土地、斜坡處理工程、護土構築物、排水渠及在綠色間黑斜線 範圍之內及之上的任何其他工程。如於批地年期的期間內任何時候綠色間黑斜線範圍內 發生任何山泥傾瀉、土地下陷或泥土剝落的情況,買家須自費還原及修復該綠色間黑斜線 範圍以及署長認為(以其看法為最終看法並對買家具約束力)與任何該等地區毗連或毗鄰 亦受影響範圍,以達致署長滿意。買家須就上述山泥傾瀉、土地下陷或泥土剝落而招致的 一切責任、損失、收費、要求、訴訟、申索、司法程序、費用、損害和開支,對政府、其代 理人及承建商作出彌償。買家須確保任何時候在綠色間黑斜線範圍內不得有任何非法挖掘 或棄置垃圾。在署長的事先書面批准下,買家可搭建圍欄或其他障礙物,以防止非法挖掘或 棄置垃圾。除署長享有就違反批地文件條件具有任何其他權利或補償外,署長可在任何時候 以書面通知要求買家進行上述土力工程勘測、斜坡處理、防止山泥傾瀉、緩解及補救工程並 保養、還原及修復受到上述山泥傾瀉、土地下陷或泥土剝落影響的任何土地、構築物或 工程。如買家忽略或未能於通知所述期限內遵從該等通知以達致署長滿意,署長可於該等期 限屆滿後執行及進行所需工程,而買家須應要求向政府支付有關費用。
- (b) 儘管本特別條件(a)分條另有規定,買家按本特別條件就綠色間黑斜線範圍或其任何部分的 責任及權利將於政府向買家給予相關通知時完全終止。買家不能對有關終止產生的任何 損失、損害、滋擾或侵擾或招致的任何開支向政府、署長或其授權的人員索取賠償。但是, 該終止將不影響政府就任何先前違反、不履行或不遵守本特別條件(a)分條的任何權利或 補償。
- (2) 公契的條款

第37條規定:-

除本契約明確訂立之其他權力外,管理人亦有權鑒於或因應該地段及發展項目代表所有業主和 該處之管理事務進行所有必要或恰當的行為及事項。茲毋損前文之一般規定,管理人之權力包括 下列各項:

(bh) 按批地文件特別條件第(37)(a)條及直至按批地文件特別條件第(37)(b)條決定業主責任前,保養綠色間黑斜線範圍,使其處於修繕妥當及良好的狀況,以達致署長滿意,包括一切土地、斜坡處理工程、護土構築物、排水渠及在綠色間黑斜線範圍之內及之上的任何其他工程。在地政總署署長以書面通知要求業主時進行有關土力工程勘測、斜坡處理、防止山泥傾瀉、緩解及補救工程並保養、還原及修復受到上述山泥傾瀉、土地下陷或泥土剝落影響的任何土地、構築物或工程,以達致署長滿意。

第三附錄第48條規定:-

直至按批地文件特別條件第(37)(b)條決定業主責任前,業主須在任何時間自費保養綠色間黑斜線範圍,使其處於修繕妥當及良好的狀況,以達致署長滿意,包括一切土地、斜坡處理工程、護土構築物、排水渠及在綠色間黑斜線範圍之內及之上的任何其他工程。倘若地政總署長以書面通知要求業主,業主須進行上述土力工程勘測、斜坡處理、防止山泥傾瀉實行、緩解及補救工程並保養、還原及修復受到上述山泥傾瀉、土地下陷或泥土剝落影響的任何土地、構築物或工程,以達致署長滿意。

(3) 公眾有權按照批地文件使用上述之設施或休憩用地(如有)。

- B. 批地文件規定須由發展項目中的住宅物業的擁有人出資管理、營運或維持以供公眾使用的設施
 - 1. 請參閱上述A1及A2段。
 - 2. 上述A1及A2段所述之設施或休憩用地(如有)按規定須由發展項目中的住宅物業的擁有人出資管理、營運或維持,及該等擁有人按規定須以由有關住宅物業分攤的管理開支,應付管理、營運或維持該等設施或休憩用地(如有)的部分開支。
- C. 批地文件規定須由發展項目中的住宅物業的擁有人出資管理、營運或維持以供公眾使用的任何休憩 用地的大小

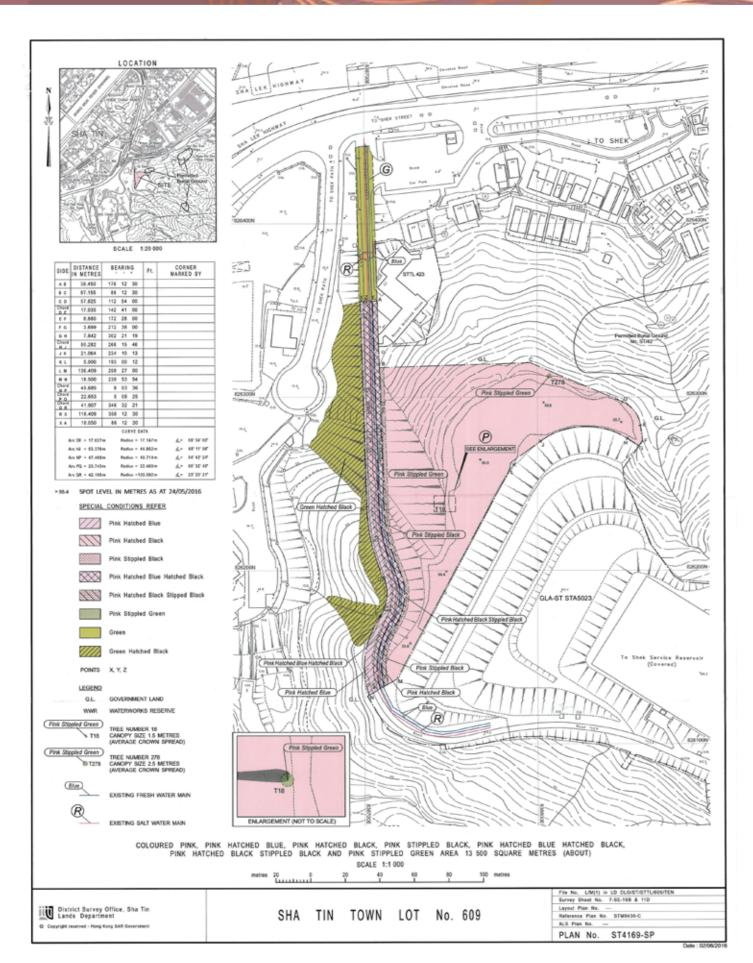
不適用。

D. 發展項目所位於的土地中為施行《建築物(規劃)規例》(第123章,附屬法例F)第22(1)條而撥供公眾 用途的任何部份

不適用。

- 1. 除非另有指明,批地文件所載的「署長」指「地政總署署長」。
- 2. 除非另有指明,批地文件所載的「買家」指「承授人」。
- 3. 除非另有指明,公契所載的「租契」指「批地文件」。

INFORMATION ON PUBLIC FACILITIES AND PUBLIC OPEN SPACES 公共設施及公眾休憩用地的資料



Legend 圖例

- ZZZ Pink Hatched Blue 粉紅色間藍斜線
- No Pink Hatched Black 粉紅色間黑斜線
- Pink Stippled Black 粉紅色綴黑點
- Nink Hatched Blue Hatched Black 粉紅色間藍斜線間黑斜線
- Pink Hatched Black Stippled Black 粉紅色間黑斜線綴黑點
- IIIII Pink Stippled Green 粉紅色綴綠點
- Green 綠色
- Creen Hatched Black 綠色間黑斜線
- Blue Line 藍色線
- --- Red Line 紅色線

Notes:

- 1. This plan is extracted from the plan annexed to the Land Grant.
- 2. The portions indicated Pink Hatched Blue, Pink Hatched Black, Pink Stippled Black, Pink Hatched Blue Hatched Black, Pink Hatched Black Stippled Black and Pink Stippled Green and the Blue Line and Red Line shown on this plan do not form parts of those facilities referred to in the part of "Information on Public Facilities and Public Open Space".

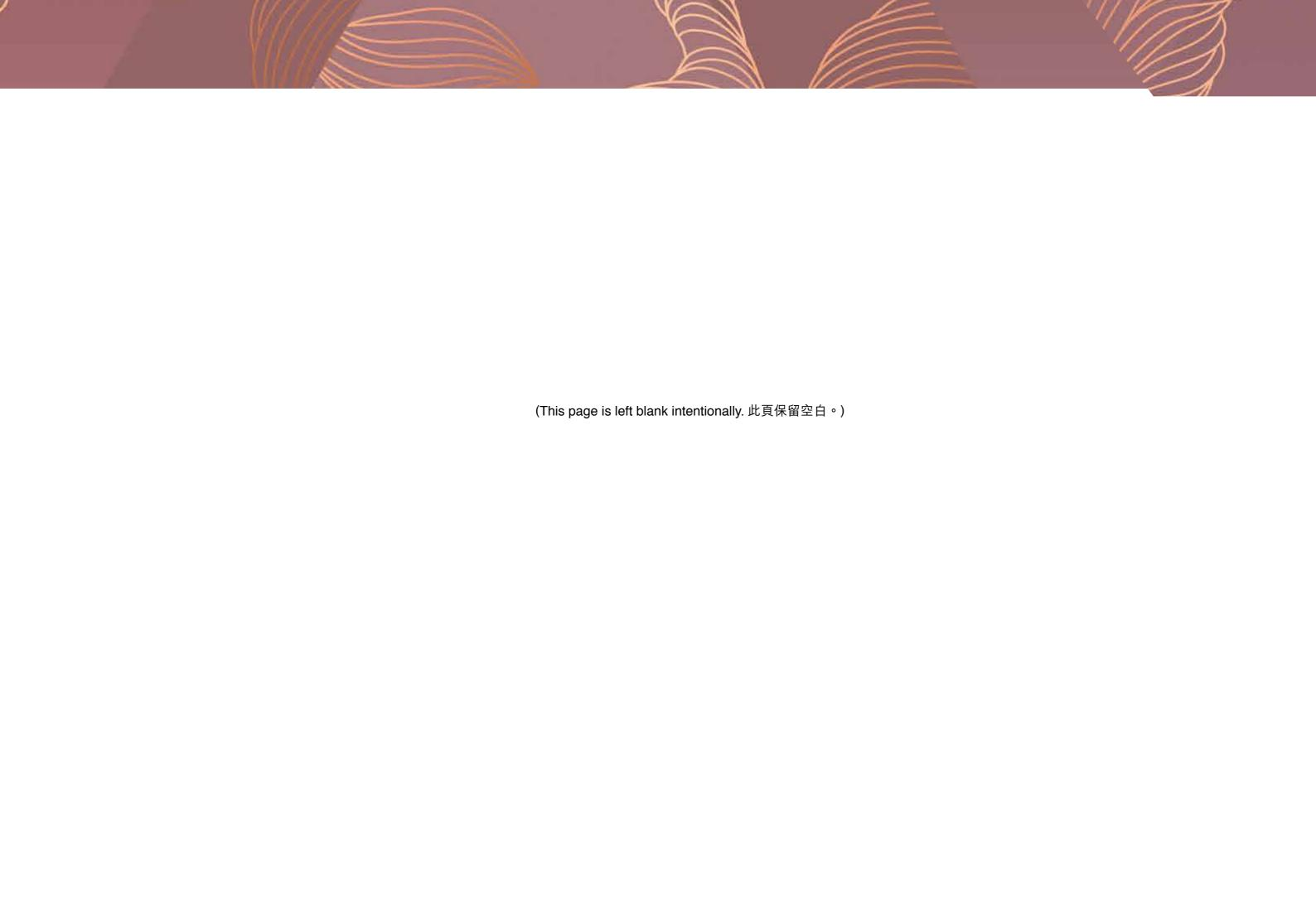
- 1. 此圖摘錄自附於批地文件的圖則。
- 2. 在此圖上顯示為粉紅色間藍斜線、粉紅色間黑斜線、粉紅色加黑點、粉紅色間藍斜線間黑斜線、粉紅色間黑斜線加黑點及粉紅色加綠點的部分及藍色線與紅色線並不構成此「公共設施及公眾休憩用地的資料」所指的公共設施。

WARNING TO PURCHASERS

對買方的警告

- (a) The purchaser is recommended to instruct a separate firm of solicitors (other than that acting for the owner) to act for the purchaser in relation to the transaction.
- (b) If the purchaser instructs such separate firm of solicitors to act for the purchaser in relation to the transaction, that firm will be able to give independent advice to the purchaser.
- (c) If the purchaser instructs the firm of solicitors acting for the owner to act for the purchaser as well, and a conflict of interest arises between the owner and the purchaser,
 - (i) that firm may not be able to protect the purchaser's interests; and
 - (ii) the purchaser may have to instruct a separate firm of solicitors; and
 - (iii) in the case of paragraph (c)(ii), the total solicitors' fees payable by the purchaser may be higher than the fees that would have been payable if the purchaser had instructed a separate firm of solicitors in the first place.

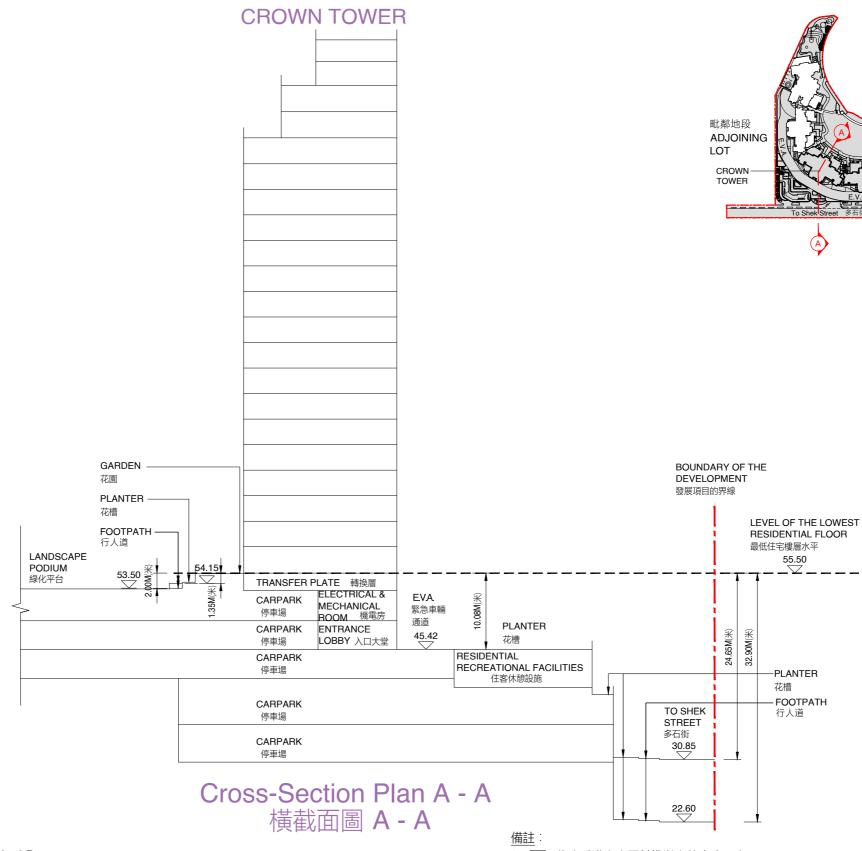
- (a) 現建議買方聘用一間獨立的律師事務所(代表擁有人行事者除外),以在交易中代表買方行事。
- (b) 如買方聘用上述的獨立的律師事務所,以在交易中代表買方行事,該律師事務所將會能夠向買方提供獨立意見。
- (c) 如買方聘用代表擁有人行事的律師事務所同時代表買方行事,而擁有人與買方之間出現利益衝突-
 - (i) 該律師事務所可能不能夠保障買方的利益;及
 - (ii) 買方可能要聘用一間獨立的律師事務所;及
 - (iii) 如屬(c)(ii)段的情況,買方須支付的律師費用總數,可能高於如買方自一開始即聘用一間獨立的律師事務所便須支付的費用。



CROSS-SECTION PLAN OF BUILDING IN THE PHASE

期數中的建築物的橫截面圖

UPPER ROOF FLOOR	上層天台
PLANT ROOM FLOOR	機電層
ROOF	天台
27/F RESIDENTIAL UNITS	27樓 住宅單位
26/F RESIDENTIAL UNITS	26樓 住宅單位
25/F RESIDENTIAL UNITS	25樓 住宅單位
23/F RESIDENTIAL UNITS	23樓 住宅單位
22/F RESIDENTIAL UNITS	22樓 住宅單位
21/F RESIDENTIAL UNITS	21樓 住宅單位
20/F RESIDENTIAL UNITS	20樓 住宅單位
19/F RESIDENTIAL UNITS	19樓 住宅單位
18/F RESIDENTIAL UNITS	18樓 住宅單位
17/F RESIDENTIAL UNITS	17樓 住宅單位
16/F RESIDENTIAL UNITS	16樓 住宅單位
15/F RESIDENTIAL UNITS	15樓 住宅單位
12/F RESIDENTIAL UNITS	12樓 住宅單位
11/F RESIDENTIAL UNITS	11樓 住宅單位
10/F RESIDENTIAL UNITS	10樓 住宅單位
9/F RESIDENTIAL UNITS	9樓 住宅單位
8/F RESIDENTIAL UNITS	8樓 住宅單位
7/F RESIDENTIAL UNITS	7樓 住宅單位
6/F RESIDENTIAL UNITS	6樓 住宅單位
TRANSFER PLATE	轉換層
5/F	5樓
3/F	3樓
2/F	2樓
1/F	1樓
G/F	地下



Notes:

- Denotes height (in metres) above the Hong Kong Principal Datum.
- 2. - Dotted line denotes the level of the lowest residential floor of the building of the Phase.
- 3. The part of To Shek Street adjacent to the building is 22.60 metres to 30.85 metres above the Hong Kong Principal Datum.
- 4. The part of Emergency Vehicular Access (E.V.A.) adjacent to the building is 45.42 metres above the Hong Kong Principal Datum.
- 5. The part of footpath adjacent to the building is 53.50 metres to 54.15 metres above the Hong Kong Principal Datum.

- 1. ▽ 代表香港主水平基準以上的高度(米)。
- 2.--- 虚線代表期數中建築物之最低住宅樓層水平。
- 3. 毗連建築物的一段多石街為香港主水平基準以上 22.60 米至 30.85 米。

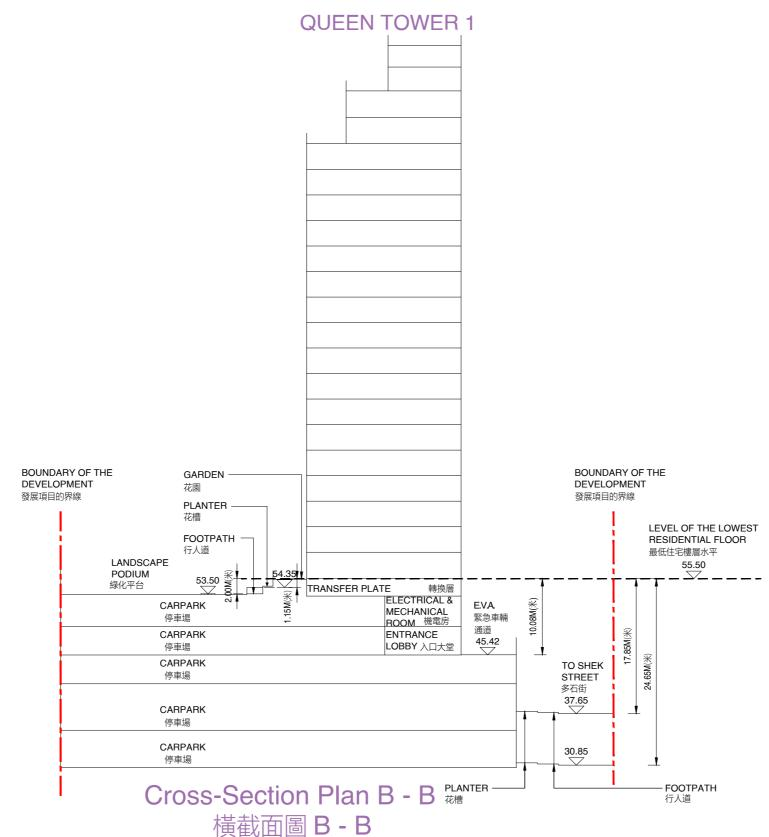
QUEEN KEY PLAN TOWER 1 指示圖

- QUEEN TOWER 2 毗鄰地段 ADJOINING LOT

- 4. 毗連建築物的一段緊急車輛通道為香港主水平基準以上 45.42 米。
- 5. 毗連建築物的一段行人道為香港主水平基準以上 53.50 米至 54.15 米。

CROSS-SECTION PLAN OF BUILDING IN THE PHASE 期數中的建築物的橫截面圖

LIDDI	ER ROOF ELOOR	上層天台
	ER ROOF FLOOR	機電層
ROO		
27/F	RESIDENTIAL UNITS	27樓 住宅單位
26/F	RESIDENTIAL UNITS	26樓 住宅單位
25/F	RESIDENTIAL UNITS	25樓 住宅單位
23/F	RESIDENTIAL UNITS	23樓 住宅單位
22/F	RESIDENTIAL UNITS	22樓 住宅單位
21/F	RESIDENTIAL UNITS	21樓 住宅單位
20/F	RESIDENTIAL UNITS	20樓 住宅單位
19/F	RESIDENTIAL UNITS	19樓 住宅單位
18/F	RESIDENTIAL UNITS	18樓 住宅單位
17/F	RESIDENTIAL UNITS	17樓 住宅單位
16/F	RESIDENTIAL UNITS	16樓 住宅單位
15/F	RESIDENTIAL UNITS	15樓 住宅單位
12/F	RESIDENTIAL UNITS	12樓 住宅單位
11/F	RESIDENTIAL UNITS	11樓 住宅單位
10/F	RESIDENTIAL UNITS	10樓 住宅單位
9/F	RESIDENTIAL UNITS	9樓 住宅單位
8/F	RESIDENTIAL UNITS	8樓 住宅單位
7/F	RESIDENTIAL UNITS	7樓 住宅單位
6/F	RESIDENTIAL UNITS	6樓 住宅單位
	TRANSFER PLATE	轉換層
5/F		5樓
3/F		3樓
2/F		2樓
		= IX
1/F		1樓
G/F		地下



Notes:

- Denotes height (in metres) above the Hong Kong Principal Datum.
- 2. - Dotted line denotes the level of the lowest residential floor of the building of the Phase.
- 3. The part of To Shek Street adjacent to the building is 30.85 metres to 37.65 metres above the Hong Kong Principal Datum.
- The part of Emergency Vehicular Access (E.V.A.) adjacent to the building is 45.42 metres above the Hong Kong Principal Datum.
- The part of footpath adjacent to the building is 53.50 metres to 54.35 metres above the Hong Kong Principal Datum. 5.

- 代表香港主水平基準以上的高度(米)
- 2.--- 虚線代表期數中建築物之最低住宅樓層水平。
- 3. 毗連建築物的一段多石街為香港主水平基準以上 30.85 米至 37.65 米。
- 4. 毗連建築物的一段緊急車輛通道為香港主水平基準以上 45.42 米。

毗鄰地段 **ADJOINING** LOT CROWN

5. 毗連建築物的一段行人道為香港主水平基準以上 53.50 米至 54.35 米。

QUEEN KEY PLAN TOWER 1 指示圖

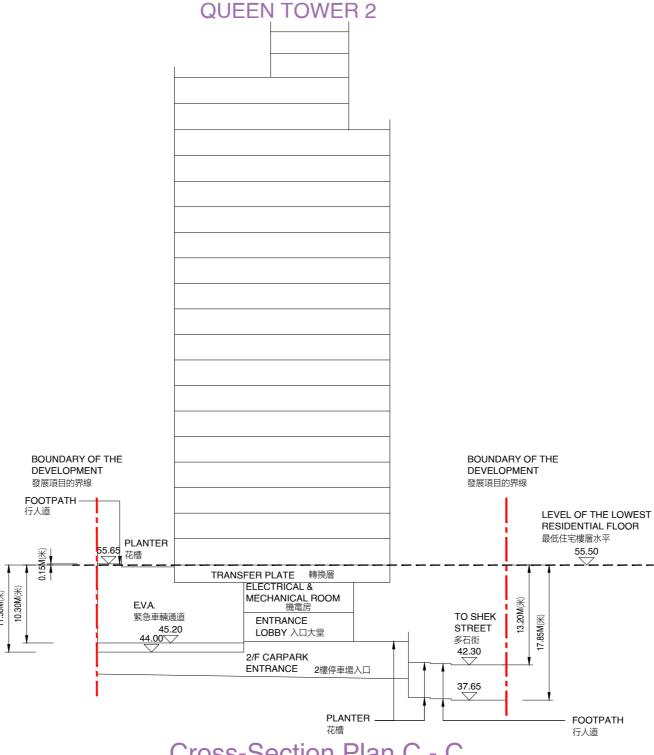
-QUEEN

毗鄰地段 ADJOINING LOT

CROSS-SECTION PLAN OF BUILDING IN THE PHASE

期數中的建築物的橫截面圖

UPPER ROOF FLOOR	上層天台		
PLANT ROOM FLOOR	機電層		
ROOF	天台		
27/F RESIDENTIAL UNITS	27樓 住宅單位		
26/F RESIDENTIAL UNITS	26樓 住宅單位		
25/F RESIDENTIAL UNITS	25樓 住宅單位		
23/F RESIDENTIAL UNITS	23樓 住宅單位		
22/F RESIDENTIAL UNITS	22樓 住宅單位		
21/F RESIDENTIAL UNITS	21樓 住宅單位		
20/F RESIDENTIAL UNITS	20樓 住宅單位		
19/F RESIDENTIAL UNITS	19樓 住宅單位		
18/F RESIDENTIAL UNITS	18樓 住宅單位		
17/F RESIDENTIAL UNITS	17樓 住宅單位		
16/F RESIDENTIAL UNITS	16樓 住宅單位		
15/F RESIDENTIAL UNITS	15樓 住宅單位		
12/F RESIDENTIAL UNITS	12樓 住宅單位		
11/F RESIDENTIAL UNITS	11樓 住宅單位		
10/F RESIDENTIAL UNITS	10樓 住宅單位		
9/F RESIDENTIAL UNITS	9樓 住宅單位		
8/F RESIDENTIAL UNITS	8樓 住宅單位		
7/F RESIDENTIAL UNITS	7樓 住宅單位		
6/F RESIDENTIAL UNITS	6樓 住宅單位		
TRANSFER PLATE	轉換層		
5/F	5樓		
3/F	3樓		
2/F	2樓		



Cross-Section Plan C - C

横截面圖 C - C

Notes:

- Denotes height (in metres) above the Hong Kong Principal Datum.
- 2. - Dotted line denotes the level of the lowest residential floor of the building of the Phase.
- The part of To Shek Street adjacent to the building is 37.65 metres to 42.30 metres above the Hong Kong Principal Datum.
- The part of Emergency Vehicular Access (E.V.A.) adjacent to the building is 44.00 metres to 45.20 metres above the Hong Kong Principal Datum.
- 5. The part of footpath adjacent to the building is 55.65 metres above the Hong Kong Principal Datum.

備註

- 1. ▽ 代表香港主水平基準以上的高度(米)。
- 2.--- 虚線代表期數中建築物之最低住宅樓層水平。
- 毗連建築物的一段多石街為香港主水平基準以上 37.65 米至 42.30 米。
- 4. 毗連建築物的一段緊急車輛通道為香港主水平基準以上 44.00 米至 45.20 米。

毗鄰地段 **ADJOINING** LOT CROWN

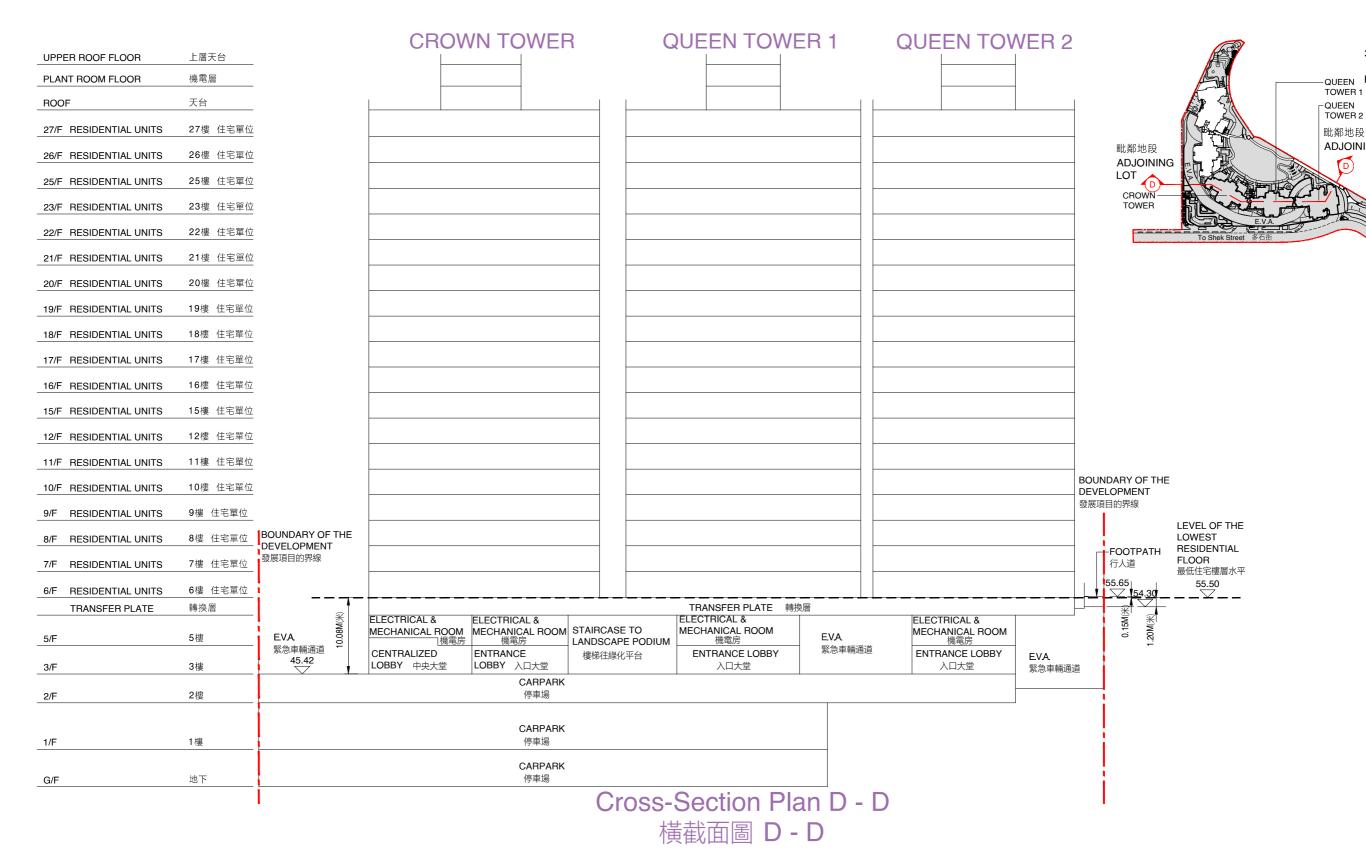
QUEEN KEY PLAN TOWER 1 指示圖

-QUEEN TOWER 2 毗鄰地段 ADJOINING LOT

5. 毗連建築物的一段行人道為香港主水平基準以上 55.65 米。

CROSS-SECTION PLAN OF BUILDING IN THE PHASE

期數中的建築物的橫截面圖



Notes:

- □ Denotes height (in metres) above the Hong Kong Principal Datum.
- 2. - Dotted line denotes the level of the lowest residential floor of the building of the Phase.
- The part of Emergency Vehicular Access (E.V.A.) adjacent to Crown Tower is 45.42 metres above the Hong Kong Principal Datum. 3.
- The part of footpath adjacent to Queen Tower 2 is 54.30 metres to 55.65 metres above the Hong Kong Principal Datum.

- 1. ▽ 代表香港主水平基準以上的高度(米)。
- 2.--- 虚線代表期數中建築物之最低住宅樓層水平。
- 毗連Crown Tower的一段緊急車輛通道為香港主水平基準以上 45.42 米。
- 毗連Queen Tower 2的一段行人道為香港主水平基準以上 54.30 米至 55.65 米。


KEY PLAN

TOWER 1 指示圖

ADJOINING LOT


TOWER 2

CROWN TOWER

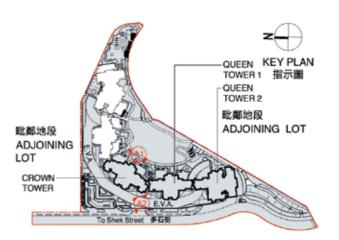


ELEVATION A1 立面圖 A1

CROWN TOWER



ELEVATION A2 立面圖 A2




Authorized Person for the Phase certified that the elevations shown on the plan:

- (a) are prepared on the basis of the approved building plans for the Phase as of 20 May 2022; and
- (b) are in general accordance with the outward appearance of the Phase.

期數的認可人士證明本圖顯示的立面:


- (a) 以2022年5月20日的情況為準的期數的經批准的建築圖則為基礎擬備;及
- (b) 大致上與期數的外觀一致。

CROWN TOWER

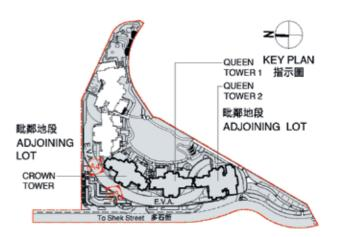


ELEVATION A3 立面圖 A3

CROWN TOWER



ELEVATION A4 立面圖 A4




Authorized Person for the Phase certified that the elevations shown on the plan:

- (a) are prepared on the basis of the approved building plans for the Phase as of 20 May 2022; and
- (b) are in general accordance with the outward appearance of the Phase.


期數的認可人士證明本圖顯示的立面

- (a) 以2022年5月20日的情況為準的期數的經批准的建築圖則為基礎擬備;及
- (b) 大致上與期數的外觀一致。

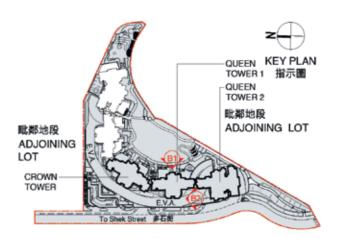


ELEVATION B1 立面圖 B1

QUEEN TOWER 1



ELEVATION B2 立面圖 B2




Authorized Person for the Phase certified that the elevations shown on the plan:

- (a) are prepared on the basis of the approved building plans for the Phase as of 20 May 2022; and
- (b) are in general accordance with the outward appearance of the Phase.


期數的認可人士證明本圖顯示的立面:

- (a) 以2022年5月20日的情況為準的期數的經批准的建築圖則為基礎擬備;及
- (b) 大致上與期數的外觀一致。

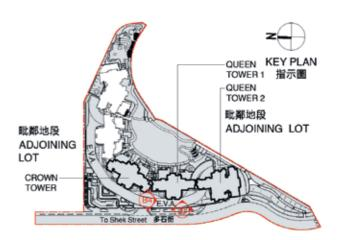


ELEVATION B3 立面圖 B3

QUEEN TOWER 1



ELEVATION B4 立面圖 B4




Authorized Person for the Phase certified that the elevations shown on the plan:

- (a) are prepared on the basis of the approved building plans for the Phase as of 20 May 2022; and
- (b) are in general accordance with the outward appearance of the Phase.

期數的認可人士證明本圖顯示的立面

- (a) 以2022年5月20日的情況為準的期數的經批准的建築圖則為基礎擬備;及
- (b) 大致上與期數的外觀一致。

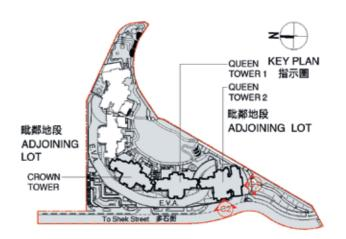


ELEVATION C1 立面圖 C1

QUEEN TOWER 2



ELEVATION C2 立面圖 C2




Authorized Person for the Phase certified that the elevations shown on the plan:

- (a) are prepared on the basis of the approved building plans for the Phase as of 20 May 2022; and
- (b) are in general accordance with the outward appearance of the Phase.

期數的認可人士證明本圖顯示的立面:

- (a) 以2022年5月20日的情況為準的期數的經批准的建築圖則為基礎擬備;及
- (b) 大致上與期數的外觀一致。

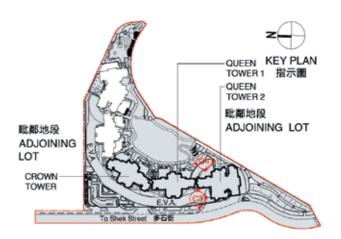


ELEVATION C3 立面圖 C3

QUEEN TOWER 2



ELEVATION C4 立面圖 C4



Authorized Person for the Phase certified that the elevations shown on the plan:

- (a) are prepared on the basis of the approved building plans for the Phase as of 20 May 2022; and
- (b) are in general accordance with the outward appearance of the Phase.

期數的認可人士證明本圖顯示的立面

- (a) 以2022年5月20日的情況為準的期數的經批准的建築圖則為基礎擬備;及
- (b) 大致上與期數的外觀一致。

INFORMATION ON COMMON FACILITIES IN THE PHASE 期數中的公用設施的資料

		Covered 有蓋	Uncovered 露天	Total Area 總面積
Residents' Clubhouse (including any recreational facilities for residents' use)	sq. ft. 平方呎	19,497	3,099	22,596
住客會所(包括供住客使用的任何康樂設施)	sq. m. 平方米	1811.330	287.911	2099.241
Communal garden or play area for residents' use on the roof, or on any floor between the roof and the lowest residential floor, of a building in the Phase (whether known as a communal sky garden or otherwise)	sq. ft. 平方呎	3,976	45,155	49,131
位於期數中的建築物的天台或在天台和 最低一層住宅樓層之間的任何一層的、供住客使用的公用花園或遊樂地方 (不論是稱為公用空中花園或有其他名稱)	sq. m. 平方米	369.379	4195.014	4564.393
Communal garden or play area for residents' use below the lowest residential floor of a building in the Phase (whether known as a covered and landscaped play area or otherwise)	sq. ft. 平方呎	10,548	14,104	24,652
(Michiel Michiel as a sovice and landscaped play area of carlot mee)	sq. m. 平方米	979.952	1310.271	2290.223

1. Areas in square feet are converted at a rate of 1 square metre = 10.764 square feet, and rounded off to the nearest whole square foot, which may be slightly different from the area presented in square metres.

備註:

1. 以平方呎顯示之面積均依據1平方米 = 10.764平方呎換算,並以四捨五入至整數平方呎,與以平方米表述之面積可能有些微差異。

INSPECTION OF PLANS AND DEED OF MUTUAL COVENANT 閲覽圖則及公契

- 1. A copy of the outline zoning plan relating to the Development is available at www.ozp.tpb.gov.hk.
- 2. A copy of every deed of mutual covenant in respect of the residential property that has been executed is available for inspection at the place at which the residential property is offered to be sold.
- 3. The inspection is free of charge.

- 1. 備有關乎本發展項目的分區計劃大綱圖的文本供閲覽的互聯網網站的網址為www.ozp.tpb.gov.hk。
- 2. 關於住宅物業的每一已簽立的公契存放在住宅物業的售樓處,以供閱覽。
- 3. 無須為閲覽付費。

1. Exterior Finishes

<u> </u>	1. Exterior Finishes					
	Item			Description		
a.	External wall	Type of finishes	Residential Towers	Curtain wall, window wall, tiles, aluminium claddings, natural stone claddings, aluminium grille, stainless steel louvre, aluminium louvre, vertical greenery wall, metal grille and natural stone Curtain wall, tiles, aluminium claddings, natural stone claddings, aluminium grilles, aluminium louvre and paint		
b.	Window	Material of frame	Fluorocarbon c	oated aluminium frame		
		Material of glass	Living Room & Dining Room, Bedroom and Study Room	Insulated Glazing Unit (IGU) with low-e coating glass (except the following items 1. Windows adjacent to air-conditioner platform are Insulated Glazing Unit (IGU) with low-e coating acid etched glass for the following flats Queen Tower 1: Master Bedroom of Garden Suite B at 6/F, Villa B at 26/F and Penthouse B at 27/F; Master Bedroom of Flat C at 7/F-12/F, 15/F-23/F & 25/F Queen Tower 2: Master Bedroom of Flat A, Flat B, Flat D at 6/F; Master Bedroom of Flat A, Flat B, Flat D & Flat E at 7/F-12/F, 15/F-23/F & 25/F; Bedroom 4 & Master Bedroom of Queen Mansion at 26/F and Penthouse A at 27/F; Master Bedroom of Villa B at 26/F and Penthouse B at 27/F 2. Windows are tinted acid etched glass for the following flats Crown Tower: Master Bedroom of Garden Suite A & Garden Suite B at 6/F; Master Bedroom of Flat A & Flat C at 7/F-12/F, 15/F-23/F & 25/F; Master Bedroom at Villa A & Villa B at 26/F and Penthouse A & Penthouse B at 27/F Queen Tower 2: Master Bedroom of Villa B at 26/F and Penthouse B at 27/F) Master Bedroom of Villa B at 26/F and Penthouse B at 27/F)		
			Bathroom	Tinted acid etched glass		

1. 外部裝修物料

/П та	交 多 10/1	-1		4#4#
細巧	<u> </u>			抽処
a. 9	外牆	裝修物料的 類型	基座	玻璃幕牆、玻璃牆、瓦、鋁質覆蓋層板、天然石 覆蓋層板、鋁質格柵、不銹鋼百葉、鋁質百葉、 垂直綠化牆、金屬格柵及天然石
			住宅大廈	玻璃幕牆、瓦、鋁質覆蓋層板、天然石覆蓋層 板、鋁質格柵、鋁質百葉及油漆
b.	空	框的用料	氟化碳塗層鋁	質窗框
		玻璃的用料	客廳及飯廳、睡房及書房	雙層中空低輻射鍍膜玻璃 (除以下項目 1. 下列的單位連接冷氣機平台的窗採用雙層中空低輻射鍍膜酸蝕玻璃 Queen Tower 1: 6 樓的 Garden Suite B、26 樓的 Villa B 及27 樓的 Penthouse B 的主人睡房; 7 樓至 12 樓、15 樓至 23 樓及 25 樓的 C 單位的主人睡房 Queen Tower 2: 6 樓的 A 單位、C 單位及 D 單位的主人睡房; 7 樓至 12 樓、15 樓至 23 樓及 25 樓的 A 單位、B 單位、D 單位及 E 單位的主人睡房及; 26 樓的 Queen Mansion 及 27 樓的Penthouse A 的睡房 4 及主人睡房; 26 樓的 Villa B 及 27 樓的 Penthouse B 的主人睡房
				2. 下列的單位的窗採用有色酸蝕玻璃 <u>Crown Tower:</u> 6 樓的 Garden Suite A 及 Garden Suite B 的 主人睡房; 7 樓至 12 樓、15 樓至 23 樓及 25 樓的 A 單 位及 C 單位的主人睡房; 26 樓的 Villa A 及 Villa B 的主人睡房及 27 樓的 Penthouse A 及 Penthouse B 的主人睡房
			浴室	有色酸蝕玻璃

1. Exterior Finishes

1. Exterior Finishes					
	Item			Description	
b.	Window	Material of glass	Utility room	Tinted acid etched glass (except windows for the following flats are Insulated Glazing unit (IGU) with low-e coatings glass Crown Tower: Garden Suite A & Garden Suite B at 6/F; Flat A & Flat C at 7/F-12/F, 15/F-23/F & 25/F; Villa A & Villa B at 26/F; Penthouse A & Penthouse B at 27/F Queen Tower 1: Garden Suite A & Garden Suite B at 6/F; Flat A & Flat C at 7/F-12/F, 15/F-23/F & 25/F; Villa A & Villa B at 26/F; Penthouse A & Penthouse B at 27/F	
			Kitchen	Tinted glass (except windows for the following flats are Insulated Glazing unit (IGU) with low-e coatings glass Queen Tower 2: Flat B at 7/F-12/F, 15/F-23/F & 25/F)	
			Store Room	Tinted glass (except windows for the following flats are tinted acid etched glass Queen Tower 2: Penthouse A at 27/F)	

1. 外部裝修物料

紐	項			描述
b.	窗、玻璃的用料	工作間	有色酸蝕玻璃 (除下列的單位的窗採用雙層中空低輻射鍍膜玻璃 Crown Tower: 6 樓的 Garden Suite A 及 Garden Suite B; 7 樓至 12 樓、15 樓至 23 樓及 25 樓的 A 單位及 C 單位; 26 樓的 Villa A 及 Villa B; 27 樓的 Penthouse A 及 Penthouse B Queen Tower 1: 6 樓的 Garden Suite A 及 Garden Suite B; 7 樓至 12 樓、15 樓至 23 樓及 25 樓的 A 單位及 C 單位; 26 樓的 Villa A 及 Villa B; 27 樓的 Penthouse A 及 Penthouse B	
			儲物房	有色玻璃 (除下列的單位採用雙層中空低輻射鍍膜玻璃 Queen Tower 2: 7 樓至 12 樓、15 樓至 23 樓及 25 樓的 B 單位) 有色玻璃 (除下列的單位採用有色酸蝕玻璃 Queen Tower 2: 27 樓的 Penthouse A)

1. Exterior Finishes

	Item			Description		
C.	Bay window	Material of bay window	Not Applicab	le		
		Window sill finishes	Not Applicable			
d.	Planter	Type of finishes	Natural stone			
e.	Verandah or balcony	Type of finishes of balcony	Balcony	Installed with laminated tempered glass balustrade with aluminium capping		
			Floor	Natural stone		
			Wall	Aluminium claddings and natural stone claddings (except balconies for the following flats are finished with aluminium claddings, natural stone claddings and tiles Crown Tower: Flat B at 7/F-12/F, 15/F-23/F & 25/F Queen Tower 1: Flat B at 7/F-12/F, 15/F-23/F & 25/F Queen Tower 2: Flat D at 6/F; Flat E at 7/F-12/F, 15/F-23/F & 25/F)		
			Ceiling	Aluminium ceiling		
		Whether balcony is covered	Balcony is covered			
		Verandah	Not Applicab	le		
f.	Drying facilities for	Туре	Not Applicable			
	clothing	Material	Not Applicable			

1. 外部裝修物料

	細項			描述
C.	窗台	窗台的用料	不適用	
		窗台板的裝修 物料	不適用	
d.	花槽	裝修物料的類 型	天然石	
e.	陽台或露台	露台裝修物料 的類型	露台	裝有夾層鋼化玻璃欄杆連鋁質頂冚
			地板	天然石
			牆壁	鋁質覆蓋層板及天然石覆蓋層板 (除下列的單位鋪砌鋁質覆蓋層板、天然石覆蓋層板及瓦 Crown Tower: 7樓至 12樓、15樓至 23樓及 25樓的 B單位) Queen Tower 1: 7樓至 12樓、15樓至 23樓及 25樓的 B單位) Queen Tower 2: 6樓的 D單位; 7樓至 12樓、15樓至 23樓及 25樓的 E單位)
			天花板	鋁質天花板
		露台是否有蓋	露台均有蓋	E C
		陽台	不適用	
f.	乾衣設施	類型	不適用	
		用料	不適用	

2. Interior Finishes

	terior Fini Item	Description							
			Wall	Floor	Ceiling				
a.	Lobby	Type of finishes of Residential Recreational Facilities Lift Lobby at G/F	Natural stone, artificial plant, aluminium metal screen, metal finish and mirror finish on exposed surfaces	Natural stone on exposed surfaces	Metal finish and gypsum board with high gloss lacquered and emulsion paint				
		Type of finishes of Lift Lobby connecting to Covered Landscape Area at Crown Tower: 6/F Queen Tower 1: 6/F Queen Tower 2: 6/F	Plastic laminate finish, mirror finish, tile and metal finish on exposed surfaces	Tile on exposed surfaces	Gypsum board with emulsion paint				
		Type of finishes of Tower Typical Floor Lift Lobby at Crown Tower: 6/F-12/F, 15/F-23/F & 25/F-27/F	Plastic laminate finish, reconstituted stone and metal finish on exposed surfaces	Tile on exposed surfaces	Gypsum board with emulsion paint				
		Type of finishes of Fireman's Lift Lobby at Queen Tower 1: 6/F-12/F, 15/F-23/F & 25/F-27/F, Queen Tower 2: 6/F-12/F, 15/F-23/F & 25/F-27/F	Plastic laminate finish, reconstituted stone and metal finish on exposed surfaces	Tile on exposed surfaces	Gypsum board with emulsion paint				

細項		描述						
			牆壁	地板	天花板			
a. 大	大堂	地下住客休憩設施升 降機大堂裝修物料的 類型	天然石、仿真植物、鋁 質金屬屏風、金屬飾面 及鏡飾面鋪砌於外露位 置	天然石鋪砌 於外露位置	金屬飾面及石膏板面髹上 高光漆及乳膠漆			
		通往有蓋綠化範圍的 升降機大堂裝修物料 的類型於 Crown Tower: 6樓 Queen Tower 1: 6樓 Queen Tower 2: 6樓	膠板飾面、鏡飾面、瓦 及金屬飾面鋪砌於外露 位置	瓦鋪砌於外露位置	石膏板面髹上乳膠漆			
		大廈標準層升降機大 堂裝修物料的類型於 Crown Tower: 6 樓至 12 樓、15 樓 至 23 樓及 25 樓至 27 樓	膠板飾面、人造石及金 屬飾面鋪砌於外露位置	瓦鋪砌於外 露位置	石膏板面髹上乳膠漆			
		消防員升降機大堂裝修物料的類型於Queen Tower 1:6樓至 12樓、15樓至 23樓及 25樓至 27樓Queen Tower 2:6樓至 12樓、15樓至 23樓及 25樓至 27樓	膠板飾面、人造石及金 屬飾面鋪砌於外露位置	瓦鋪砌於外 露位置	石膏板面髹上乳膠漆			

2. Interior Finishes

2. III	terior Fini		Description	1		
			Wall	Floor	Ceiling	
а.	Lobby	Type of finishes of Fireman's Lift Lobby for Lift No. L16 & No.L17 at G/F & 1/F	Plastic laminate finish, reconstituted stone, tile, mirror finish and metal finish on exposed surfaces	Natural stone on exposed surfaces	Emulsion paint where exposed and gypsum board with emulsion paint	
		Type of finishes of Fireman's Lift Lobby for Lift No. L16 & No.L17 at 2/F		Natural stone, timber veneered finish, fabric finish, metal finish, glass finish and mirror finish on exposed surfaces	Natural stone on exposed surfaces	Gypsum board with emulsion paint, timber veneered and metal finish
Lift Lobby at Queen Tower 1 2/F & 5/F		Queen Tower 1 : 2/F & 5/F Queen Tower 2 :	Plastic laminate finish, reconstituted stone, tile, mirror finish and metal finish on exposed surfaces	Natural stone on exposed surfaces	Emulsion paint where exposed and gypsum board with emulsion paint	
		Type of finishes of Lift Lobby at Crown Tower : 2/F, 3/F & 5/F	Emulsion paint on exposed surfaces	Tile on exposed surfaces	Emulsion paint where exposed and gypsum board with emulsion paint	
		Type of finishes of Fireman's Lift Lobby at Crown Tower: 1/F & 2/F	Plastic laminate finish, reconstituted stone, tile, mirror finish and metal finish on exposed surfaces	Natural stone on exposed surfaces	Emulsion paint where exposed and gypsum board with emulsion paint	
		Type of finishes of Fireman's Lift Lobby at Queen Tower 1 : 1/F, 2/F, 3/F & 5/F Queen Tower 2 : 3/F & 5/F	Emulsion paint on exposed surfaces	Tile on exposed surfaces	Emulsion paint where exposed and gypsum board with emulsion paint	

細項		描述								
			牆壁	地板	天花板					
a.	大堂	供地下及 1 樓 L16 號及 L17 號升降機之消防員升降機大堂裝修物料的類型	膠板飾面、人造石、 瓦、鏡飾面及金屬飾面 鋪砌於外露位置	天然石鋪砌 於外露位置	乳膠漆髹於外露位置及石 膏板面髹上乳膠漆					
		供2樓L16號及L17 號升降機之消防員升 降機大堂裝修物料的 類型	天然石、木皮飾面、捫 皮飾面、金屬飾面、玻 璃飾面及鏡飾面鋪砌於 外露位置	天然石鋪砌 於外露位置	石膏板面髹上乳膠漆、木 皮飾面及金屬飾面					
		升降機大堂裝修物料 的類型於 Queen Tower 1: 2 樓及 5 樓 Queen Tower 2: 2 樓	膠板飾面、人造石、 瓦、鏡飾面及金屬飾面 鋪砌於外露位置	天然石鋪砌 於外露位置	乳膠漆髹於外露位置及石 膏板面髹上乳膠漆					
		升降機大堂裝修物料 的類型於 Crown Tower: 2 樓、3 樓及 5 樓	乳膠漆髹於外露位置	瓦鋪砌於外 露位置	乳膠漆髹於外露位置及石 膏板面髹上乳膠漆					
		消防員升降機大堂裝修物料的類型 Crown Tower: 1樓及2樓	膠板飾面、人造石、 瓦、鏡飾面及金屬飾面 鋪砌於外露位置	天然石鋪砌 於外露位置	乳膠漆髹於外露位置及石 膏板面髹上乳膠漆					
		消防員升降機大堂裝 修物料的類型於 Queen Tower 1: 1 樓、2 樓、3 樓 及 5 樓 Queen Tower 2: 3 樓及 5 樓	乳膠漆髹於外露位置	瓦鋪砌於外 露位置	乳膠漆髹於外露位置及石 膏板面髹上乳膠漆					

2. Interior Finishes

2. 11	nterior Fini Item	151165	Description	า	
	1.0		Wall	Floor	Ceiling
a.	Lobby	Type of finishes of Fireman's Lift Lobby at Crown Tower:	Plastic laminate finish, tile, mirror finish and metal finish on exposed surfaces	Natural stone on exposed surfaces	Emulsion paint where exposed and gypsum board with emulsion paint
	Type of finishes of Fireman's Lift Lobby for Lift No. L18 at G/F, 1/F & 2/F Type of finishes of Centralized Lobby at 3/F		Emulsion paint on exposed surfaces	Tile on exposed surfaces	Emulsion paint where exposed and gypsum board with emulsion paint
			Natural stone, aluminium metal screen, metal finish, glass finish and mirror finish on exposed surfaces	Natural stone on exposed surfaces	Metal finish and gypsum board with emulsion paint
		Type of finishes of Tower Entrance Lobby at Queen Tower 1 : 3/F Queen Tower 2 : 3/F	Natural stone, aluminium metal screen, metal finish, glass finish and mirror finish on exposed surfaces	Natural stone on exposed surfaces	Gypsum board with emulsion paint, timber veneered ,mirror finish and metal finish
		Type of finishes of Tower Entrance Lobby and Fireman's Lift Lobby at Crown Tower: 3/F	Natural stone, aluminium metal screen, metal finish, glass finish and mirror finish on exposed surfaces	Natural stone on exposed surfaces	Gypsum board with emulsion paint, timber veneered, mirror finish and metal finish

	細項		描述		
			牆壁	地板	天花板
a.	大堂	消防員升降機大堂裝 修物料的類型於 Crown Tower: 5 樓	膠板飾面、瓦、鏡飾面 及金屬飾面鋪砌於外露 位置	天然石鋪砌 於外露位置	乳膠漆髹於外露位置及石 膏板面髹上乳膠漆
		供地下、1 樓及 2 樓 L18 號升降機之消防 員升降機大堂裝修物 料的類型	乳膠漆髹於外露位置	瓦鋪砌於外 露位置	乳膠漆髹於外露位置及石 膏板面髹上乳膠漆
		3 樓中央大堂裝修物料的類型	天然石、鋁質金屬屏 風、金屬飾面、玻璃飾 面及鏡飾面鋪砌於外露 位置	天然石鋪砌 於外露位置	金屬飾面及石膏板面髹上乳膠漆
		大廈入口大堂裝修物料的類型於 Queen Tower 1: 3樓 Queen Tower 2: 3樓	天然石、鋁質金屬屏 風、金屬飾面、玻璃飾 面及鏡飾面鋪砌於外露 位置	天然石鋪砌 於外露位置	石膏板面髹上乳膠漆、木 皮飾面、鏡飾面及金屬飾 面
		大廈入口大堂及消防 員升降機大堂裝修物 料的類型於 Crown Tower: 3樓	天然石、鋁質金屬屏 風、金屬飾面、玻璃飾 面及鏡飾面鋪砌於外露 位置	天然石鋪砌 於外露位置	石膏板面髹上乳膠漆、木 皮飾面、鏡飾面及金屬飾 面

2. Interior Finishes

	Item		Description	n	
			Wall	Floor	Ceiling
a.	Lobby	Type of finishes of Tower Typical Floor Lift Lobby at Queen Tower 1: 7/F-12/F, 15/F-23/F & 25/F Queen Tower 2: 6/F-12/F, 15/F-23/F & 25/F	Natural stone, timber veneered finish, tiles, wall paper, metal finish, glass finish and plastic laminate finish on exposed surfaces	Natural stone and tiles on exposed surfaces	Gypsum board with emulsion paint, timber veneered and metal finish
	Type of finishes of Tower Typical Floor Lift Lobby at Queen Tower 1: 6/F & 26/F-27/F Queen Tower 2: 26/F-27/F Type of finishes of Fireman's Lift Lobby at Crown Tower: 6/F-12/F, 15/F-23/F		Natural stone, timber veneered finish, wall paper, metal finish, glass finish and plastic laminate finish on exposed surfaces	Natural stone and tiles on exposed surfaces	Gypsum board with emulsion paint, timber veneered and metal finish
			Natural stone, timber veneered finish, tiles, wall paper, metal finish, glass finish and plastic laminate finish on exposed surfaces	Natural stone and tiles on exposed surfaces	Gypsum board with emulsion paint, timber veneered and metal finish
& 25/F Type of finisher Fireman's Lift Lobby at		Lobby at Crown Tower :	Natural stone, timber veneered finish, wall paper, metal finish, glass finish and plastic laminate finish on exposed surfaces	Natural stone and tiles on exposed surfaces	Gypsum board with emulsion paint, timber veneered and metal finish

	細項		描述		
			牆壁	地板	天花板
а	大堂	大廈標準層升降機大 堂裝修物料的類型於 Queen Tower 1: 7 樓至 12 樓、15 樓 至 23 樓及 25 樓 Queen Tower 2: 6 樓至 12 樓、15 樓 至 23 樓及 25 樓	天然石、木皮飾面、 瓦、牆紙、金屬飾面、 玻璃飾面及膠板飾面鋪 砌於外露位置	天然石及瓦 鋪砌於外露 位置	石膏板面髹上乳膠漆、木 皮飾面及金屬飾面
	大廈標準層升降機大 堂裝修物料的類型於 Queen Tower 1: 6 樓及 26 樓至 27 樓 Queen Tower 2: 26 樓至 27 樓 消防員升降機大堂裝 修物料的類型於 Crown Tower: 6 樓至 12 樓、15 樓 至 23 樓及 25 樓		天然石、木皮飾面、牆 紙、金屬飾面、玻璃飾 面及膠板飾面鋪砌於外 露位置	天然石及瓦 鋪砌於外露 位置	石膏板面髹上乳膠漆、木 皮飾面及金屬飾面
			天然石、木皮飾面、 瓦、牆紙、金屬飾面、 玻璃飾面及膠板飾面鋪 砌於外露位置	天然石及瓦 鋪砌於外露 位置	石膏板面髹上乳膠漆、木 皮飾面及金屬飾面
		消防員升降機大堂裝修物料的類型於Crown Tower:26 樓至 27 樓	天然石、木皮飾面、牆 紙、金屬飾面、玻璃飾 面及膠板飾面鋪砌於外 露位置	天然石及瓦 鋪砌於外露 位置	石膏板面髹上乳膠漆、木 皮飾面及金屬飾面

2. Interior Finishes

۷. ا	Interior Fi	nisnes		Description			
	пеш			•	Plata		
b.	Internal wall and	1. Type of finishes of Living	Wall	1.1 Emulsion paint on exposed surfaces	Applicable to all flats (except those flats as stated in 1.2, 1.3 & 1.4 of item 2b in the		
	ceiling	Room & Dining Room and Bedroom		1.2 Glass partition with metal frame, glass finish and emulsion paint on exposed surfaces	table) Applicable to the Living Rooms & Dining Rooms for the following flats Queen Tower 2: Queen Mansion & Villa B at 26/F; Penthouse B at 27/F		
				1.3 Emulsion paint and timber veneered finish on exposed surfaces	Applicable to the Bedrooms for the following flats Crown Tower: Flat B at 7/F-12/F, 15/F-23/F & 25/F Queen Tower 1: Garden Suite A at 6/F; Flat B & Flat C at 7/F-12/F, 15/F-23/F & 25/F; Villa B at 26/F; Penthouse B at 27/F Queen Tower 2: Flat A & Flat D at 6/F; Flat A, Flat B & Flat E at 7/F-12/F, 15/F-23/F & 25/F; Queen Mansion & Villa B at 26/F; Penthouse A & Penthouse B at 27/F		
				1.4 Emulsion paint, timber veneered finish and mirror finish on exposed surfaces	Applicable to the Living Rooms & Dining Rooms fot the following flats Queen Tower 2: Flat B & Flat C at 6/F; Flat C & Flat D at 7/F-12/F, 15/F-23/F & 25/F		
			Ceiling	1.5 Emulsion paint where exposed and gypsum board bulkhead finished with emulsion paint	Applicable to all flats		

	細項			描述	2
			牆壘	達/天花板	單位
b.	內牆及天 花板	1. 客廳及飯廳 及睡房裝修 物料的類型	牆壁	1.1 乳膠漆髹 於外露位 置	適用於所有單位 (本表中 2b 項目的 1.2、1.3 及 1.4 所描 述的單位除外)
				1.2 玻璃隔板 連金屬 框、玻璃 飾面及乳 膠漆髹於 外露位置	適用於以下單位的客廳及飯廳 Queen Tower 2: 26 樓的 Queen Mansion 及 Villa B; 27 樓的 Penthouse B
				1.3 乳膠漆及木皮飾面於外露位置	適用於以下單位的睡房 Crown Tower: 7 樓至 12 樓、15 樓至 23 樓及 25 樓的 B 單位 Queen Tower 1: 6 樓的 Garden Suite A; 7 樓至 12 樓、15 樓至 23 樓及 25 樓的 B 單位及 C 單位; 26 樓的 Villa B; 27 樓的 Penthouse B Queen Tower 2: 6 樓的 A 單位及 D 單位; 7 樓至 12 樓、15 樓至 23 樓及 25 樓的 A 單位、B 單位及 E 單位; 26 樓的 Queen Mansion 及 Villa B; 27 樓的 Penthouse A 及 Penthouse B
				1.4 乳膠漆、 木皮飾面 及鏡飾面 於外露位 置	適用於以下單位的客廳及飯廳 Queen Tower 2: 6 樓的 B 單位及 C 單位; 7 樓至 12 樓、15 樓至 23 樓及 25 樓的 C 單位及 D 單位
			天花 板	1.5 外露位置 髹上乳膠 漆及石膏 板假陣髹 上乳膠漆	適用於所有單位

2. Interior Finishes

2.	Interior Fig Item				Description	
					Floor / Skirting	Flat
C.	Internal Floor	1. Material for Living Room & Dining Room	Floor	1.1	Wood grain rigid board flooring, reconstituted stone and stainless steel strip	Applicable to all flats (except those flats as stated in 1.2 & 1.3 of item 2c in the table)
		(on exposed surfaces)		1.2	Engineered timber flooring, reconstituted stone and stainless steel strip	Crown Tower: Flat A at 11/F, 16/F-22/F & 25/F; Flat B at 7/F-9/F, 17/F, 20/F & 22/F; Flat C at 20/F & 21/F Queen Tower 1: Flat A at 7/F-12/F, 15/F-23/F & 25/F; Flat C at 7/F-9/F, 16/F-17/F & 19/F-21/F Queen Tower 2: Flat A at 6/F-12/F, 15/F-23/F & 25/F; Flat B at 7/F-8/F, 10/F-12/F, 15/F-17/F & 20/F-23/F; Flat C at 7/F, 9/F, 12/F, 15/F-16/F & 18/F-21/F
				1.3	Natural stone	Crown Tower: Garden Suite A & Garden Suite B at 6/F; Villa A & Villa B at 26/F; Penthouse A & Penthouse B at 27/F Queen Tower 1: Garden Suite A & Garden Suite B at 6/F; Villa A and Villa B at 26/F; Penthouse A & Penthouse B at 27/F Queen Tower 2: Queen Mansion & Villa B at 26/F; Penthouse A & Penthouse B at 27/F Queen Mansion & Villa B at 26/F; Penthouse A & Penthouse B at 27/F

細項		描述 The state of the state of t							
			ţ	也板/	/牆腳線	單位			
C.	内部地板	1. 客廳及飯廳的用 料 (外露位置)	地板	1.1	木紋防潮岩塑 地板、人造石 及不銹鋼條	適用於所有單位 (本表中 2c項目的 1.2 及 1.3 所 描述的單位除外)			
					複合木地板、 人造石及不銹 鋼條 天然石	Crown Tower: 11 樓、16 樓至 22 樓及 25 樓的 A 單位; 7 樓至 9 樓、17 樓、20 樓及 22 樓的 B 單位; 20 樓及 21 樓的 C 單位 Queen Tower 1: 7 樓至 12 樓、15 樓至 23 樓及 25 樓的 A 單位; 7 樓至 9 樓、16 樓至 17 樓及 19 樓至 21 樓的 C 單位 Queen Tower 2: 6 樓至 12 樓、15 樓至 23 樓及 25 樓的 A 單位; 7 樓至 8 樓、10 樓至 12 樓、15 樓至 17 樓至 8 樓、10 樓至 12 樓。15 樓至 16 樓至 17 樓及 20 樓至 23 樓的 B 單位; 7 樓、9 樓、12 樓、15 樓至 16 樓及 18 樓至 21 樓的 C 單位 Crown Tower: 6 樓的 Garden Suite A 及 Garden Suite B; 26 樓的 Villa A 及 Villa B; 27 樓的 Penthouse A 及 Penthouse B			
						Queen Tower 1: 6 樓的 Garden Suite A 及 Garden Suite B; 26 樓的 Villa A 及 Villa B; 27 樓的 Penthouse A 及 Penthouse B Queen Tower 2: 26 樓的 Queen Mansion 及 Villa B; 27 樓的 Penthouse A 及 Penthouse B			

2 Interior Finishes

_2	. Interior Fi	nishes					
	Item				Description		
]	Floor / Skirting	Flat	
C	. Internal Floor	1. Material S for Living Room & Dining Room	Skirting	1.4	Engineered timber	Applicable to all flats (except those flats as stated in 1.3 of item 2c in the table)	
		(on exposed surfaces)		1.5	Natural stone	Applicable to flats as stated in 1.3 of item 2c in the table	
		2. Material for Bedroom (on exposed surfaces)	Floor	2.1	Wood grain rigid board flooring, reconstituted stone border provided between the Bedroom and Utility Platform and Flat Roof and Garden door	Applicable to all flats (except those flats as stated in 2.2 of item 2c in the table)	

	細項				描述	
			ţ	也板/	/牆腳線	單位
C.	内部地板	1. 客廳及飯廳的用料 (外露位置)	牆腳線	1.4	複合木	適用於所有單位 (本表中 2c 項目的 1.3 所描述的 單位除外)
				1.5	天然石	適用於本表中 2c 項目的 1.3 所描述的單位
		2. 睡房的用料 (外露位置)	地板	2.1	木紋防潮岩塑 地板、睡房與 工作平台及平 台及花園門之 間鋪砌人造石 圍邊	適用於所有單位 (本表中 2c 項目的 2.2 所描述的 單位除外)

2. Interior Finishes

2. Interior Finishes							
		Item				Description	
]	Floor / Skirting	Flat
	C.	Internal	2. Material for Bedroom (on Exposed Surfaces)	Skirting	2.2	Engineered timber flooring, reconstituted stone border and stainless steel strip provided between the Bedroom and Utility Platform and Flat Roof and Garden door	Crown Tower: Flat A at 11/F, 16/F-22/F & 25/F; Flat B at 7/F-9/F, 17/F, 20/F & 22/F; Flat C at 20/F & 21/F; Villa A at 26/F; Penthouse B at 27/F Queen Tower 1: Garden Suite A & Garden Suite B at 6/F; Flat A at 7/F-12/F, 15/F-23/F & 25/F; Flat C at 7/F-9/F, 16/F-17/F & 19/F-21/F; Villa A and Villa B at 26/F; Penthouse A & Penthouse B at 27/F Queen Tower 2: Flat A at 6/F-12/F, 15/F-23/F & 25/F; Flat B at 7/F-8/F, 10/F-12/F, 15/F-12/F, 15/F-17/F & 20/F-23/F; Flat C at 7/F, 9/F, 12/F, 15/F-16/F & 18/F-21/F Applicable to all flats
L					2.0	Engineered tilliber	ן , יישרוויטמטוט נט מוו וומנט

細項				描述		
			地板/	/牆腳線	單位	
C.	内部地板	2. 睡房的用料(外露位置)	地板 2.2	複合 木	Crown Tower: 11 樓、16 樓至 22 樓及 25 樓的 A單位; 7 樓至 9 樓、17 樓、20 樓及 22 樓的 B單位; 20 樓及 21 樓的 C單位; 26 樓的 Villa A; 27 樓的 Penthouse B Queen Tower 1: 6 樓的 Garden Suite A及 Garden Suite B; 7 樓至 12 樓、15 樓至 23 樓及 25 樓的 A單位; 7 樓至 9 樓、16 樓至 17 樓及 19 樓至 21 樓的 C單位; 26 樓的 Villa A及 Villa B; 27 樓的 Penthouse A及 Penthouse B Queen Tower 2: 6 樓至 12 樓,15 樓至 23 樓及 25 樓的 A單位; 7 樓至 8 樓、10 樓至 12 樓、15 樓至 17 樓至 17 樓及 20 樓至 23 樓的 B單位; 7 樓至 17 樓及 20 樓至 23 樓的 B單位; 7 樓、9 樓、12 樓、15 樓至 16 樓及 18 樓至 21 樓的 C單位 適用於所有單位	

2. Interior Finishes

Item				Description	
d Dethus and 4 Touris		Ceilir	ng / Fl	oor / Wall	Flat
I. Bathroom	1. Type of finishes	Ceiling (on exposed surfaces)	1.1	Gypsum board in emulsion paint and aluminum ceiling	Applicable to all flats
		Floor (on exposed surfaces)	1.2	Natural stone	Applicable to all flats
		Wall (on exposed surfaces)	1.3	Tiles, reconstituted stone, mirror finish and metal finish (Tiles on the back of basin cabinet)	Applicable to all flats (except those flats as stated in 1.4 of item 2d in the table)
			1.4	Natural stone, mirror finish and metal finish (Tiles on the back of basin cabinet)	Crown Tower: Garden Suite A & Garden Suite B at 6/F; Villa A & Villa B at 26/F; Penthouse A & Penthouse B at 27/F Queen Tower 1: Garden Suite A & Garden Suite B at 6/F; Villa A and Villa B at 26/F; Penthouse A & Penthouse B at 27/F Queen Tower 2: Queen Mansion & Villa B at 26/F; Penthouse A & Penthouse B at 27/F

	細項			描述	
			天	花板 / 地板 / 牆壁	單位
d.	浴室	裝修物料 的類型	天花板 (外露位 置)	1.1 石膏板面髹上乳膠 漆及鋁質天花	適用於所有單位
			地板(外 露位置)	1.2 天然石	適用於所有單位
			牆壁(外 露位置)	1.3 瓦、人造石、鏡飾 面及金屬飾面 (洗手盆櫃背鋪瓦)	適用於所有單位 (本表中 2d 項目的 1.4 所描述的單位除 外)
				1.4 天然石、鏡飾面及金屬飾面(洗手盆櫃背鋪瓦)	Crown Tower: 6 樓的 Garden Suite A 及 Garden Suite B; 26 樓的 Villa A 及 Villa B; 27 樓的 Penthouse A 及 Penthouse B Queen Tower 1: 6 樓的 Garden Suite A 及 Garden Suite B; 26 樓的 Villa A 及 Villa B; 27 樓的 Penthouse A 及 Penthouse B Queen Tower 2: 26 樓的 Queen Mansion 及 Villa B; 27 樓的 Penthouse A 及 Penthouse B
		2. 牆壁外露	位置的裝修物	物料鋪砌至假天花水平	

2. Interior Finishes

2. Interior Finishes Item Description						
	-ROIII		\A/-!L/EL		F	
			Wall / Floo	or / Ceiling / Cooking bench	Flat	
e.	Kitchen	Types of finishes	Wall (on exposed surfaces)	1.1 Tiles, mirror finish and reconstituted stone (Tiles on the back of kitchen cabinet)	Applicable to all flats (except those flats as stated in 1.2, 1.3 and 1.4 of item 2e in the table)	
				1.2 Tiles, mirror finish, reconstituted stone, plastic laminate finish, timber veneered finish and metal finish (Tiles on the back of kitchen cabinet)	Applicable to the following flats Crown Tower: Flat A & Flat C at 7/F-12/F, 15/F- 23/F & 25/F Queen Tower 1: Flat A & Flat C at 7/F-12/F, 15/F- 23/F & 25/F	
				1.3 Natural stone, mirror finish, reconstituted stone, plastic laminate finish, timber veneered finish and metal finish (Tiles on the back of kitchen cabinet)	Applicable to the following flats Crown Tower: Garden Suite A & Garden Suite B at 6/F; Villa A & Villa B at 26/F; Penthouse A & Penthouse B at 27/F Queen Tower 1: Garden Suite A & Garden Suite B at 6/F; Villa A & Villa B at 26/F; Penthouse A & Penthouse B at 27/F	
				1.4 Natural stone, mirror finish, reconstituted stone and metal finish (Tiles on the back of kitchen cabinet)	Applicable to the following flats Queen Tower 2: Queen Mansion & Villa B at 26/F; Penthouse A & Penthouse B at 27/F	

á	細項			描述	<u>₹</u>
			牆壁	纟/地板/天花板/灶台	單位
e.	廚房	1. 裝修物料的類型	牆壁 (外露 位置)	1.1 瓦、鏡飾面及人造 石 (廚櫃背鋪瓦)	適用於所有單位 (本表中 2e 項目的 1.2、1.3 及 1.4 所描述 的單位除外)
		1.		1.2 瓦、鏡飾面、人造 石、膠板飾面、木 皮飾面及金屬飾面 (廚櫃背鋪瓦)	適用於下列的單位 <u>Crown Tower:</u> 7 樓至 12 樓、15 樓至 23 樓及 25 樓的 A 單位及 C 單位 <u>Queen Tower 1:</u> 7 樓至 12 樓、15 樓至 23 樓及 25 樓的 A 單位及 C 單位
				1.3 天然石、鏡飾面、 人造石、膠板飾 面、木皮飾面及金 屬飾面 (廚櫃背鋪瓦)	適用於下列的單位 Crown Tower: 6 樓的 Garden Suite A 及 Garden Suite B; 26 樓的 Villa A 及 Villa B; 27 樓的 Penthouse A 及 Penthouse B Queen Tower 1: 6 樓的 Garden Suite A 及 Garden Suite B; 26 樓的 Villa A 及 Villa B; 27 樓的 Penthouse A 及 Penthouse B
			1.4 天然石、鏡飾面、 人造石及金屬飾面 (廚櫃背鋪瓦)	適用於下列的單位 Queen Tower 2: 26 樓的 Queen Mansion 及 Villa B; 27 樓的 Penthouse A 及 Penthouse B	

2. Interior Finishes

4. I	nterior Fi				Description	
			Wall / Flo		ceiling / Cooking	Flat
e.	e. Kitchen 1. Type finish		Floor (on exposed surfaces)	1.5	Tiles	Applicable to all flats (except those flats as stated in 1.6 of item 2e in the table)
				1.6	Natural stone (Tiles under kitchen cabinet)	Applicable to the following flats Crown Tower: Garden Suite A & Garden Suite B at 6/F; Flat A & Flat C at 7/F-12/F, 15/F-23/F & 25/F; Villa A & Villa B at 26/F; Penthouse A & Penthouse B at 27/F Queen Tower 1: Garden Suite A & Garden Suite B at 6/F; Flat A & Flat C at 7/F-12/F, 15/F-23/F & 25/F; Villa A & Villa B at 26/F; Penthouse A & Penthouse B at 27/F Queen Tower 2: Queen Mansion & Villa B at 26/F; Penthouse A & Penthouse B at 27/F
			Ceiling (on exposed surfaces)	1.7	Gypsum board with emulsion paint and aluminium ceiling	Applicable to all flats
			Cooking bench	1.8	Reconstituted stone	Applicable to all flats
		2. Wall finish	es on expose	ed wall	s run up to level of fa	alse ceiling

	細項			打	苗述
			牆壁 / 均	地板 / 天花板 / 灶台	單位
e.	廚房	1. 裝修 物料的類 型	地板(外露位置)	1.5 瓦	適用於所有單位 (本表中 2e 項目的 1.6 所描述的單位除外)
				1.6 天然石 (廚櫃底鋪瓦)	適用於下列的單位 Crown Tower: 6 樓的 Garden Suite A 及 Garden Suite B; 7 樓至 12 樓、15 樓至 23 樓及 25 樓的 A 單位及 C 單位; 26 樓的 Villa A 及 Villa B; 27 樓的 Penthouse A 及 Penthouse B Queen Tower 1: 6 樓的 Garden Suite A 及 Garden Suite B; 7 樓至 12 樓、15 樓至 23 樓及 25 樓的 A 單位及 C 單位; 26 樓的 Villa A 及 Villa B; 27 樓的 Penthouse A 及 Penthouse B Queen Tower 2: 26 樓的 Queen Mansion 及 Villa B; 27 樓的 Penthouse A 及 Penthouse B
			天花板 (外露位 置)	1.7 石膏板面髹 上乳膠漆及鋁 質天花板	適用於所有單位
		2. 牆壁外霧	灶台	1.8 人造石	適用於所有單位

3. Interior Fittings

	nterior F	-ittings			
	ltem		Description		
a.	Doors	Entrance door	Material Fire-rated solid core timber door	Finishes Timber veneered finish and metal finish	Accessories Door viewer, door closer, lockset with handle and door stopper
		2. Bedroom door	Solid core timber door	Timber veneered finish and metal finish	Lockset with handle and door stopper
		3. Bathroom door	3.1 Solid core timber door applicable to Master Bathroom and Bathroom with window (except those flats as stated in 3.3 and 3.4 of item 3a in the table)	Timber veneered finish, plastic laminate finish and metal finish	Lockset with handle and door stopper
			3.2 Solid core timber door with timber louvre applicable to Master Bathroom and Bathroom without window	Timber veneered finish, plastic laminate finish and metal finish	Lockset with handle and door stopper
			3.3 Solid core timber door with timber louvre applicable to swing door of Bathroom with window for the following flats Crown Tower: Garden Suite A & Garden Suite B at 6/F; Villa A & Villa B at 26/F; Penthouse A & Penthouse B at 27/F; Flat A & Flat C at 7/F-12/F,15/F-23/F & 25/F Queen Tower 1: Garden Suite A at 6/F; Flat A at 7/F-12/F, 15/F-23/F & 25/F; Villa A at 26/F; Penthouse A at 27/F Queen Tower 2: Flat B & Flat C at 6/F; Flat C & Flat D at 7/F-12/F, 15/F-23/F & 25/F	Timber veneered finish, plastic laminate finish and metal finish	Lockset with handle and door stopper

細項		描述							
			用料	裝修物料	配件				
a.	門	1. 入口大門	防火實心木門	木皮飾面及 金屬飾面	防盜眼、門鼓、門鎖 連拉手及門擋				
		2. 睡房門	實心木門	木皮飾面及 金屬飾面	門鎖連拉手及門擋				
		3. 浴室門	3.1 實心木門適用於所有有窗的主 人浴室及浴室 (本表中 3a 項目的 3.3 及 3.4 所描述的單位除外)	木皮飾面、 膠板飾面及 金屬飾面	門鎖連拉手及門擋				
			3.2 實心木門連木百葉適用於所有 無窗的主人浴室及浴室	木皮飾面、 膠板飾面及 金屬飾面	門鎖連拉手及門擋				
			3.3 實心木門連木百葉適用於下列單位有窗的浴室的掩門Crown Tower: 6 樓的 Garden Suite A及Garden Suite B; 26 樓的 Villa A及Villa B; 27 樓的 Penthouse A及Penthouse B; 7 樓至 12 樓、15 樓至 23 樓及 25 樓的 A單位及C單位Queen Tower 1: 6 樓的 Garden Suite A; 7 樓至 12 樓、15 樓至 23 樓及 25 樓的 A單位; 26 樓的 Villa A; 27 樓的 Penthouse AQueen Tower 2: 6 樓的 B單位及C單位; 7 樓至 12 樓、15 樓至 23 樓及 25 樓的 C單位及D單位	木皮飾面、 膠板飾面 金屬飾面	門鎖連拉手及門擋				

3. Interior Fittings

ſ		nterior F	Titiligs	Description	n	
Item				Material	Finishes	Accessories
	a.	Doors	3. Bathroom door	3.4 Solid core timber door with timber louvre applicable to master bathroom with window for the following flats Queen Tower 2: Flat D at 6/F; Flat E at 7/F-12/F, 15/F-23/F & 25/F; Queen Mansion & Villa B at 26/F; Penthouse A & Penthouse B at 27/F	Timber veneered finish, plastic laminate finish and metal finish	Lockset with handle and door stopper
			4. Kitchen door	4.1 Fire-rated solid core timber door with fire-rated glass vision panel (except those flats as stated in 4.2 of item 3a in the table)	Timber veneered finish, glass and metal finish	Door handle, door closer and door stopper
				4.2 Fire-rated glass door applicable to following flats Queen Tower 2: Queen Mansion & Villa B at 26/F; Penthouse B at 27/F	Glass and metal finish	Door handle, door closer and door stopper
				Aluminium frame with tempered glass door	Powder coated aluminium frame with sandblasted glass	Lockset and handle
			6. Study Room door	Solid core timber door	Timber veneered finish and metal finish	Lockset with handle and door stopper

細項			描述		
			用料	裝修物料	配件
а	. 門	3. 浴室門	3.4 實心木門連木百葉適用於下 列單位有窗的主人浴室 Queen Tower 2: 6 樓的 D 單位; 7 樓至 12 樓、15 樓至 23 樓 及 25 樓的 E 單位; 26 樓的 Queen Mansion 及 Villa B; 27 樓的 Penthouse A 及 Penthouse B	木皮飾面、 膠板飾面及 金屬飾面	門鎖連拉手及門擋
		4. 廚房門	4.1 防火實心木門配防火玻璃視窗 (本表中 3a 項目的 4.2 所描述 的單位除外)	木皮飾面、 玻璃及金屬 飾面	拉手、門鼓及門擋
			4.2 防火玻璃門適用於下列的單位 Queen Tower 2: 26 樓的 Queen Mansion 及 Villa B; 27 樓的 Penthouse B	玻璃及金屬 飾面	拉手、門鼓及門擋
		5. 洗手間門	鋁質框配鋼化玻璃門 	粉末塗層鋁 質框配噴沙 玻璃	門鎖及拉手
		6. 書房門	實心木門	木皮飾面及 金屬飾面	門鎖連拉手及門擋

3. Interior Fittings

3. Interior Fittings							
	Item		Description				
			Material	Finishes	Accessories		
a.	Doors	7. Utility Room door	7.1 Solid core timber door (except those flats as stated in 7.2 of item 3a in the table)	Timber veneered finish and metal finish	Lockset with handle and door stopper		
			7.2 Fire-rated solid core timber door applicable to the following flats Crown Tower: Garden Suite A & Garden Suite B at 6/F; Flat A & Flat C at 7/F-12/F, 15/F-23/F & 25/F; Villa A & Villa B at 26/F; Penthouse A & Penthouse B at 27/F Queen Tower 1: Garden Suite A & Garden Suite B at 6/F; Flat A & Flat C at 7/F-12/F, 15/F-23/F & 25/F; Villa A & Villa B at 26/F; Penthouse A & Penthouse B at 27/F Queen Tower 2: Queen Mansion & Villa B at 26/F; Penthouse A & Penthouse B at 27/F Queen Mansion & Villa B at 26/F; Penthouse A & Penthouse B at 27/F	Timber veneered finish, plastic laminate finish and metal finish	Lockset with handle r and door stopper		
		8. Store Room door	Solid core timber door	Timber veneered finish and metal finish	Lockset with handle and door stopper		

刹	珥		描述		
			用料	裝修物料	配件
a.	門	7. 工作間 門	7.1 實心木門 (本表中 3a 項目的 7.2 所描述 的單位除外)	木皮飾面及 金屬飾面	門鎖連拉手及門擋
			7.2 實心木門適用於下列的單位 Crown Tower: 6樓的 Garden Suite A 及 Garden Suite B; 7樓至 12樓、15樓至 23樓及 25樓的 A 單位及 C 單位; 26樓的 Villa A 及 Villa B; 27樓的 Penthouse A 及 Penthouse B Queen Tower 1: 6樓的 Garden Suite A 及 Garden Suite B; 7樓至 12樓、15樓至 23樓及 25樓的 A 單位及 C 單位; 26樓的 Villa A 及 Villa B; 27樓的 Penthouse A 及 Penthouse B Queen Tower 2: 26樓的 Queen Mansion 及 Villa B; 27樓的 Penthouse A 及 Penthouse B	木膠屬	門鎖連拉手及門擋
		8. 儲物房 門	實心木門	木皮飾面及 金屬飾面	門鎖連拉手及門擋

3. Interior Fittings

3. I	3. Interior Fittings									
	Item		Descripti	on						
			Material	Finishes	Accessories					
a.	Doors	9. Utility Platform door	Aluminium frame with glass door	Glass and fluorocarbon coated aluminium frame	Lockset with handle (except the following units are fitted with lockset with handle and door closer Queen Tower 2: Flat E at 7/F-10/F)					
		10. Balcony door	Aluminium frame with glass door	Glass and fluorocarbon coated aluminium frame	Lockset with handle					
		11. Flat Roof door	Aluminium frame with glass door	Glass and fluorocarbon coated aluminium frame	Lockset with handle					
		12. Roof door	Aluminium frame with glass door	Glass and fluorocarbon coated aluminium frame	Lockset with handle					
		13. Door from Living Room & Dining room to Private Garden	Aluminium frame with glass door	Glass and fluorocarbon coated aluminium frame	Lockset with handle					
		14. Door from Private Garden to Common Area	Aluminium	Fluorocarbon coated aluminium	Lockset with handle					

	項	· Haran								
, m	Ц ~Д			田州	1日 7년 1日 7년					
			- /- - / /- - / /	州科	表修物科	当に行				
a.	門	9.	工作平台門	- 鋁質框配玻璃門 	玻璃及氟化碳塗層 鋁質門框 	門鎖連拉手 (除下列的單位裝配門 鎖連拉手及門鼓 Queen Tower 2: 7樓至 10樓的 E 單位)				
			露台門	鋁質框配玻璃門	玻璃及氟化碳塗層 鋁質門框	門鎖連拉手				
		11.	平台門	鋁質框配玻璃門	玻璃及氟化碳塗層 鋁質門框 	門鎖連拉手				
			天台門	鋁質框配玻璃門	玻璃及氟化碳塗層 鋁質門框	門鎖連拉手				
		13.	客廳及飯廳往 私人花園的門	鋁質框配玻璃門	玻璃及氟化碳塗層 鋁質門框	門鎖連拉手				
		14.	私人花園往公 用範圍的門	鋁質	氟化碳塗層鋁質門 框 	門鎖連拉手				

3. Interior Fittings

J.	Interior Fittin	.y3		Descrip	tion
			Туре	Material	Flat
b.	Bathroom	1. Type and material of fittings and equipment	Basin cabinet Mirror cabinet	 1.1 Wooden cabinet with plastic laminate finish and metal finish 1.2 Wooden cabinet with natural stone, plastic laminate finish and metal finish 1.3 Wooden cabinet with mirror finish, metal finish and plastic laminate finish 	Applicable to all flats (except those flats as stated in 1.2 of item 3b in the table) Applicable to the following flats Crown Tower: Garden Suite A & Garden Suite B at 6/F; Villa A & Villa B at 26/F; Penthouse A & Penthouse B at 27/F Queen Tower 1: Garden Suite A & Garden Suite B at 6/F; Villa A & Villa B at 26/F; Penthouse A & Penthouse B at 27/F Queen Tower 2: Queen Mansion & Villa B at 26/F; Penthouse A & Penthouse B at 27/F Applicable to all flats
			Cabinet	1.4 Wooden cabinet with mirror finish, metal finish and plastic laminate finish	Applicable to the following flats Crown Tower: Master Bathroom of Flat B at 7/F-12/F, 15/F-23/F & 25/F Queen Tower 1: Master Bathroom of Garden Suite B at 6/F; Master Bathroom of Flat B & Flat C at 7/F- 12/F, 15/F-23/F & 25/F; Master Bathroom of Villa B at 26/F; Master Bathroom of Penthouse B at 27/F Queen Tower 2: Master Bathroom of Flat A & Flat C at 6/F; Master Bathroom of Flat A & Flat D at 7/F -12/F, 15/F-23/F & 25/F; Bathroom 3 of Queen Mansion at 26/F; Bathroom 3 of Penthouse A at 27/F

1	田項				j	苗述
			類型		用料	單位
b.	浴室	1. 裝置及 設備的 類型及 用料	洗手盆櫃	1.1	膠板飾面 及金屬飾 面木製櫃	適用於所有的單位 (本表中 3b 項目的 1.2 所描述的單位除外)
				1.2	天然石、 膠板飾面 及金屬飾 面木製櫃	適用於下列的單位 Crown Tower: 6 樓的 Garden Suite A 及 Garden Suite B; 26 樓的 Villa A 及 Villa B; 27 樓的 Penthouse A 及 Penthouse B Queen Tower 1: 6 樓的 Garden Suite A 及 Garden Suite B; 26 樓的 Villa A 及 Villa B; 27 樓的 Penthouse A 及 Penthouse B Queen Tower 2: 26 樓的 Queen Mansion 及 Villa B; 27 樓的 Penthouse A 及 Penthouse B
			鏡櫃	1.3	鏡飾面、 金屬飾面 及膠板飾 面木製櫃	適用於所有單位
			櫃	1.4	鏡飾屬大物區。	適用於下列的單位 Crown Tower: 7樓至 12樓、15至 23樓及 25樓的 B單位的主人浴室 Queen Tower 1: 6樓的 Garden Suite B的主人浴室; 7樓至 12樓、15樓至 23樓及 25樓的 B單位及 C單位的主人浴室; 26樓的 Villa B的主人浴室; 27樓的 Penthouse B的主人浴室 Queen Tower 2: 6樓的 A單位及 C單位的主人浴室; 7樓至 12樓、15樓至 23樓及 25樓的 A單位及 D單位的主人浴室; 26樓的 Queen Mansion 的浴室 3; 27樓的 Penthouse A的浴室 3

3. Interior Fittings

3. In	terior Fitting						
	Item				Description	Material	
b.	Bathroom	1.	Type and	Bathroom	Type 1.5 Wash basin mixer	Material Chrome plated	
			material of fittings and	fittings	1.6 Water closet	Vitreous china	
			equipment		1.7 Wash basin (except those flats as stated in 1.8 of item 3b in the table)	Solid surfacing	
					1.8 Wash basin Applicable to the following flats Crown Tower: Garden Suite A & Garden Suite B at 6/F; Villa A & Villa B at 26/F; Penthouse A & Penthouse B at 27/F Queen Tower 1: Garden Suite A & Garden Suite B at 6/F; Villa A & Villa B at 26/F; Penthouse A & Penthouse B at 27/F Queen Tower 2: Queen Mansion & Villa B at 26/F; Penthouse A & Penthouse B at 27/F Queen Mansion & Villa B at 26/F; Penthouse A & Penthouse B at 27/F	Vitreous china	
					1.9 Towel bar	Chrome plated	
					1.10 Paper holder	Chrome plated	
					1.11 Robe hook	Chrome plated	
		Type and mater supply s			Cold water supply	Copper water pipes with thermal insulation	
					Hot water supply	Copper water pipes with thermal insulation	

糸	田項	描述					
				類型	用料		
b.	浴室	1. 裝置及設備 的類型及用	浴室裝置	1.5 洗手盆水龍頭	鍍鉻		
		料		1.6 坐廁	瓷		
				1.7 洗手盆	實體面料		
				(本表中 3b 項目的 1.8			
				所描述的單位除外)			
				1.8 洗手盆 適用於下列的單位	瓷		
				Crown Tower :			
				6 樓的 Garden Suite A			
				及 Garden Suite B ;			
				26 樓的 Villa A 及 Villa			
				В;			
				27 樓的 Penthouse A			
				及 Penthouse B			
				Queen Tower 1:			
				6 樓的 Garden Suite A			
				及 Garden Suite B ;			
				26 樓的 Villa A 及 Villa			
				B;			
				27 樓的 Penthouse A			
				及 Penthouse B			
				Queen Tower 2 :			
				26 樓的 Queen			
				Mansion 及 Villa B ;			
				27 樓的 Penthouse A 及 Penthouse B			
				1.9 毛巾桿	鍍鉻		
				1.10 廁紙架	鍍鉻		
				1.11 掛勾	鍍鉻		
		2. 供水系統的数	類型及用料	冷水供應	配有隔熱外層之銅喉		
				熱水供應	配有隔熱外層之銅喉		

3 Interior Fittings

3. In	terior Fitting	JS							
	Item				Description				
					Туре	Material			
b.	Bathroom	3.	material of bathing facilities	3.1 Shower	Shower set	Chrome plated			
				_		Shower cubicle	Tempered glass and stainless steel		
			(including shower or bath tub, if applicable)	3.2 Bath tub	Bath tub	Enameled cast-iron			
		4.	Size of bath tub	Applicab (except t 4.2 1700mm Applicab Queen T Queen N	(L) x 750mm(W) x 460mm(H) le to all bathrooms with bath tu hose flats as stated in 4.2 of ite (L) x 800mm(W) x 460mm(H) le to the following Master Bathrower 2: flansion at 26/F; se A at 27/F	em 3b in the table)			

	項				描述	
				類型	用料	
b.	浴室	3. 沐浴設施類 3.1 花灑			花灑套裝	鍍鉻
		型及用料 (包括花灑或 浴缸、如適 用)			淋浴間	鋼化玻璃及不銹鋼
				3.2 浴缸	浴缸	搪瓷鑄鐵
		4.	浴缸大小	適用於	毫米(長) x 750 毫米(闊) x 460 於所有設有浴缸的浴室 Þ 3b 項目的 4.2 所描述的單位	<u>, , , , , , , , , , , , , , , , , , , </u>
				4.2 1700 毫米(長) x 800 毫米(闊) x 460 毫米(高) 適用於下列設有浴缸的主人浴室		
				Queen Tower 2: 26 樓的 Queen Mansion ;		
				27 樓的 Penthouse A		

3 Interior Fittings

3. I	nterior Fitti	ngs								
	Item			escription						
			Material							
C.	Kitchen	1. Sink unit	Stainless steel							
		Water supply system	Copper water pipe and hot water sup		ion for cold water supply					
		3. Kitchen cabinet	Material	Finishes	Flat					
	3. Kilcrien cabi		Wooden cabinet	Metal finish, high gloss lacquered finish, glass finish and laminate finish	Applicable to all flats					
		Type of all other fittings and equipment	Other fittings and equipment	Chrome plated sink mixer						
d.	Bedroom	Type and material of fittings	Not Applicable							

	細項			描述			
					用料		
C.	廚房	1. 洗滌盆	不銹鋼				
		2. 供水系統	統 冷水供應及熱水供應均採用配有隔熱外層之銅喉				
		3. 廚櫃	用料	裝修物料	單位		
	3. 厨値		木製櫃	金屬飾面、 高光油漆飾 面、玻璃飯 面及膠板飾 面	適用於所有單位		
		4. 所有其他 裝置及設 備的類型	其他裝置及設 備	鍍鉻冷熱水 龍頭			
d.	睡房	裝置的類型 及用料	不適用				

3 Interior Eittings

3. Interior Fittings				
	Item	Description		
				Туре
e.	Telephone	Location and number of connection points		"Schedule of Mechanical and ns of Residential Flats"
f.	Aerials	Location and number of connection points		"Schedule of Mechanical and ns of Residential Flats"
g.	Electrical installations	Electrical fittings (including safety devices)	Electrical fittings	Faceplate for all switches and power sockets
			Safety devices	Three phases electricity supply with distribution board is provided in all flats
		Whether conduits are concealed or exposed	Conduits are partly concealed and partly exposed ¹	
		Location and number of power points and air- conditioner points	Please refer to the "Schedule of Mechanical and Electrical Provisions of Residential Flats"	
h.	Gas supply	Туре	Towngas	
		System	Gas supply pipe is provided and connected to gas hob for flats	
		Location	For the location of gas connection points, please refer to the "Schedule of Mechanical and Electrical Provisions of Residential Flats"	

Note:

1. Other than those parts of the conduits concealed within concrete, the rest of them are exposed. The exposed conduits may be covered or hidden by false ceilings, bulkheads, cabinets, claddings, non-concrete partition walls, designated pipe ducts or other materials.

3. 室內裝置

	細項	描述		
				類型
e.	電話	接駁點的位置及數目	請參閱「住宅」	單位機電裝置數量説明表」
f.	天線	接駁點的位置及數目	請參閱「住宅」	單位機電裝置數量説明表」
g.	電力裝置	1. 供電附件 (包括安全裝置)	供電附件	提供所有開關掣及插座之面板
			安全裝置	三相電力供應並裝妥配電箱提供於所有單位
		2. 導管是隱藏或外露	導管是部分隱藏及部分外露 1	
		3. 電插座及空調機接 駁點的位置及數目	請參閱「住宅」	單位機電裝置數量説明表」
h.	氣體供應	類型	煤氣	
		系統	單位的煤氣喉接駁煤氣煮食爐	
		位置	煤氣接駁點的 説明表 	位置請參閱「住宅單位機電裝置數量

1. 除部分隱藏於混凝土內之導管外,其他部分的導管均為外露。外露的導管可能被假天花、假 陣、貯存櫃、覆蓋層板、非混凝土間隔牆、指定之管道槽或其他物料遮蓋或掩藏。

3. Interior Fittings

_	. Interior Fittings			
	Item	Description		
i	Washing machine connection	Location	Please refer to the "Schedule of Mechanical and Electrical Provisions of Residential Flats"	
	point	Design	Drain point and water point are provided for Washer Dryer	
j	Water supply	Material of water pipes	Copper water pipes with thermal insulation are provided for cold water supply and hot water supply	
		Whether water pipes are concealed or exposed	Water pipes are partly concealed and partly exposed ¹	
		Whether hot water is available	Hot water supply for Kitchens, Bathrooms and Lavatories	

Note:

1. Other than those parts of the water pipes concealed within concrete, the rest of them are exposed. The water pipes may be covered or hidden by false ceilings, bulkheads, cabinets, claddings, non-concrete partition walls, designated pipe ducts or other materials.

3. 室內裝置

	U. ±	勺衣豆			
		細項	描述		
	i.	洗衣機接 駁點	位置	請參閱「住宅單位機電裝置數量説明表」	
			設計	設有洗衣乾衣機去水及來水接駁喉點	
j.		供水	水管的用料	冷水供應及熱水供應均採用配有隔熱外層之銅喉	
			水管是隱藏或外露	水管是部分隱藏及部分外露 1	
			有否熱水供應	廚房、浴室及洗手間均有熱水供應	

備註:

1. 除部分隱藏於混凝土內之水管外,其他部份的水管均為外露。水管可能被假天花、假陣、貯存 櫃、覆蓋層板、非混凝土間隔牆、指定之管道槽或其他物料遮蓋或掩藏。

4. Miscellaneous

4. IV	. Miscellaneous					
	Item		Description			
			Residential lift			
a.	Lifts	Brand name and model number	Schindler Lift No. L7 to L15: 5500MMR Lift No. L16 to L19: 5500MRL			
		Number of Lifts	13			
		Floors served by them	Lift No. L7: 1/F to 27/F (Crown Tower) Lift No. L8: 1/F to 27/F (Crown Tower) Lift No. L9: 2/F to 27/F (Crown Tower) Lift No. L10: 2/F to 27/F (Queen Tower 1) Lift No. L11: 2/F to 27/F (Queen Tower 1) Lift No. L12: 1/F to 27/F (Queen Tower 1) Lift No. L15: 2/F to 27/F (Queen Tower 2)	Omitted floor numbers: 4/F, 13/F, 14/F and 24/F		
			Lift No. L13: 2/F to 27/F (Queen Tower 2) Lift No. L14: 2/F to 27/F (Queen Tower 2)	Omitted floor numbers: 4/F, 5/F, 13/F, 14/F and 24/F		
			Lift No. L16: G/F to 3/F Lift No. L17: G/F to 3/F Lift No. L18: G/F to 3/F			
			Lift No. L19: 1/F to 5/F	Omitted floor number: 4/F		

The vendor undertakes that if lifts or appliances of the specified brand name or model number are not installed in the Phase, lifts or appliances of comparable quality will be installed.

4. 雜項

	細項		描述	
			住宅升降機	
a.	升降機	品牌名稱及產品型號	迅達 L7 至 L15 號升降機 : 5500MMR L16 至 L19 號升降機 : 5500MRL	
		升降機的數目	13	
		升降機到達的樓層	L7 號升降機: 1 樓至 27 樓(Crown Tower) L8 號升降機: 1 樓至 27 樓(Crown Tower) L9 號升降機: 2 樓至 27 樓(Crown Tower) L10 號升降機: 2 樓至 27 樓(Queen Tower 1) L11 號升降機: 2 樓至 27 樓(Queen Tower 1) L12 號升降機: 1 樓至 27 樓(Queen Tower 1) L15 號升降機: 2 樓至 27 樓(Queen Tower 2)	被的號樓 報數: 4樓樓 14樓 24樓
			L13 號升降機:2 樓至 27 樓(Queen Tower 2) L14 號升降機:2 樓至 27 樓(Queen Tower 2)	被 的 號 樓 法 層 號 樓 樓 、
			L16 號升降機:地下至 3 樓 L17 號升降機:地下至 3 樓 L18 號升降機:地下至 3 樓	
			L19 號升降機:1 樓至 5 樓	被略去 的樓層 號數: 4 樓

賣方承諾如期數中沒有安裝指明的品牌名稱或產品型號的升降機或設備,便會安裝品質相若的升降機 或設備。

4. Miscellaneous

4. IVI	4. Miscellaneous						
	Item		Desci	ription			
b.	Letter box	Material	Stainless steel				
C.	Refuse collection	Means of refuse collection	Collected by cleaners				
		Location of refuse room	Refuse Storage and Material Recovery Room is provided in the common area of each residential floor. Refuse Storage and Material Recovery Chamber is provided on G/F				
		Water meter	Electricity meter	Gas meter			
d.	Water meter, electricity meter and gas meter	Location	Water meter for each flat inside Water Meter Cabinet on each floor	Electricity meter for each flat inside Electric Meter Room on each floor	Gas meter for each flat inside each Kitchen		
		Whether they are separate or communal meters for residential properties	Separate meter	Separate meter	Separate meter		

4. 雜項

4. 种	4. 稚垻						
	細項			描述			
b.	信箱	用料	不銹鋼				
C.	垃圾收集	垃圾收集的方 法	由清潔工人收集垃圾				
		垃圾房的位置	各住宅樓層之公用地方均設有垃圾及物料回收房,垃圾及物料回收站設於地下				
d.	水錶、電錶及氣體錶	位置	各單位水錶設於每 樓層之水錶櫃內	各單位電錶設於每 樓層之電錶房內	各單位氣體錶設於 各廚房內		
		就住宅單位而 言是獨立抑或 公用的錶	獨立錶	獨立錶	獨立錶		

5. Security Facilities

5. Security racii	5. Security Facilities			
Item		Description		
Security system and equipment (including details of built-in provisions and	Access control and security system	Smart card, facial recognition and QR code visitor verification access control system are installed at residential entrance lobby at G/F to 3/F, 5/F & 6/F and clubhouse for residents' or visitors' access		
their locations)		Smart card and mobile app access control system are installed at residential lift cars for resident access		
	CCTV	CCTV cameras are installed at carpark, boundary fence wall, residential entrance lobbies, staircase exits at roof and all lifts connecting to the G/F caretaker office		
	Intrusion detection system	Electric security fence is installed along the western and north- eastern boundary fence walls		
		Thermo-detection cameras are installed at boundary fence wall connecting to the G/F caretaker office		

5. 保安設施

細項		—————————————————————————————————————
保安系統及設備 (包括嵌入式的裝置的細節及其位置)	入口通道控制及保安系統	地下至 3 樓、5 樓及 6 樓住宅入口大堂及會所裝有智能 咭、人面識別及二維碼訪客識別管制系統供住客或訪客進 出 住客升降機裝有智能咭及流動應用程式管制系統供住客進 出
	閉路電視	停車場、邊界圍牆、住宅入口大堂、天台之樓梯出口及所 有升降機均裝有閉路電視連接地下管理處
	入侵偵測系統	期數西面及東北面的邊界圍牆裝有防盜電網 邊界圍牆裝有熱像儀連接地下管理處

6. Appliances

Item	Description	
Appliances	For the brand name and model number, please refer to the	"Appliance Schedule"

The vendor undertakes that if lifts or appliances of the specified brand name or model number are not installed in the Phase, lifts or appliances of comparable quality will be installed.

6. 設備

▼	Mella				
細項	描述				
設備	有關品牌名稱及產品型號,請參閱「設備説明表」				

賣方承諾如期數中沒有安裝指明的品牌名稱或產品型號的升降機或設備,便會安裝品質相若的升降機或 設備。

Appliance Schedule - Kitchen, Living Room and Dining Room, Utility Room, Private Garden, Flat Roof and Roof 設備説明表 - 廚房、客廳及飯廳、工作間、私人花園、平台及天台

	Crown Tower			6/F 6樓	
Location 位置	Appliance 設備	Brand Name 品牌名稱	Model No. 產品型號	Garden Suite A	Garden Suite B
	Steam Oven 蒸爐	Miele	DG 7240	1	1
	Oven 焗爐	Miele	H 7860 BP	1	1
	Induction Hob 電磁爐	Miele	CS 1212-1 i	1	✓
	Gas Hob 煤氣爐	Miele	CS 1018 G	✓	✓
	Gas nob (未来),應	ivilele	CS 1013-1	✓	✓
	Exhaust Hood 抽油煙機	Miele	Miele DA 4298 W		1
Kitchen 廚房	Washer Dryer 洗衣乾衣機	Siemens 西門子	WK14D321HK	1	1
	Refrigerator 雪櫃	Fisher & Paykel RS90A2		1	1
	Wine Cellar 酒櫃	Miele KWT 6321 UG		1	✓
	Dish Washer 洗碗碟機	Miele G 7150 SCVi		1	✓
	Electric Water Heater 電熱水爐	STIEBEL ELTRON DHM 6 斯寶亞創		✓	✓
		Östberg	LPK 200A1	√	✓
	Exhaust Fan 抽氣扇	奧斯博格	LPK 125B1-r	✓	✓
Living Room and Dining Room	Tablet 平板電腦	Apple 蘋果	A2604	1	✓
客廳及飯廳	Router 路由器	TP-LINK	TL-HKR479GPE-AC	✓	1
Private Garden 私人花園	Electric Water Heater 電熱水爐	STIEBEL ELTRON 斯寶亞創	DHB-E27 LCD		1

The Vendor undertakes that if lifts or appliances of the specified brand name or model number are not installed in the Phase, lifts or appliances of comparable quality will be installed. 賣方承諾如期數中沒有安裝指明的品牌名稱或產品型號的升降機或設備,便會安裝品質相若的升降機或設備。

Notes:

- 1. The symbol "√" as shown in the above table denotes "Provided".
- 2. The symbol " " as shown in the above table denotes "Not Provided".
- 3. The symbol " / " as shown in the above table denotes "Not Applicable".

- 1. 上表 "✓" 代表「提供」。
- 2. 上表 " " 代表「不提供」。
- 3. 上表 "/"代表「不適用」。

Appliance Schedule - Kitchen, Living Room and Dining Room, Utility Room, Private Garden, Flat Roof and Roof 設備説明表 - 廚房、客廳及飯廳、工作間、私人花園、平台及天台

	Crown Tower				F, 15/F - 23 §、15樓至2	
Location 位置	Appliance 設備	Brand Name 品牌名稱	Model No. 產品型號	A	B	C
	Combi Steam Microwave Oven 微波蒸焗爐	Siemens 西門子	CP565AGS0B	-	✓	-
	Steam Oven 蒸爐	Miele	DG 7240	1	-	1
	Oven 焗爐	Miele	H 7860 BP	1	-	1
	Induction Hob 電磁爐	Siemens 西門子	EH375FBB1E	-	1	-
		Miele	CS 1212-1 i	1	-	1
		Siemens ER3B6AB70X - ER3B6BB70X -	1	-		
	Gas Hob 煤氣爐	西門子	ER3B6BB70X	-	1	-
Kitchen		Miele	CS 1018 G	✓	-	1
廚房			CS 1013-1	✓	-	1
	Exhaust Hood 抽油煙機	Siemens 西門子	LI97SA530B	-	1	-
	EXHAUST 1000 Ja/A/E/JS	Miele	DA 4298 W	- / -		1
	Washer Dryer 洗衣乾衣機	Siemens 西門子	WK14D321HK	1	1	1
	Refrigerator 雪櫃	Fisher & Paykel 飛雪	RS90A2	1	1	1
	Wine Cellar 酒櫃	Vintec	V20SGES3	-	1	-
	Willia Jeliai /自lia	Miele	KWT 6321 UG	✓	-	1
	Electric Water Heater 電熱水爐	STIEBEL ELTRON 斯寶亞創	DHM 6	1	1	1

The Vendor undertakes that if lifts or appliances of the specified brand name or model number are not installed in the Phase, lifts or appliances of comparable quality will be installed. 賣方承諾如期數中沒有安裝指明的品牌名稱或產品型號的升降機或設備,便會安裝品質相若的升降機或設備。

1. The symbol "√" as shown in the above table denotes "Provided".

Notes:

2. The symbol " - " as shown in the above table denotes "Not Provided".

3. The symbol " / " as shown in the above table denotes "Not Applicable".

- 1. 上表 "✓" 代表「提供」。
- 2. 上表 " " 代表「不提供」。
- 3. 上表 "/"代表「不適用」。

Appliance Schedule - Kitchen, Living Room and Dining Room, Utility Room, Private Garden, Flat Roof and Roof 設備説明表 - 廚房、客廳及飯廳、工作間、私人花園、平台及天台

	Crown Tower					7/F - 12/F, 15/F - 23/F & 25/F 7樓至12樓、15樓至23樓及25樓		
Location 位置	Appliance 設備	Brand Name 品牌名稱	Model No. 產品型號	А	В	С		
			LPK 125B1	•	✓	1		
Kitchen 廚房	Exhaust Fan 抽氣扇	Östberg 奧斯博格	LPK 200A1	>	-	✓		
			LPK 125B1-r	>	✓	✓		
Living Room and Dining Room 客廳及飯廳	Tablet 平板電腦	Apple 蘋果	A2604	√	1	1		
	Router 路由器	TP-LINK	TL-HKR479GPE-AC	1	✓	1		

The Vendor undertakes that if lifts or appliances of the specified brand name or model number are not installed in the Phase, lifts or appliances of comparable quality will be installed. 賣方承諾如期數中沒有安裝指明的品牌名稱或產品型號的升降機或設備,便會安裝品質相若的升降機或設備。

Notes:

- 1. The symbol "√" as shown in the above table denotes "Provided".
- 2. The symbol " " as shown in the above table denotes "Not Provided".
- 3. The symbol " / " as shown in the above table denotes "Not Applicable".

- 1. 上表 "✔" 代表「提供」。
- 2. 上表 "-"代表「不提供」。
- 3. 上表 " / " 代表「不適用」。

Appliance Schedule - Kitchen, Living Room and Dining Room, Utility Room, Private Garden, Flat Roof and Roof 設備説明表 - 廚房、客廳及飯廳、工作間、私人花園、平台及天台

	Crown Tower			26 26	S/F	27/F 27樓	
Location 位置	Appliance 設備	Brand Name 品牌名稱	Model No. 產品型號	Villa A	Villa B	Penthouse A	Penthouse B
12.44	Steam Oven 蒸爐	Miele	DG 7240	✓	✓	✓	✓
	Oven 焗爐	Miele	H 7860 BP	✓	1	1	1
	Induction Hob 電磁爐	Miele	CS 1212-1 i	✓	1	1	✓
	Gas Hob 煤氣爐	Miolo	CS 1018 G	✓	1	1	1
	Gas nob 凉彩,媼	Miele	CS 1013-1	✓	1	✓	Penthouse B ✓ ✓
	Exhaust Hood 抽油煙機	Miele	DA 4298 W	✓	1	1	1
Kitchen 廚房	Washer Dryer 洗衣乾衣機	Siemens 西門子	WK14D321HK	✓	1	1	1
	Refrigerator 雪櫃	Fisher & Paykel 飛雪	RS90A2	✓	1	✓	✓
	Wine Cellar 酒櫃	Miele	KWT 6321 UG	✓	✓	✓	✓
	Dish Washer 洗碗碟機	Miele	G 7150 SCVi	✓	1	1	1
	Electric Water Heater 電熱水爐	STIEBEL ELTRON 斯寶亞創	DHM 6	✓	1	1	1
	Exhaust Can 协复巨	Östberg	LPK 200A1	✓	✓	✓	✓
	Exhaust Fan 抽氣扇	奧斯博格	LPK 125B1-r	✓	1	1	1
Living Room and Dining Room	Tablet 平板電腦	Apple 蘋果	A2604	✓	1	1	1
客廳及飯廳	Router 路由器	TP-LINK	TL-HKR479GPE-AC	✓	/	/	✓

The Vendor undertakes that if lifts or appliances of the specified brand name or model number are not installed in the Phase, lifts or appliances of comparable quality will be installed.

賣方承諾如期數中沒有安裝指明的品牌名稱或產品型號的升降機或設備,便會安裝品質相若的升降機或設備。 Notes:

- 1. The symbol "√" as shown in the above table denotes "Provided".
- 2. The symbol " " as shown in the above table denotes "Not Provided".
- 3. The symbol " / " as shown in the above table denotes "Not Applicable".

- 1. 上表 "✔" 代表「提供」。
- 2. 上表 " " 代表「不提供」。
- 3. 上表 " / " 代表「不適用」。

Appliance Schedule - Kitchen, Living Room and Dining Room, Utility Room, Private Garden, Flat Roof and Roof 設備説明表 - 廚房、客廳及飯廳、工作間、私人花園、平台及天台

	Crown Tower				b/F 樓	27/F 27樓	
Location 位置	Appliance 設備	Brand Name 品牌名稱	Model No. 產品型號	Villa A	Villa B	Penthouse A	Penthouse B
Flat Roof 平台	Electric Water Heater 電熱水爐	STIEBEL ELTRON 斯寶亞創	DHB-E27 LCD	-	1	1	1
Roof 天台	Electric Water Heater 電熱水爐	STIEBEL ELTRON 斯寶亞創	DHB-E27 LCD	1	1	1	✓

The Vendor undertakes that if lifts or appliances of the specified brand name or model number are not installed in the Phase, lifts or appliances of comparable quality will be installed.

賣方承諾如期數中沒有安裝指明的品牌名稱或產品型號的升降機或設備,便會安裝品質相若的升降機或設備。 Notes:

- 1. The symbol "√" as shown in the above table denotes "Provided".
- 2. The symbol " " as shown in the above table denotes "Not Provided".
- 3. The symbol " / " as shown in the above table denotes "Not Applicable".

- 1. 上表 "✔" 代表「提供」。
- 2. 上表 "-"代表「不提供」。
- 3. 上表 " / " 代表「不適用」。

Appliance Schedule - Kitchen, Living Room and Dining Room, Utility Room, Private Garden, Flat Roof and Roof 設備説明表 - 廚房、客廳及飯廳、工作間、私人花園、平台及天台

	Queen Tower 1			6,65	
Location 位置	Appliance 設備	Brand Name 品牌名稱	Model No. 產品型號	Garden Suite A	Garden Suite B
	Steam Oven 蒸爐	Miele	DG 7240	1	✓
	Oven 焗爐	Miele	H 7860 BP	1	1
	Induction Hob 電磁爐	Miele	CS 1212-1 i	✓	✓
	Gas Hob 煤氣爐	Miele	CS 1018 G	✓	1
	Gas nob /殊来(應	ivilele	CS 1013-1	✓	✓
	Exhaust Hood 抽油煙機	Miele DA 4298 W		1	✓
Kitchen 廚房	Washer Dryer 洗衣乾衣機	Siemens 西門子	WK14D321HK	1	√
	Refrigerator 雪櫃	Fisher & Paykel 飛雪	RS90A2	1	1
	Wine Cellar 酒櫃	Miele	KWT 6321 UG	✓	✓
	Dish Washer 洗碗碟機	Miele	G 7150 SCVi	1	✓
	Electric Water Heater 電熱水爐	STIEBEL ELTRON 斯寶亞創	DHM 6	1	✓
	Exhaust Fan 抽氣扇	Östberg	LPK 200A1	✓	✓
	EXTIGUST FAIT 抽来(房)	奥斯博格	LPK 125B1-r	✓	✓
Living Room and Dining Room	Tablet 平板電腦	Apple 蘋果	A2604	1	✓
客廳及飯廳	Router 路由器	TP-LINK	TL-HKR479GPE-AC	1	✓
Private Garden 私人花園	Electric Water Heater 電熱水爐	STIEBEL ELTRON 斯寶亞創	DHB-E27 LCD	1	✓

The Vendor undertakes that if lifts or appliances of the specified brand name or model number are not installed in the Phase, lifts or appliances of comparable quality will be installed. 賣方承諾如期數中沒有安裝指明的品牌名稱或產品型號的升降機或設備,便會安裝品質相若的升降機或設備。

Notes:

- 1. The symbol "√" as shown in the above table denotes "Provided".
- 2. The symbol " " as shown in the above table denotes "Not Provided".
- 3. The symbol " / " as shown in the above table denotes "Not Applicable".

- 1. 上表 "✔" 代表「提供」。
- 2. 上表 " " 代表「不提供」。
- 3. 上表 " / " 代表「不適用」。

Appliance Schedule - Kitchen, Living Room and Dining Room, Utility Room, Private Garden, Flat Roof and Roof 設備説明表 - 廚房、客廳及飯廳、工作間、私人花園、平台及天台

	Queen Tower 1				/F & 25/F 3樓及25樓	
Location 位置	Appliance 設備	Brand Name 品牌名稱	Model No. 產品型號	A	В	C
	Combi Steam Microwave Oven 微波蒸焗爐	Siemens 西門子	CP565AGS0B	-	1	-
	Steam Oven 蒸爐	Miele	DG 7240	1	-	1
	Oven 焗爐	Miele	H 7860 BP	✓	-	✓
	Induction Hob 電磁爐	Siemens 西門子	EH375FBB1E	-	1	-
	maaatan 1100 - S AAA//AA	Miele	CS 1212-1 i	1	-	1
		Siemens	ER3B6AB70X	-	1	-
	Gas Hob 煤氣爐	西門子	ER3B6BB70X	-	1	-
Kitchen		Miele	CS 1018 G	1	-	1
廚房			CS 1013-1	1	-	1
	Exhaust Hood 抽油煙機	Siemens 西門子	LI97SA530B	-	1	-
	Extradat Frood Jan/a/-E-ix	Miele	DA 4298 W	✓	-	✓
	Washer Dryer 洗衣乾衣機	Siemens 西門子	WK14D321HK	1	1	1
	Refrigerator 雪櫃	Fisher & Paykel 飛雪	RS90A2	1	1	1
	Wine Cellar 酒櫃	Vintec	V20SGES3	-	1	-
	WILLE OCHAL /自1屋	Miele	KWT 6321 UG	1	-	1
	Electric Water Heater 電熱水爐	STIEBEL ELTRON 斯寶亞創	DHM 6	1	1	1

The Vendor undertakes that if lifts or appliances of the specified brand name or model number are not installed in the Phase, lifts or appliances of comparable quality will be installed. 賣方承諾如期數中沒有安裝指明的品牌名稱或產品型號的升降機或設備,便會安裝品質相若的升降機或設備。

Notes:

1. The symbol "√" as shown in the above table denotes "Provided".

2. The symbol " - " as shown in the above table denotes "Not Provided".

3. The symbol " / " as shown in the above table denotes "Not Applicable".

- 1. 上表 "✔" 代表「提供」。
- 2. 上表 " " 代表「不提供」。
- 3. 上表 "/"代表「不適用」。

Notes:

Appliance Schedule - Kitchen, Living Room and Dining Room, Utility Room, Private Garden, Flat Roof and Roof 設備説明表 - 廚房、客廳及飯廳、工作間、私人花園、平台及天台

	Queen Tower 1			7/F - 12/F, 15/F - 23/F & 25/F 7樓至12樓、15樓至23樓及25樓			
Location 位置	Appliance 設備	Brand Name 品牌名稱	Model No. 產品型號	А	В	С	
		LPK 125B1	-	1	-		
Kitchen 廚房	Exhaust Fan 抽氣扇	Östberg 奧斯博格	LPK 200A1	✓	-	✓	
			LPK 125B1-r	1	1	1	
Living Room and	Tablet 平板電腦	Apple 蘋果	A2604	1	1	1	
Dining Room 客廳及飯廳	Router 路由器	TP-LINK	TL-HKR479GPE-AC	1	✓	1	

The Vendor undertakes that if lifts or appliances of the specified brand name or model number are not installed in the Phase, lifts or appliances of comparable quality will be installed. 賣方承諾如期數中沒有安裝指明的品牌名稱或產品型號的升降機或設備,便會安裝品質相若的升降機或設備。

- 1. The symbol "√" as shown in the above table denotes "Provided".
- 2. The symbol " " as shown in the above table denotes "Not Provided".
- 3. The symbol " / " as shown in the above table denotes "Not Applicable".

- 1. 上表 "✔" 代表「提供」。
- 2. 上表 "-"代表「不提供」。
- 3. 上表 " / " 代表「不適用」。

Appliance Schedule - Kitchen, Living Room and Dining Room, Utility Room, Private Garden, Flat Roof and Roof 設備説明表 - 廚房、客廳及飯廳、工作間、私人花園、平台及天台

	Queen Tower 1			26/F 26樓		27/F 27樓	
Location 位置	Appliance 設備	Brand Name 品牌名稱	Model No. 產品型號	Villa A	Villa B	Penthouse A	Penthouse B
	Steam Oven 蒸爐	Miele	DG 7240	✓	✓	✓	✓
	Oven 焗爐	Miele	H 7860 BP	✓	1	✓	✓
	Induction Hob 電磁爐	Miele	CS 1212-1 i	✓	1	✓	✓
	Gas Hob 煤氣爐	Miele	CS 1018 G	✓	1	1	✓
	Gas nob 床来,應	ivileie	CS 1013-1	✓	✓	✓	✓
	Exhaust Hood 抽油煙機	Miele	DA 4298 W	✓	✓	✓	✓
Kitchen 廚房	Washer Dryer 洗衣乾衣機	Siemens 西門子	WK14D321HK	✓	1	1	1
	Refrigerator 雪櫃	Fisher & Paykel 飛雪	RS90A2	✓	1	✓	✓
	Wine Cellar 酒櫃	Miele	KWT 6321 UG	✓	✓	✓	✓
	Dish Washer 洗碗碟機	Miele	G 7150 SCVi	✓	✓	✓	✓
	Electric Water Heater 電熱水爐	STIEBEL ELTRON 斯寶亞創	DHM 6	✓	1	✓	✓
	Exhaust Fan 抽氣扇	Östberg	LPK 200A1	✓	✓	✓	✓
	EXIIaust Fall 抽来网	奥斯博格	LPK 125B1-r	✓	1	✓	✓
Living Room and Dining Room	Tablet 平板電腦	Apple 蘋果	A2604	✓	1	✓	✓
客廳及飯廳	Router 路由器	TP-LINK	TL-HKR479GPE-AC	✓	1	✓	✓

The Vendor undertakes that if lifts or appliances of the specified brand name or model number are not installed in the Phase, lifts or appliances of comparable quality will be installed.

賣方承諾如期數中沒有安裝指明的品牌名稱或產品型號的升降機或設備,便會安裝品質相若的升降機或設備。

- 1. The symbol "√" as shown in the above table denotes "Provided".
- 2. The symbol " " as shown in the above table denotes "Not Provided".
- 3. The symbol " / " as shown in the above table denotes "Not Applicable".

- 1. 上表 "✔" 代表「提供」。
- 2. 上表 " " 代表「不提供」。
- 3. 上表 "/"代表「不適用」。

Appliance Schedule - Kitchen, Living Room and Dining Room, Utility Room, Private Garden, Flat Roof and Roof

設備説明表 - 廚房、客廳及飯廳、工作間、私人花園、平台及天台

	Queen Tower 1				i 才 樓	27/F 27樓		
Location 位置	Appliance 設備	Brand Name 品牌名稱	Model No. 產品型號	Villa A	Villa B	Penthouse A	Penthouse B	
Flat Roof 平台	Electric Water Heater 電熱水爐	STIEBEL ELTRON 斯寶亞創	DHB-E27 LCD	1	-	1	1	
Roof 天台	Electric Water Heater 電熱水爐	STIEBEL ELTRON 斯寶亞創	DHB-E27 LCD	1	1	1	✓	

The Vendor undertakes that if lifts or appliances of the specified brand name or model number are not installed in the Phase, lifts or appliances of comparable quality will be installed.

賣方承諾如期數中沒有安裝指明的品牌名稱或產品型號的升降機或設備,便會安裝品質相若的升降機或設備。 Notes:

- 1. The symbol "√" as shown in the above table denotes "Provided".
- 2. The symbol " " as shown in the above table denotes "Not Provided".
- 3. The symbol " / " as shown in the above table denotes "Not Applicable".

- 1. 上表 "✔" 代表「提供」。
- 2. 上表 "- "代表「不提供」。
- 3. 上表 " / " 代表「不適用」。

Appliance Schedule - Kitchen, Living Room and Dining Room, Utility Room, Private Garden, Flat Roof and Roof 設備説明表 - 廚房、客廳及飯廳、工作間、私人花園、平台及天台

	Queen Tower 2				6. 6.	/F 樓	
Location 位置	Appliance 設備	Brand Name 品牌名稱	Model No. 產品型號	А	В	С	D
	Combi Steam Microwave Oven 微波蒸焗爐	Siemens 西門子	CP565AGS0B	1	1	1	✓
	Induction Hob 電磁爐	Siemens 西門子	EH375FBB1E	1	1	1	✓
	Gas Hob 煤氣爐	Siemens	ER3B6AB70X	✓	1	1	✓
	Substitution of the substi	西門子	ER3B6BB70X	✓	1	1	✓
	Exhaust Hood 抽油煙機	Siemens 西門子	LI97SA530B	✓	1	1	✓
Kitchen 廚房	Washer Dryer 洗衣乾衣機	Siemens 西門子	WK14D321HK	✓	1	1	✓
	Refrigerator 雪櫃	Fisher & Paykel 飛雪	RS90A2	✓	1	1	✓
	Wine Cellar 酒櫃	Vintec	V20SGES3	✓	1	1	✓
	Electric Water Heater 電熱水爐	STIEBEL ELTRON 斯寶亞創	DHM 6	✓	1	1	✓
	 Exhaust Fan 抽氣扇	Östberg	LPK 125B1	✓	1	1	✓
	Extrader ar junyaya	奥斯博格	LPK 125B1-r				✓
Living Room and Dining Room	Tablet 平板電腦	Apple 蘋果	A2604	1	1	1	1
客廳及飯廳	Router 路由器	TP-LINK	TL-HKR479GPE-AC	✓	1	1	✓

The Vendor undertakes that if lifts or appliances of the specified brand name or model number are not installed in the Phase, lifts or appliances of comparable quality will be installed. 賣方承諾如期數中沒有安裝指明的品牌名稱或產品型號的升降機或設備,便會安裝品質相若的升降機或設備。 Notes:

- 1. The symbol "√" as shown in the above table denotes "Provided".
- 2. The symbol " " as shown in the above table denotes "Not Provided".
- 3. The symbol " / " as shown in the above table denotes "Not Applicable".

- 1. 上表 "✔" 代表「提供」。
- 2. 上表 " " 代表「不提供」。
- 3. 上表 "/"代表「不適用」。

Appliance Schedule - Kitchen, Living Room and Dining Room, Utility Room, Private Garden, Flat Roof and Roof 設備説明表 - 廚房、客廳及飯廳、工作間、私人花園、平台及天台

	Queen Tower 2					⁼ , 15/F-23 ŧ、15樓至2		
Location 位置	Appliance 設備	Brand Name 品牌名稱	Model No. 產品型號	А	В	С	D	Е
	Combi Steam Microwave Oven 微波蒸焗爐	Siemens 西門子	CP565AGS0B	1	1	1	1	1
	Induction Hob 電磁爐	Siemens 西門子	EH375FBB1E	✓	1	1	1	✓
	Gas Hob 煤氣爐	Siemens	ER3B6AB70X	✓	✓	1	✓	✓
	Gd3 Fl0b / / / // // // // // // // // // // //	西門子	ER3B6BB70X	✓	1	1	1	1
	Exhaust Hood 抽油煙機	Siemens 西門子	LI97SA530B	✓	1	1	1	1
Kitchen	Washer Dryer 洗衣乾衣機	Siemens 西門子	WK14D321HK	✓	1	1	1	1
廚房	Refrigerator 雪櫃	Fisher & Paykel 飛雪	RS90A2	✓	1	1	1	✓
	Wine Cellar 酒櫃	Vintec	V20SGES3	✓	1	1	1	1
	Electric Water Heater 電熱水爐	STIEBEL ELTRON 斯寶亞創	DHM 6	1	1	1	1	✓
			LPK 200A1	-	✓	-	-	-
	Exhaust Fan 抽氣扇	Östberg 奧斯博格	LPK 125B1	✓	-	1	1	1
			LPK 125B1-r	-	1	-	-	1
Living Room and Dining Room	Tablet 平板電腦	Apple 蘋果	A2604	1	1	1	1	1
客廳及飯廳	Router 路由器	TP-LINK	TL-HKR479GPE-AC	✓	1	✓	/	1

The Vendor undertakes that if lifts or appliances of the specified brand name or model number are not installed in the Phase, lifts or appliances of comparable quality will be installed. 賣方承諾如期數中沒有安裝指明的品牌名稱或產品型號的升降機或設備,便會安裝品質相若的升降機或設備。

1. The symbol "√" as shown in the above table denotes "Provided".

Notes:

- 2. The symbol " " as shown in the above table denotes "Not Provided".
- 3. The symbol " / " as shown in the above table denotes "Not Applicable".

- 1. 上表 "✔" 代表「提供」。
- 2. 上表 "-"代表「不提供」。
- 3. 上表 " / " 代表「不適用」。

Appliance Schedule - Kitchen, Living Room and Dining Room, Utility Room, Private Garden, Flat Roof and Roof 設備説明表 - 廚房、客廳及飯廳、工作間、私人花園、平台及天台

	Queen Tower 2			26, 26,		27/F 27樓	
Location 位置	Appliance 設備	Brand Name 品牌名稱	Model No. 產品型號	Queen Mansion	Villa B	Penthouse A	Penthouse B
	Steam Oven 蒸爐	Miele	DG 7240	-	✓	-	✓
	Steam Combination Oven 蒸焗爐	Miele	DGC 7440	1	-	1	-
	Oven 焗爐	Miele	H 7860 BP	✓	✓	1	1
	Induction Hob 電磁爐	Miele	CS 1212-1 i	1	✓	1	1
	Gas Hob 煤氣爐	Miele	CS 1018 G	✓	✓	1	1
			CS 1013-1	✓	✓	1	1
Kitchen	Exhaust Hood 抽油煙機	Miele	DA 4298 W	1	✓	1	1
廚房	Refrigerator 雪櫃	Fisher & Paykel 飛雪	RS90A2	1	✓	1	1
	Wine Cellar 酒櫃	Miele	KWT 6321 UG	✓	✓	✓	✓
	Dish Washer 洗碗碟機	Miele	G 7150 SCVi	✓	✓	✓	✓
	Coffee Machine 咖啡機	Miele	CVA 7440	✓	-	1	-
	Electric Water Heater 電熱水爐	STIEBEL ELTRON 斯寶亞創	DHM 6	1	✓	1	1
	Exhaust Fan 抽氣扇 奧斯博格	Östberg	LPK 125B1	✓	✓	✓	✓
		LPK 125B1-r	✓	✓	1	1	

The Vendor undertakes that if lifts or appliances of the specified brand name or model number are not installed in the Phase, lifts or appliances of comparable quality will be installed. 賣方承諾如期數中沒有安裝指明的品牌名稱或產品型號的升降機或設備,便會安裝品質相若的升降機或設備。

Notes:

- 1. The symbol "√" as shown in the above table denotes "Provided".
- 2. The symbol " " as shown in the above table denotes "Not Provided".
- 3. The symbol " / " as shown in the above table denotes "Not Applicable".

- 1. 上表 "✔" 代表「提供」。
- 2. 上表 " " 代表「不提供」。
- 3. 上表 "/"代表「不適用」。

Appliance Schedule - Kitchen, Living Room and Dining Room, Utility Room, Private Garden, Flat Roof and Roof 設備説明表 - 廚房、客廳及飯廳、工作間、私人花園、平台及天台

	Queen Tower 2			26 26		27/F 27樓		
Location 位置	Appliance 設備	Brand Name 品牌名稱	Model No. 產品型號	Queen Mansion	Villa B	Penthouse A	Penthouse B	
Dining Room	Tablet 平板電腦	Apple 蘋果	A2604	✓	✓	✓	✓	
	Router 路由器	TP-LINK	TL-HKR479GPE-AC	✓	✓	✓	1	
Utility Room	Washer 洗衣機	Siemens 西門子	WM14W460HK	✓	✓	✓	✓	
工作間	Dryer 乾衣機	Siemens 西門子	WT47W541BY	✓	✓	✓	✓	
Flat Roof 平台	Electric Water Heater 電熱水爐	STIEBEL ELTRON 斯寶亞創	DHB-E27 LCD	✓	-	1	1	
Roof 天台	Electric Water Heater 電熱水爐	STIEBEL ELTRON 斯寶亞創	DHB-E27 LCD	1	1	1	✓	

The Vendor undertakes that if lifts or appliances of the specified brand name or model number are not installed in the Phase, lifts or appliances of comparable quality will be installed. 賣方承諾如期數中沒有安裝指明的品牌名稱或產品型號的升降機或設備,便會安裝品質相若的升降機或設備。

Notes:

1. The symbol "√" as shown in the above table denotes "Provided".

2. The symbol " - " as shown in the above table denotes "Not Provided".

3. The symbol " / " as shown in the above table denotes "Not Applicable".

備註:

1. 上表 "✔" 代表「提供」。

2. 上表 "-"代表「不提供」。

3. 上表 "/"代表「不適用」。

Appliance Schedule - Bathroom and Lavatory

設備説明表 - 浴室及洗手間

	Crown Tower			6/F 6樓		
Location 位置	Appliance 設備	Brand Name 品牌名稱	Model No. 產品型號	Garden Suite A	Garden Suite B	
Master Bathroom	Electric Water Heater 電熱水爐	STIEBEL ELTRON 斯寶亞創	DHB-E27 LCD	✓	✓	
主人浴室	Thermo-ventilator 浴室寶	PANASONIC 樂聲牌	FV-40BE2H	✓	✓	
Bathroom	Electric Water Heater 電熱水爐	STIEBEL ELTRON 斯寶亞創	DHB-E27 LCD	✓	✓	
浴室	Thermo-ventilator 浴室寶	PANASONIC 樂聲牌	FV-40BE2H	✓	✓	
Bathroom 2	Electric Water Heater 電熱水爐	STIEBEL ELTRON 斯寶亞創	DHB-E27 LCD	✓	✓	
浴室2	Thermo-ventilator 浴室寶	PANASONIC 樂聲牌	FV-40BE2H	1	✓	
Lavatory 洗手間	Electric Water Heater 電熱水爐	STIEBEL ELTRON 斯寶亞創	DHB-E 18/21/24 LCD	1	√	

The Vendor undertakes that if lifts or appliances of the specified brand name or model number are not installed in the Phase, lifts or appliances of comparable quality will be installed.

賣方承諾如期數中沒有安裝指明的品牌名稱或產品型號的升降機或設備,便會安裝品質相若的升降機或設備。 Notes:

- 1. The symbol "√" as shown in the above table denotes "Provided".
- 2. The symbol " " as shown in the above table denotes "Not Provided".
- 3. The symbol " / " as shown in the above table denotes "Not Applicable".

- 1. 上表 "✔" 代表「提供」。
- 2. 上表 "-"代表「不提供」。
- 3. 上表 " / " 代表「不適用」。

Appliance Schedule - Bathroom and Lavatory

設備説明表 - 浴室及洗手間

	Crown Tower			7/F - 12/F, 15/F - 23/F & 25/F 7樓至12樓、15樓至23樓及25樓			
Location 位置	Appliance 設備	Brand Name 品牌名稱	Model No. 產品型號	A	В	С	
Master Bathroom	利兵工们		√	1	✓		
主人浴室	Thermo-ventilator 浴室寶	PANASONIC 樂聲牌	FV-40BE2H	√	1	✓	
Bathroom	Electric Water Heater 電熱水爐	STIEBEL ELTRON 斯寶亞創	DHB-E27 LCD	✓	1	✓	
浴室	Thermo-ventilator 浴室寶	PANASONIC 樂聲牌	FV-40BE2H	√	1	✓	
Bathroom 2	Electric Water Heater 電熱水爐	STIEBEL ELTRON 斯寶亞創	DHB-E27 LCD	1	1	✓	
浴室2	Thermo-ventilator 浴室寶	PANASONIC 樂聲牌	FV-40BE2H	1	1	✓	
Lavatory 洗手間	Electric Water Heater 電熱水爐	STIEBEL ELTRON 斯寶亞創	DHB-E 18/21/24 LCD	1	1	✓	

The Vendor undertakes that if lifts or appliances of the specified brand name or model number are not installed in the Phase, lifts or appliances of comparable quality will be installed. 賣方承諾如期數中沒有安裝指明的品牌名稱或產品型號的升降機或設備,便會安裝品質相若的升降機或設備。 Notes:

- 1. The symbol "√" as shown in the above table denotes "Provided".
- 2. The symbol " " as shown in the above table denotes "Not Provided".
- 3. The symbol " / " as shown in the above table denotes "Not Applicable".

- 1. 上表 "✔" 代表「提供」。
- 2. 上表 "-"代表「不提供」。
- 3. 上表 " / " 代表「不適用」。

Appliance Schedule - Bathroom and Lavatory

設備説明表 - 浴室及洗手間

	Crown Tower			26/F 26樓		27/F 27樓	
Location 位置	Appliance 設備	Brand Name 品牌名稱	Model No. 產品型號	Villa A	Villa B	Penthouse A	Penthouse B
Master Bathroom	Master Bathroom Electric Water Heater 電熱水爐		DHB-E27 LCD	√	1	1	✓
主人浴室	Thermo-ventilator 浴室寶	PANASONIC 樂聲牌	FV-40BE2H	√	✓	✓	✓
Bathroom	Electric Water Heater 電熱水爐	STIEBEL ELTRON 斯寶亞創	DHB-E27 LCD	✓	✓	✓	✓
浴室	Thermo-ventilator 浴室寶	PANASONIC 樂聲牌	FV-40BE2H	✓	✓	✓	✓
Bathroom 2	Electric Water Heater 電熱水爐	STIEBEL ELTRON 斯寶亞創	DHB-E27 LCD	✓	✓	✓	✓
浴室2	Thermo-ventilator 浴室寶	PANASONIC 樂聲牌	FV-40BE2H	✓	1	1	✓
Lavatory 洗手間	Electric Water Heater 電熱水爐	STIEBEL ELTRON 斯寶亞創	DHB-E 18/21/24 LCD	√	1	1	✓

The Vendor undertakes that if lifts or appliances of the specified brand name or model number are not installed in the Phase, lifts or appliances of comparable quality will be installed. 賣方承諾如期數中沒有安裝指明的品牌名稱或產品型號的升降機或設備,便會安裝品質相若的升降機或設備。

Notes:

- 1. The symbol "√" as shown in the above table denotes "Provided".
- 2. The symbol " " as shown in the above table denotes "Not Provided".
- 3. The symbol " / " as shown in the above table denotes "Not Applicable".

- 1. 上表 "✔" 代表「提供」。
- 2. 上表 " " 代表「不提供」。
- 3. 上表 "/"代表「不適用」。

Appliance Schedule - Bathroom and Lavatory

設備説明表 - 浴室及洗手間

	Queen Tower 1			6/F 6樓		
Location 位置	Appliance 設備	Brand Name 品牌名稱	Model No. 產品型號	Garden Suite A	Garden Suite B	
Master Bathroom	Electric Water Heater 電熱水爐	STIEBEL ELTRON 斯寶亞創	DHB-E27 LCD	✓	✓	
主人浴室	Thermo-ventilator 浴室寶	PANASONIC 樂聲牌	FV-40BE2H	√	✓	
Bathroom	Electric Water Heater 電熱水爐	STIEBEL ELTRON 斯寶亞創	DHB-E27 LCD	√	✓	
浴室	Thermo-ventilator 浴室寶	PANASONIC 樂聲牌	FV-40BE2H	✓	✓	
Lavatory 洗手間	Electric Water Heater 電熱水爐	STIEBEL ELTRON 斯寶亞創	DHB-E 18/21/24 LCD	✓	✓	

The Vendor undertakes that if lifts or appliances of the specified brand name or model number are not installed in the Phase, lifts or appliances of comparable quality will be installed. 賣方承諾如期數中沒有安裝指明的品牌名稱或產品型號的升降機或設備,便會安裝品質相若的升降機或設備。 Notes:

- 1. The symbol "√" as shown in the above table denotes "Provided".
- 2. The symbol " " as shown in the above table denotes "Not Provided".
- 3. The symbol " / " as shown in the above table denotes "Not Applicable".

- 1. 上表 "✔" 代表「提供」。
- 2. 上表 " " 代表「不提供」。
- 3. 上表 " / " 代表「不適用」。

Appliance Schedule - Bathroom and Lavatory

設備説明表 - 浴室及洗手間

	Queen Tower 1			7/F - 12/F, 15/F - 23/F & 25/F 7樓至12樓、15樓至23樓及25樓			
Location 位置	Appliance 設備	Brand Name 品牌名稱	Model No. 產品型號	Α	В	С	
Master Bathroom	Flectric Water Heater 雲熱水憺		DHB-E27 LCD	1	1	1	
主人浴室	Thermo-ventilator 浴室寶	PANASONIC 樂聲牌	FV-40BE2H	1	✓	√	
Bathroom	Electric Water Heater 電熱水爐	STIEBEL ELTRON 斯寶亞創	DHB-E27 LCD	1	✓	√	
浴室	Thermo-ventilator 浴室寶	PANASONIC 樂聲牌	FV-40BE2H	1	1	1	
Lavatory 洗手間	Electric Water Heater 電熱水爐	STIEBEL ELTRON 斯寶亞創	DHB-E 18/21/24 LCD	1	1	1	

The Vendor undertakes that if lifts or appliances of the specified brand name or model number are not installed in the Phase, lifts or appliances of comparable quality will be installed. 賣方承諾如期數中沒有安裝指明的品牌名稱或產品型號的升降機或設備,便會安裝品質相若的升降機或設備。

Notes:

- 1. The symbol "√" as shown in the above table denotes "Provided".
- 2. The symbol " " as shown in the above table denotes "Not Provided".
- 3. The symbol " / " as shown in the above table denotes "Not Applicable".

- 1. 上表 "✔" 代表「提供」。
- 2. 上表 " " 代表「不提供」。
- 3. 上表 " / " 代表「不適用」。

Appliance Schedule - Bathroom and Lavatory

設備説明表 - 浴室及洗手間

	Queen Tower 1			26/F 26樓		27/F 27樓	
Location 位置	Appliance 設備	Brand Name 品牌名稱	Model No. 產品型號	Villa A	Villa B	Penthouse A	Penthouse B
Master Bathroom		STIEBEL ELTRON 斯寶亞創	DHB-E27 LCD	✓	✓	✓	✓
主人浴室	Thermo-ventilator 浴室寶	PANASONIC 樂聲牌	FV-40BE2H	✓	✓	✓	✓
Bathroom	Electric Water Heater 電熱水爐	STIEBEL ELTRON 斯寶亞創	DHB-E27 LCD	✓	✓	✓	✓
浴室	Thermo-ventilator 浴室寶	PANASONIC 樂聲牌	FV-40BE2H	√	1	1	1
Lavatory 洗手間	Electric Water Heater 電熱水爐	STIEBEL ELTRON 斯寶亞創	DHB-E 18/21/24 LCD	/	√	1	✓

The Vendor undertakes that if lifts or appliances of the specified brand name or model number are not installed in the Phase, lifts or appliances of comparable quality will be installed.

賣方承諾如期數中沒有安裝指明的品牌名稱或產品型號的升降機或設備,便會安裝品質相若的升降機或設備。 Notes:

1. The symbol "√" as shown in the above table denotes "Provided".

- 2. The symbol " " as shown in the above table denotes "Not Provided".
- 3. The symbol " / " as shown in the above table denotes "Not Applicable".

- 1. 上表 "✔" 代表「提供」。
- 2. 上表 " " 代表「不提供」。
- 3. 上表 " / " 代表「不適用」。

Appliance Schedule - Bathroom and Lavatory

設備説明表 - 浴室及洗手間

	Queen Tower 2			6/F 6樓				
Location 位置	Appliance 設備	Brand Name 品牌名稱	Model No. 產品型號	А	В	С	D	
Master Bathroom 主 / 公宏	Electric Water Heater 電熱水爐	STIEBEL ELTRON 斯寶亞創	DHB-E27 LCD	1	1	1	✓	
	Thermo-ventilator 浴室寶	PANASONIC 樂聲牌	FV-40BE2H	✓	1	1	✓	
Bathroom	Electric Water Heater 電熱水爐	STIEBEL ELTRON 斯寶亞創	DHB-E27 LCD	✓	✓	1	✓	
浴室	Thermo-ventilator 浴室寶	PANASONIC 樂聲牌	FV-40BE2H	✓	✓	1	✓	
Lavatory	Electric Water Heater 電熱水爐	STIEBEL ELTRON 斯寶亞創	DHB-E 18/21/24 LCD	✓	1	1	✓	
洗手間	Exhaust Fan 抽氣扇	OSTBERG 奥斯博格	LPK 125B1-r	1	1	1	-	

The Vendor undertakes that if lifts or appliances of the specified brand name or model number are not installed in the Phase, lifts or appliances of comparable quality will be installed. 賣方承諾如期數中沒有安裝指明的品牌名稱或產品型號的升降機或設備,便會安裝品質相若的升降機或設備。

Notes:

1. The symbol "√" as shown in the above table denotes "Provided".

2. The symbol " - " as shown in the above table denotes "Not Provided".

3. The symbol " / " as shown in the above table denotes "Not Applicable".

備註:

1. 上表 "✔" 代表「提供」。

2. 上表 "-"代表「不提供」。

3. 上表 "/"代表「不適用」。

Appliance Schedule - Bathroom and Lavatory

設備説明表 - 浴室及洗手間

	Queen Tower 2			7/F - 12/F, 15/F - 23/F & 25/F 7樓至12樓、15樓至23樓及25樓					
Location 位置	Appliance 設備	Brand Name 品牌名稱	Model No. 產品型號	Α	В	С	D	Е	
Master Bathroom Electric Water Heater 電熱水爐		STIEBEL ELTRON 斯寶亞創	DHB-E27 LCD	1	1	1	1	✓	
主人浴室	Thermo-ventilator 浴室寶	PANASONIC 樂聲牌	FV-40BE2H	1	1	1	1	1	
Bathroom	Electric Water Heater 電熱水爐	STIEBEL ELTRON 斯寶亞創	DHB-E27 LCD	1	1	1	1	1	
浴室	Thermo-ventilator 浴室寶	PANASONIC 樂聲牌	FV-40BE2H	✓	1	1	1	✓	
Lavatory	Electric Water Heater 電熱水爐	STIEBEL ELTRON 斯寶亞創	STIEBEL ELTRON DHB-F 18/21/24 I CD		1	1	1	1	
洗手間	Exhaust Fan 抽氣扇	OSTBERG 奧斯博格	LPK 125B1-r	√	_	1	1	-	

The Vendor undertakes that if lifts or appliances of the specified brand name or model number are not installed in the Phase, lifts or appliances of comparable quality will be installed. 賣方承諾如期數中沒有安裝指明的品牌名稱或產品型號的升降機或設備,便會安裝品質相若的升降機或設備。 Notes:

- 1. The symbol "√" as shown in the above table denotes "Provided".
- 2. The symbol " " as shown in the above table denotes "Not Provided".
- 3. The symbol " / " as shown in the above table denotes "Not Applicable".

- 1. 上表 "✔" 代表「提供」。
- 2. 上表 " " 代表「不提供」。
- 3. 上表 " / " 代表「不適用」。

Appliance Schedule - Bathroom and Lavatory

設備説明表 - 浴室及洗手間

	Queen Tower 2			26/F 26樓		27/F 27樓	
Location 位置	Appliance 設備	Brand Name 品牌名稱	Model No. 產品型號	Queen Mansion	Villa B	Penthouse A	Penthouse B
Master Bathroom	Electric Water Heater 電熱水爐	STIEBEL ELTRON 斯寶亞創	DHB-E27 LCD	√	√	✓	✓
	Thermo-ventilator 浴室寶	PANASONIC 樂聲牌	FV-40BE2H	√	√	✓	✓
Bathroom 2	Electric Water Heater 電熱水爐	STIEBEL ELTRON 斯寶亞創	DHB-E27 LCD	✓	✓	✓	*
浴室2	Thermo-ventilator 浴室寶	PANASONIC 樂聲牌	FV-40BE2H	✓	✓	✓	✓
Bathroom 3	Electric Water Heater 電熱水爐	STIEBEL ELTRON 斯寶亞創	DHB-E27 LCD	√	√	✓	✓
浴室3	Thermo-ventilator 浴室寶	PANASONIC 樂聲牌	FV-40BE2H	√	✓	✓	✓
Lavatory 洗手間	Electric Water Heater 電熱水爐	STIEBEL ELTRON 斯寶亞創	DHB-E 18/21/24 LCD	/	✓	✓	✓

The Vendor undertakes that if lifts or appliances of the specified brand name or model number are not installed in the Phase, lifts or appliances of comparable quality will be installed.

賣方承諾如期數中沒有安裝指明的品牌名稱或產品型號的升降機或設備,便會安裝品質相若的升降機或設備。 Notes:

- 1. The symbol "√" as shown in the above table denotes "Provided".
- 2. The symbol " " as shown in the above table denotes "Not Provided".
- 3. The symbol " / " as shown in the above table denotes "Not Applicable".

- 1. 上表 "✔" 代表「提供」。
- 2. 上表 "-"代表「不提供」。
- 3. 上表 "/"代表「不適用」。

Appliance Schedule - Air-Conditioner

設備説明表 - 冷氣機

	Crov	wn Tower		6	/F 樓
Location 位置	Appliance 設備	Brand Name 品牌名稱	Model No. (Indoor Unit / Outdoor Unit) 產品型號 (室內機 / 室外機)	Garden Suite A	Garden Suite B
Living Room and Dining Room 客廳及飯廳	Split Type Air-Conditioner 分體式冷氣機		ASWG24LFCB / AOWG24LFCB	✓(2)	√ (2)
Master Bedroom	Split Type Air-Conditioner		ASHG12LMCA / AOHG24LAT3	✓ *	✓ *
主人睡房	分體式冷氣機		ASHG12LMCA / AOHG24LAT3	√ #	√ #
Bedroom 2 睡房2	Split Type Air-Conditioner 分體式冷氣機		ASWG12LMCB / AOWG12LMCB	✓	✓
Bedroom 3 睡房3	Split Type Air-Conditioner 分體式冷氣機	GENERAL 珍寶	ASHG09LMCA / AOHG24LAT3	√ *	√ *
Bedroom 4 睡房4	Split Type Air-Conditioner 分體式冷氣機		ASHG09LMCA / AOHG24LAT3	√ #	√ #
Kitchen 廚房	Split Type Air-Conditioner 分體式冷氣機		ARHG12LLTB / AOHG24LAT3	√ ^	✓^
Utility Room 工作間	Split Type Air-Conditioner 分體式冷氣機		ASHG09LMCA / AOHG24LAT3	✓^	√ ^

The Vendor undertakes that if lifts or appliances of the specified brand name or model number are not installed in the Phase, lifts or appliances of comparable quality will be installed. 賣方承諾如期數中沒有安裝指明的品牌名稱或產品型號的升降機或設備,便會安裝品質相若的升降機或設備。

Notes:

- 1. The symbol "√" as shown in the above table denotes "Provided".
- 2. The symbol " " as shown in the above table denotes "Not Provided".
- 3. The symbol " / " as shown in the above table denotes "Not Applicable".
- 4. (): Number of Indoor Unit
- 5. *: Shared Outdoor Unit
- 6. #: Shared Outdoor Unit
- 7. ^: Shared Outdoor Unit

- 1. 上表 "✔" 代表「提供」。
- 2. 上表 " " 代表「不提供」。
- 3. 上表 "/"代表「不適用」。
- 4. (): 室內機數量
- 5. *: 共用室外機
- 6. #: 共用室外機
- 7. ^: 共用室外機

Appliance Schedule - Air-Conditioner

設備説明表 - 冷氣機

	Crov	vn Tower		7/F - 12/F, 15/F - 23/F & 25/F 7樓至12樓、15樓至23樓及25樓		
Location 位置	Appliance 設備	Brand Name 品牌名稱	Model No. (Indoor Unit / Outdoor Unit) 產品型號 (室內機 / 室外機)	А	В	С
Living Room and Dining Room	Split Type Air-Conditioner		ASWG24LFCB / AOWG24LFCB	√ (2)	-	√ (2)
客廳及飯廳	分體式冷氣機		ASWG18LFCB / AOWG18LFCB	-	√ (2)	-
Master Bedroom	Split Type Air-Conditioner		ASHG12LMCA / AOHG24LAT3	✓ *	✓*	√ *
主人睡房	分體式冷氣機		ASHG12LMCA / AOHG24LAT3	√ #	-	√ #
Bedroom 2	Split Type Air-Conditioner] [ASWG12LMCB / AOWG12LMCB	1	-	1
睡房2	分體式冷氣機	GENERAL	ASHG09LMCA / AOHG24LAT3	-	✓*	-
Bedroom 3	Split Type Air-Conditioner	珍寶	ASHG09LMCA / AOHG24LAT3	✓ *	-	√ *
睡房3	分體式冷氣機		ASHG09LMCA / AOHG18LAT3	-	√ #	-
Bedroom 4 睡房4	Split Type Air-Conditioner 分體式冷氣機		ASHG09LMCA / AOHG24LAT3	√ #	1	√ #
Kitchen 廚房	Split Type Air-Conditioner 分體式冷氣機		ARHG12LLTB / AOHG24LAT3	✓^	-	✓^
Utility Room	Split Type Air-Conditioner		ASHG09LMCA / AOHG24LAT3	✓^	-	✓^
工作間	分體式冷氣機		ASHG09LMCA / AOHG18LAT3	-	√ #	-

The Vendor undertakes that if lifts or appliances of the specified brand name or model number are not installed in the Phase, lifts or appliances of comparable quality will be installed. 賣方承諾如期數中沒有安裝指明的品牌名稱或產品型號的升降機或設備,便會安裝品質相若的升降機或設備。

- 1. The symbol "√" as shown in the above table denotes "Provided".
- 2. The symbol " " as shown in the above table denotes "Not Provided".
- 3. The symbol " / " as shown in the above table denotes "Not Applicable".
- 4. (): Number of Indoor Unit
- 5. *: Shared Outdoor Unit

Notes:

- 6. #: Shared Outdoor Unit
- 7. ^: Shared Outdoor Unit

- 1. 上表 "✔" 代表「提供」。
- 2. 上表 "-"代表「不提供」。
- 3. 上表 "/"代表「不適用」。
- 4. (): 室內機數量
- 5. *: 共用室外機
- 6. #: 共用室外機
- 7. ^: 共用室外機

Appliance Schedule - Air-Conditioner

設備説明表 - 冷氣機

	Crov	wn Tower		26 26		27 27	//F /樓
Location 位置	Appliance 設備	Brand Name 品牌名稱	Model No. (Indoor Unit / Outdoor Unit) 產品型號 (室內機 / 室外機)	Villa A	Villa B	Penthouse A	Penthouse B
Living Room and Dining Room	Split Type Air-Conditioner		ASWG24LFCB / AOWG24LFCB	√ (2)	√ (2)	√ (2)	√ (2)
客廳及飯廳	分體式冷氣機		ASWG18LFCB / AOWG18LFCB	-	✓	-	✓
			ASWG12LMCB / AOWG12LMCB	-	-	√ (2)	-
Master Bedroom 主人睡房	- Proc. 24 Proc. 27 P		ASHG12LMCA / AOHG24LAT3	✓ *	✓ *	-	✓*
			ASHG12LMCA / AOHG24LAT3	√ #	√ #	-	√ #
Bedroom 2	Split Type Air-Conditioner	GENERAL 珍寶	ASWG12LMCB / AOWG12LMCB	✓	✓	-	✓
睡房2	分體式冷氣機		ASHG12LMCA / AOHG24LAT3	-	-	√ *	-
Bedroom 3 睡房3	Split Type Air-Conditioner 分體式冷氣機		ASHG09LMCA / AOHG24LAT3	√ *	√ *	✓*	√ *
Bedroom 4 睡房4	Split Type Air-Conditioner 分體式冷氣機		ASHG09LMCA / AOHG24LAT3	√ #	√ #	1	√ #
Kitchen 廚房	Split Type Air-Conditioner 分體式冷氣機		ARHG12LLTB / AOHG24LAT3	√ ^	√ ^	√ ^	✓^
Utility Room 工作間	Split Type Air-Conditioner 分體式冷氣機		ASHG09LMCA / AOHG24LAT3	√ ^	√ ^	√ ^	✓^

The Vendor undertakes that if lifts or appliances of the specified brand name or model number are not installed in the Phase, lifts or appliances of comparable quality will be installed. 賣方承諾如期數中沒有安裝指明的品牌名稱或產品型號的升降機或設備,便會安裝品質相若的升降機或設備。

Notes:

1. The symbol " $\sqrt{\ }$ " as shown in the above table denotes "Provided".

2. The symbol " - " as shown in the above table denotes "Not Provided".

3. The symbol " / " as shown in the above table denotes "Not Applicable".

4. (): Number of Indoor Unit

5. *: Shared Outdoor Unit

6. #: Shared Outdoor Unit

7. ^: Shared Outdoor Unit

備註:

1. 上表 "✔" 代表「提供」。

2. 上表 " - " 代表「不提供」。

3. 上表 "/"代表「不適用」。

4. (): 室內機數量

5. *: 共用室外機

6. #: 共用室外機

7. ^: 共用室外機

Appliance Schedule - Air-Conditioner

設備説明表 - 冷氣機

	Quee	n Tower 1		6/F 6樓		
Location 位置	Appliance 設備	Brand Name 品牌名稱	Model No. (Indoor Unit / Outdoor Unit) 產品型號 (室內機 / 室外機)	Garden Suite A	Garden Suite B	
Living Room and Dining Room 客廳及飯廳	Split Type Air-Conditioner 分體式冷氣機		ASWG24LFCB / AOWG24LFCB	√ (2)	√ (2)	
Master Bedroom 主人睡房	Split Type Air-Conditioner 分體式冷氣機		ASWG18LFCB / AOWG18LFCB	✓	✓	
Bedroom 2	Split Type Air-Conditioner		ASWG09LMCB / AOWG09LMCB	1	-	
睡房2	分體式冷氣機		ASHG09LMCA / AOHG18LAT3	-	√ *	
Bedroom 3	Split Type Air-Conditioner	GENERAL	ASWG09LMCB / AOWG09LMCB	-	✓	
睡房3	分體式冷氣機	珍寶	ASHG09LMCA / AOHG18LAT3	√ *	-	
Bedroom 4 睡房4	Split Type Air-Conditioner 分體式冷氣機		ASHG09LMCA / AOHG18LAT3	√ *	1	
Study Room 書房	Split Type Air-Conditioner 分體式冷氣機		ASHG09LMCA / AOHG18LAT3	1	√ *	
Kitchen 廚房	Split Type Air-Conditioner 分體式冷氣機		ARHG12LLTB / AOHG24LAT3	√ #	√ #	
Utility Room 工作間	Split Type Air-Conditioner 分體式冷氣機		ASHG09LMCA / AOHG24LAT3	√ #	√ #	

The Vendor undertakes that if lifts or appliances of the specified brand name or model number are not installed in the Phase, lifts or appliances of comparable quality will be installed.

賣方承諾如期數中沒有安裝指明的品牌名稱或產品型號的升降機或設備,便會安裝品質相若的升降機或設備。

Notes:

- 1. The symbol "√" as shown in the above table denotes "Provided".
- 2. The symbol " " as shown in the above table denotes "Not Provided".
- 3. The symbol " / " as shown in the above table denotes "Not Applicable".
- 4. (): Number of Indoor Unit
- 5. * : Shared Outdoor Unit
- 6. #: Shared Outdoor Unit

- 1. 上表 "✔" 代表「提供」。
- 2. 上表 " " 代表「不提供」。
- 3. 上表 " / " 代表「不適用」。
- 4. (): 室內機數量
- 5. *: 共用室外機
- 6. #: 共用室外機

Appliance Schedule - Air-Conditioner

設備説明表 - 冷氣機

	Quee	n Tower 1		7/F - 12/F, 15/F - 23/F & 25/F 7樓至12樓、15樓至23樓及25樓			
Location 位置	Appliance 設備	Brand Name 品牌名稱	Model No. (Indoor Unit / Outdoor Unit) 產品型號 (室內機 / 室外機)	A	В	С	
Living Room and Dining Room	Split Type Air-Conditioner		ASWG24LFCB / AOWG24LFCB	√ (2)	-	√ (2)	
客廳及飯廳	分體式冷氣機		ASWG18LFCB / AOWG18LFCB	-	√ (2)	-	
Master Bedroom	Split Type Air-Conditioner		ASWG18LFCB / AOWG18LFCB	1	-	✓	
主人睡房	主人睡房 分體式冷氣機 分體式冷氣機		ASHG12LMCA / AOHG24LAT3	-	√ *	-	
	Bedroom 2 Split Type Air-Conditioner 睡房2 分體式冷氣機		ASWG09LMCB / AOWG09LMCB	1	-	-	
			ASHG09LMCA / AOHG24LAT3	-	√ *	-	
		GENERAL	ASHG09LMCA / AOHG18LAT3	-	-	√ *	
Bedroom 3	Split Type Air-Conditioner	珍寶	ASHG09LMCA / AOHG18LAT3	√ *	√ #	-	
睡房3	分體式冷氣機		ASWG09LMCB / AOWG09LMCB	-	-	1	
Bedroom 4 睡房4	Split Type Air-Conditioner 分體式冷氣機		ASHG09LMCA / AOHG18LAT3	√ *	1	/	
Study Room 書房	Split Type Air-Conditioner 分體式冷氣機		ASHG09LMCA / AOHG18LAT3	1	1	√ *	
Kitchen 廚房	Split Type Air-Conditioner 分體式冷氣機		ARHG12LLTB / AOHG24LAT3	√ #	-	√ #	
Utility Room	Split Type Air-Conditioner		ASHG09LMCA / AOHG24LAT3	√ #	-	√ #	
工作間	分體式冷氣機		ASHG09LMCA / AOHG18LAT3	-	√ #	-	

The Vendor undertakes that if lifts or appliances of the specified brand name or model number are not installed in the Phase, lifts or appliances of comparable quality will be installed. 賣方承諾如期數中沒有安裝指明的品牌名稱或產品型號的升降機或設備,便會安裝品質相若的升降機或設備。

- 1. The symbol "√" as shown in the above table denotes "Provided".
- 2. The symbol " " as shown in the above table denotes "Not Provided".
- 3. The symbol " / " as shown in the above table denotes "Not Applicable".
- 4. (): Number of Indoor Unit
- 5. *: Shared Outdoor Unit

Notes:

6. #: Shared Outdoor Unit

- 1. 上表 "✔" 代表「提供」。
- 2. 上表 " " 代表「不提供」。
- 3. 上表 "/"代表「不適用」。
- 4. (): 室內機數量
- 5. *: 共用室外機
- 6.#:共用室外機

Appliance Schedule - Air-Conditioner

設備説明表 - 冷氣機

Queen Tower 1			26/F 26樓		27/F 27樓		
Location 位置	Appliance 設備	Brand Name 品牌名稱	Model No. (Indoor Unit / Outdoor Unit) 產品型號 (室內機 / 室外機)	Villa A	Villa B	Penthouse A	Penthouse B
Living Room and Dining Room	Split Type Air-Conditioner 分體式冷氣機	GENERAL 珍寶	ASWG18LFCB / AOWG18LFCB	1	-	√ (3)	-
客廳及飯廳			ASWG24LFCB / AOWG24LFCB	√ (2)	√ (2)	-	√ (2)
Master Bedroom 主人睡房	Split Type Air-Conditioner 分體式冷氣機		ASWG18LFCB / AOWG18LFCB	1	1	1	1
Bedroom 2	Split Type Air-Conditioner 分體式冷氣機		ASWG09LMCB / AOWG09LMCB	1	-	1	1
睡房2			ASHG09LMCA / AOHG18LAT3	-	√*	-	-
Bedroom 3	Split Type Air-Conditioner 分體式冷氣機		ASHG09LMCA / AOHG18LAT3	√ *	-	✓*	-
睡房3			ASWG09LMCB / AOWG09LMCB	-	1	-	✓
Bedroom 4 睡房4	Split Type Air-Conditioner 分體式冷氣機		ASHG09LMCA / AOHG18LAT3	√ *	1	√ *	1
Study Room 書房	Split Type Air-Conditioner 分體式冷氣機		ASHG09LMCA / AOHG18LAT3	1	√ *	1	1
Kitchen 廚房	Split Type Air-Conditioner 分體式冷氣機		ARHG12LLTB / AOHG24LAT3	√ #	√ #	√ #	√ #
Utility Room 工作間	Split Type Air-Conditioner 分體式冷氣機		ASHG09LMCA / AOHG24LAT3	√ #	√ #	√ #	√ #

The Vendor undertakes that if lifts or appliances of the specified brand name or model number are not installed in the Phase, lifts or appliances of comparable quality will be installed.

賣方承諾如期數中沒有安裝指明的品牌名稱或產品型號的升降機或設備,便會安裝品質相若的升降機或設備。

Notes:

- 1. The symbol "√" as shown in the above table denotes "Provided".
- 2. The symbol " " as shown in the above table denotes "Not Provided".
- 3. The symbol " / " as shown in the above table denotes "Not Applicable".
- 4. (): Number of Indoor Unit
- 5. *: Shared Outdoor Unit
- 6. #: Shared Outdoor Unit

- 1. 上表 "✔" 代表「提供」。
- 2. 上表 " " 代表「不提供」。
- 3. 上表 " / " 代表「不適用」。
- 4. (): 室內機數量
- 5. *: 共用室外機
- 6. #: 共用室外機

Appliance Schedule - Air-Conditioner

設備説明表 - 冷氣機

Queen Tower 2				6/F 6樓				
Location 位置	Appliance 設備	Brand Name 品牌名稱	Model No. (Indoor Unit / Outdoor Unit) 產品型號 (室內機 / 室外機)	A	В	С	D	
Living Room and Dining Room 客廳及飯廳	Split Type Air-Conditioner 分體式冷氣機	GENERAL 珍寶	ASWG18LFCB / AOWG18LFCB	√ (2)	√ (2)	√ (2)	√ (2)	
Master Bedroom	Split Type Air-Conditioner		ASWG12LMCB / AOWG12LMCB	1	1	-	-	
主人睡房	分體式冷氣機		ASHG12LMCA / AOHG24LAT3	-	-	√ *	✓*	
Bedroom 2 睡房2	Split Type Air-Conditioner 分體式冷氣機		ASHG09LMCA / AOHG18LAT3	✓*	✓*	√ #	√ #	
Bedroom 3	Split Type Air-Conditioner 分體式冷氣機		ASHG09LMCA / AOHG24LAT3	-	1	✓*	✓*	
睡房3			ASHG09LMCA / AOHG18LAT3	√ #	√ *	-	-	
Study Room 書房	Split Type Air-Conditioner 分體式冷氣機		ASHG09LMCA / AOHG18LAT3	✓ *	√ #	1	1	
Utility Room 工作間	Split Type Air-Conditioner 分體式冷氣機		ASHG09LMCA / AOHG18LAT3	√ #	√ #	√ #	√ #	

The Vendor undertakes that if lifts or appliances of the specified brand name or model number are not installed in the Phase, lifts or appliances of comparable quality will be installed. 賣方承諾如期數中沒有安裝指明的品牌名稱或產品型號的升降機或設備,便會安裝品質相若的升降機或設備。

Notes:

- 1. The symbol "√" as shown in the above table denotes "Provided".
- 2. The symbol " " as shown in the above table denotes "Not Provided".
- 3. The symbol " / " as shown in the above table denotes "Not Applicable".
- 4. (): Number of Indoor Unit
- 5. *: Shared Outdoor Unit
- 6. #: Shared Outdoor Unit

- 1. 上表 "✔" 代表「提供」。
- 2. 上表 " " 代表「不提供」。
- 3. 上表 " / " 代表「不適用」。
- 4. (): 室內機數量
- 5. *: 共用室外機
- 6. #: 共用室外機

Appliance Schedule - Air-Conditioner

設備説明表 - 冷氣機

Queen Tower 2					7/F - 12/F, 15/F - 23/F & 25/F 7樓至12樓、15樓至23樓及25樓					
Location 位置	Appliance 設備	Brand Name 品牌名稱	Model No. (Indoor Unit / Outdoor Unit) 產品型號 (室內機 / 室外機)	Α	В	С	D	E		
Living Room and Dining Room 客廳及飯廳	Split Type Air-Conditioner 分體式冷氣機	GENERAL 珍寶	ASWG18LFCB / AOWG18LFCB	√ (2)	√ (2)	√ (2)	√ (2)	√ (2)		
Master Bedroom	垂房 分體式冷氣機 om 2 Split Type Air-Conditioner		ASWG12LMCB / AOWG12LMCB	1	1	1	-	-		
主人睡房			ASHG12LMCA / AOHG24LAT3	-	-	-	✓*	✓*		
Bedroom 2			ASHG09LMCA / AOHG18LAT3	✓*	-	√ *	√ #	√ #		
睡房2			ASWG09LMCB / AOWG09LMCB	-	1	-	-	-		
Bedroom 3	Split Type Air-Conditioner		ASHG09LMCA / AOHG18LAT3	√ #	√ #	√ *	-	-		
睡房3 分體式冷氣機		ASHG09LMCA / AOHG24LAT3	1	-	1	✓*	✓*			
Study Room 書房	Split Type Air-Conditioner 分體式冷氣機		ASHG09LMCA / AOHG18LAT3	✓*	1	√ #	1	1		
Utility Room 工作間	Split Type Air-Conditioner 分體式冷氣機		ASHG09LMCA / AOHG18LAT3	/ #	√ #	√ #	√ #	√ #		

The Vendor undertakes that if lifts or appliances of the specified brand name or model number are not installed in the Phase, lifts or appliances of comparable quality will be installed. 賣方承諾如期數中沒有安裝指明的品牌名稱或產品型號的升降機或設備,便會安裝品質相若的升降機或設備。

- 1. The symbol "√" as shown in the above table denotes "Provided".
- 2. The symbol " " as shown in the above table denotes "Not Provided".
- 3. The symbol " / " as shown in the above table denotes "Not Applicable".
- 4. (): Number of Indoor Unit
- 5. * : Shared Outdoor Unit
- 6. #: Shared Outdoor Unit

- 1. 上表 "✔" 代表「提供」。
- 2. 上表 " " 代表「不提供」。
- 3. 上表 " / " 代表「不適用」。
- 4. (): 室內機數量
- 5. *: 共用室外機
- 6. #: 共用室外機

Appliance Schedule - Air-Conditioner

設備説明表 - 冷氣機

Queen Tower 2			26/F 26樓		27/F 27樓		
Location 位置	Appliance 設備	Brand Name 品牌名稱	Model No. (Indoor Unit / Outdoor Unit) 產品型號 (室內機 / 室外機)	Queen Mansion	Villa B	Penthouse A	Penthouse B
Living Room and Dining Room	I Split Lype Air-Conditioner	GENERAL 珍寶	ASWG24LFCB / AOWG24LFCB	✓(2)	-	√ (2)	-
客廳及飯廳	分體式冷氣機		ASWG18LFCB / AOWG18LFCB	√ (2)	√ (4)	√ (2)	√ (4)
Master Bedroom	Master Bedroom Split Type Air-Conditioner		ASWG18LFCB / AOWG18LFCB	√ (2)	-	√ (2)	-
主人睡房			ASWG12LMCB / AOWG12LMCB	-	√ (2)	-	√ (2)
Bedroom 2 睡房2	Split Type Air-Conditioner 分體式冷氣機		ASHG12LMCA / AOHG24LAT3	✓*	√ *	√ *	✓ *
Bedroom 3	Split Type Air-Conditioner		ASHG09LMCA / AOHG24LAT3	✓*	-	✓*	-
睡房3	分體式冷氣機		ASWG12LMCB / AOWG12LMCB	-	✓	-	✓
Bedroom 4	Split Type Air-Conditioner		ASWG18LFCB / AOWG18LFCB	✓	-	✓	-
睡房4	分體式冷氣機		ASHG12LMCA / AOHG24LAT3	-	√ *	-	✓ *
Kitchen 廚房	Split Type Air-Conditioner 分體式冷氣機		ARHG12LLTB / AOHG24LAT3	√ #	√ #	√ #	√ #
Store Room 儲物房	Split Type Air-Conditioner 分體式冷氣機		ASHG09LMCA / AOHG24LAT3	√ #	√ #	√ #	√ #

The Vendor undertakes that if lifts or appliances of the specified brand name or model number are not installed in the Phase, lifts or appliances of comparable quality will be installed. 賣方承諾如期數中沒有安裝指明的品牌名稱或產品型號的升降機或設備,便會安裝品質相若的升降機或設備。

Notes:

- 1. The symbol "√" as shown in the above table denotes "Provided".
- 2. The symbol " " as shown in the above table denotes "Not Provided".
- 3. The symbol " / " as shown in the above table denotes "Not Applicable".
- 4. (): Number of Indoor Unit
- 5. *: Shared Outdoor Unit
- 6. #: Shared Outdoor Unit

- 1. 上表 "✔" 代表「提供」。
- 2. 上表 " " 代表「不提供」。
- 3. 上表 " / " 代表「不適用」。
- 4. (): 室內機數量
- 5. *: 共用室外機
- 6. #: 共用室外機

Schedule of Mechanical and Electrical Provisions of Residential Flats

住宅單位機電裝置數量説明表

	Crown Tower		6/F 6樓	
Location 位置	Exposed Type 外露形	Non-exposed Type 非外露形	Garden Suite A	Garden Suite B
Main Entrance 大門入口	Door Bell Button 門鐘掣		1	1
		Distribution Board 配電箱	1	1
		Door Bell 門鐘	1	1
		Fuse Spur Unit for Door Bell 菲士蘇供門鐘	1	1
		Fuse Spur Unit for Cabinet Lighting 菲士蘇供櫃燈	1	1
		Single Socket Outlet 單頭插座	2	2
		Twin Socket Outlet 雙頭插座	1	1
		Fiber Outlet 光纖插座	1	1
Living Room and Dining Room		Data Point 網絡插座	1	1
客廳及飯廳		LAN Port Faceplate 區域網絡連接埠	2	2
	Lighting Switch <u>燈</u> 掣		6	6
	Lighting Point 燈位		7	7
	Equipment Switch 設備開關		4	4
	Single Socket Outlet with USB Module 單頭連USB插座		1	1
	Twin Socket Outlet 雙頭插座		5	5
	Twin Socket Outlet with USB Module 雙頭連USB插座		1	1
	TV / FM Outlet 電視 / 電台天線插座		2	2

Notes:

- 1. The number as shown in the above table denotes the numbers provided.
- 2. The symbol " " as shown in the above table denotes "Not Provided".
- 3. The symbol " / " as shown in the above table denotes "Not Applicable".

- 1. 上表顯示的數目代表提供的數量。
- 2. 上表 " " 代表「不提供」。
- 3. 上表 " / " 代表「不適用」。

Schedule of Mechanical and Electrical Provisions of Residential Flats

住宅單位機電裝置數量説明表

Crown Tower		6	/F 樓	
Location 位置	Exposed Type 外露形	Non-exposed Type 非外露形	Garden Suite A	Garden Suite B
	Telephone Outlet 電話插座		2	2
Living Room and	Data Point 網絡插座		2	2
Dining Room 客廳及飯廳	Fuse Spur Unit for Air-conditioner Unit 菲士蘇供冷氣機		2	2
	Fuse Spur Unit for Electric Curtain 菲士蘇供電動窗簾		2	2
	Lighting Switch 燈掣		2	2
	Lighting Point 燈位		2	2
	Equipment Switch 設備開關		1	1
	Twin Socket Outlet 雙頭插座		1	1
Master Bedroom	Single Socket Outlet with USB Module 單頭連USB插座		2	2
主人睡房	TV / FM Outlet 電視 / 電台天線插座		1	1
	Data Point 網絡插座		1	1
	Fuse Spur Unit for Electric Curtain 菲士蘇供電動窗簾		1	1
	Fuse Spur Unit for Air-conditioner Unit 菲士蘇供冷氣機		2	2
		Fuse Spur Unit for Cabinet Lighting 菲士蘇供櫃燈	1	1

Notes:

- 1. The number as shown in the above table denotes the numbers provided.
- 2. The symbol " " as shown in the above table denotes "Not Provided".
- 3. The symbol " / " as shown in the above table denotes "Not Applicable".

- 1. 上表顯示的數目代表提供的數量。
- 2. 上表 " " 代表「不提供」。
- 3. 上表 " / " 代表「不適用」。

Schedule of Mechanical and Electrical Provisions of Residential Flats

住宅單位機電裝置數量説明表

	Crown Tower		6. 6.	/F 樓
Location 位置	Exposed Type 外露形	Non-exposed Type 非外露形	Garden Suite A	Garden Suite B
	Lighting Switch 燈掣		2	2
	Lighting Point 燈位		1	1
	Equipment Switch 設備開關		1	1
Bedroom 2	Twin Socket Outlet 雙頭插座		1	1
睡房2	Twin Socket Outlet with USB Module 雙頭連USB插座		1	1
	TV / FM Outlet 電視 / 電台天線插座		1	1
	Data Point 網絡插座		1	1
	Fuse Spur Unit for Air-conditioner Unit 菲士蘇供冷氣機		1	1
	Lighting Switch 燈掣		1	1
	Lighting Point 燈位		1	1
	Single Socket Outlet 單頭插座		1	1
Bedroom 3	Twin Socket Outlet 雙頭插座		1	1
睡房3	Twin Socket Outlet with USB Module 雙頭連USB插座		1	1
	TV / FM Outlet 電視 / 電台天線插座		1	1
	Data Point 網絡插座		1	1
	Fuse Spur Unit for Air-conditioner Unit 菲士蘇供冷氣機		1	1

Notes:

- 1. The number as shown in the above table denotes the numbers provided.
- 2. The symbol " " as shown in the above table denotes "Not Provided".
- 3. The symbol " / " as shown in the above table denotes "Not Applicable".

- 1. 上表顯示的數目代表提供的數量。
- 2. 上表 " " 代表「不提供」。
- 3. 上表 " / " 代表「不適用」。

Schedule of Mechanical and Electrical Provisions of Residential Flats

住宅單位機電裝置數量説明表

	Crown Tower			/F 樓
Location 位置	Exposed Type 外露形	Non-exposed Type 非外露形	Garden Suite A	Garden Suite B
	Lighting Switch 燈掣		1	1
	Lighting Point 燈位		1	1
	Single Socket Outlet 單頭插座		1	1
Bedroom 4	Twin Socket Outlet 雙頭插座		1	1
 睡房4	Twin Socket Outlet with USB Module 雙頭連USB插座		1	1
	TV / FM Outlet 電視 / 電台天線插座		1	1
	Data Point 網絡插座		1	1
	Fuse Spur Unit for Air-conditioner Unit 菲士蘇供冷氣機		1	1
	Lighting Switch 燈掣		1	1
	Lighting Point 燈位		2	2
Utility Room	Twin Socket Outlet 雙頭插座		1	1
(with Lavatory) 工作間 (連洗手間)	Equipment Switch 設備開關		1	1
	Fuse Spur Unit for Air-conditioner Unit 菲士蘇供冷氣機		1	1
	プト 上	Power Supply Point for Electric Water Heater 供電位供電熱水爐	1	1

Notes:

- 1. The number as shown in the above table denotes the numbers provided.
- 2. The symbol " " as shown in the above table denotes "Not Provided".
- 3. The symbol " / " as shown in the above table denotes "Not Applicable".

- 1. 上表顯示的數目代表提供的數量。
- 2. 上表 " " 代表「不提供」。
- 3. 上表 " / " 代表「不適用」。

Schedule of Mechanical and Electrical Provisions of Residential Flats

住宅單位機電裝置數量説明表

	Crown To	ower	6,	/F 樓
Location 位置	Exposed Type 外露形	Non-exposed Type 非外露形	Garden Suite A	Garden Suite B
	Lighting Switch 燈掣		1	1
	Lighting Point 燈位		8	8
	Twin Socket Outlet 雙頭插座		1	1
	Twin Socket Outlet with USB Module 雙頭連USB插座		1	1
	文外,在300周年	Single Socket Outlet 單頭插座	1	1
		Single Socket Outlet for Refrigerator 單頭插座供雪櫃	1	1
		Single Socket Outlet for Washer Dryer 單頭插座供洗衣乾衣機	1	1
		Single Socket Outlet for Exhaust Hood 單頭插座供抽油煙機	1	1
Kitchen 廚房		Single Socket Outlet for Wine Cellar 單頭插座供酒櫃	1	1
<i>国门方</i>		Connection Unit for Steam Oven 電接駁點供蒸焗爐	1	1
		Single Socket Outlet for Dish Washer 單頭插座供洗碗碟機	1	1
		Connection Unit for Oven 電接駁點供焗爐	1	1
		Connection Unit for Induction Hob 電接駁點供電磁爐	1	1
		Connection Unit for Electric Water Heater 電接駁點供電熱水爐	1	1
		Fuse Spur Unit for Gas Hob 菲士蘇供煤氣爐	2	2
		Fuse Spur Unit for Exhaust Fan 菲士蘇供抽氣扇	2	2
		Fuse Spur Unit for Kitchen Cabinet Lighting 菲士蘇供廚櫃燈	2	2

Notes:

- 1. The number as shown in the above table denotes the numbers provided.
- 2. The symbol " " as shown in the above table denotes "Not Provided".
- 3. The symbol " / " as shown in the above table denotes "Not Applicable".

- 1. 上表顯示的數目代表提供的數量。
- 2. 上表 "-"代表「不提供」。
- 3. 上表 " / " 代表「不適用」。

Schedule of Mechanical and Electrical Provisions of Residential Flats

住宅單位機電裝置數量説明表

	Crown T	ower	6	/F 樓
Location 位置	Exposed Type 外露形	Non-exposed Type 非外露形	Garden Suite A	Garden Suite B
		Washer Dryer Connection Point 洗衣乾衣機接駁點	1	1
Kitchen		Dish Washer Connection Point 洗碗碟機接駁點	1	1
廚房		Towngas Connection Point 煤氣接駁點	2	2
		Fuse Spur Unit for Air-conditioner Unit 菲士蘇供冷氣機	1	1
	Lighting Point 燈位		7	7
		Single Socket Outlet with USB Module 單頭連USB插座	1	1
Master Bathroom 主人浴室		Power Supply Point for Electric Water Heater 供電位供電熱水爐	1	1
		Connection Unit for Thermo-ventilator 電接駁點供浴室寶	1	1
		Fuse Spur Unit for Cabinet Lighting 菲士蘇供櫃燈	2	2
	Lighting Point 燈位		5	5
		Single Socket Outlet with USB Module 單頭連USB插座	1	1
Bathroom 2 浴室2		Power Supply Point for Electric Water Heater 供電位供電熱水爐	1	1
		Connection Unit for Thermo-ventilator 電接駁點供浴室寶	1	1
		Fuse Spur Unit for Cabinet Lighting 菲士蘇供櫃燈	2	2

Notes:

- 1. The number as shown in the above table denotes the numbers provided.
- 2. The symbol " " as shown in the above table denotes "Not Provided".
- 3. The symbol " / " as shown in the above table denotes "Not Applicable".

- 1. 上表顯示的數目代表提供的數量。
- 2. 上表 " " 代表「不提供」。
- 3. 上表 " / " 代表「不適用」。

Schedule of Mechanical and Electrical Provisions of Residential Flats

住宅單位機電裝置數量説明表

	Crown T	ower		/F 樓
Location 位置	Exposed Type 外露形	Non-exposed Type 非外露形	Garden Suite A	Garden Suite B
	Lighting Point 燈位		4	4
		Single Socket Outlet with USB Module 單頭連USB插座	1	1
Bathroom 浴室		Power Supply Point for Electric Water Heater 供電位供電熱水爐	1	1
		Connection Unit for Thermo-ventilator 電接駁點供浴室寶	1	1
		Fuse Spur Unit for Cabinet Lighting 菲士蘇供櫃燈	2	2
Utility Platform 工作平台	Lighting Point 燈位		1	1
	Lighting Point 燈位		11	13
	Single Waterproof Socket Outlet 單頭防水插座		3	3
Private Garden		Waterproof Fuse Spur Unit for BBQ Counter Lighting 防水菲士蘇供燒烤桌燈	1	1
私人花園		Waterproof Fuse Spur Unit for Sensor Faucet 防水菲士蘇供感應水龍頭	1	1
		Power Supply Point for Electric Water Heater 供電位供電熱水爐	1	1
		Power Supply Point 供電位	1	1

Notes:

- 1. The number as shown in the above table denotes the numbers provided.
- 2. The symbol " " as shown in the above table denotes "Not Provided".
- 3. The symbol " / " as shown in the above table denotes "Not Applicable".

- 1. 上表顯示的數目代表提供的數量。
- 2. 上表 " " 代表「不提供」。
- 3. 上表 " / " 代表「不適用」。

Schedule of Mechanical and Electrical Provisions of Residential Flats

住宅單位機電裝置數量説明表

	Crown Tower			F, 15/F-23/ <mark>1、15樓至2</mark>	
Location 位置	Exposed Type 外露形	Non-exposed Type 非外露形	Α	В	С
Main Entrance 大門入口	Door Bell Button 門鐘掣		1	1	1
7(1)/(1 1227	Distribution Board 配電箱	1	1	1
		Door Bell 門鐘	1	1	1
		Fuse Spur Unit for Door Bell 菲士蘇供門鐘	1	1	1
		Fuse Spur Unit for Cabinet Lighting 菲士蘇供櫃燈	1	1	1
		Single Socket Outlet 單頭插座	2	2	2
		Twin Socket Outlet 雙頭插座	1	1	1
		Fiber Outlet 光纖插座	1	1	1
Living Room and		Data Point 網絡插座	1	1	1
Dining Room 客廳及飯廳		LAN Port Faceplate 區域網絡連接埠	2	2	2
	Lighting Switch 燈掣		6	5	6
	Lighting Point 燈位		7	5	7
	Equipment Switch 設備開關		4	4	4
	Single Socket Outlet with USB Module 單頭連USB插座		1	1	1
	Twin Socket Outlet 雙頭插座		5	5	5
	Twin Socket Outlet with USB Module 雙頭連USB插座		1	1	1
	TV / FM Outlet 電視 / 電台天線插座		2	2	2

Notes:

- 1. The number as shown in the above table denotes the numbers provided.
- 2. The symbol " " as shown in the above table denotes "Not Provided".
- 3. The symbol " / " as shown in the above table denotes "Not Applicable".

- 1. 上表顯示的數目代表提供的數量。
- 2. 上表 " " 代表「不提供」。
- 3. 上表 " / " 代表「不適用」。

Schedule of Mechanical and Electrical Provisions of Residential Flats

住宅單位機電裝置數量説明表

				7/F - 12/F, 15/F - 23/F & 25/F 7樓至12樓、15樓至23樓及25樓		
Location 位置	Exposed Type 外露形	Non-exposed Type 非外露形	A	В	С	
	Telephone Outlet 電話插座		2	2	2	
Living Room and Dining Room	Data Point 網絡插座		2	2	2	
客廳及飯廳	Fuse Spur Unit for Air-conditioner Unit 菲士蘇供冷氣機		2	2	2	
	Fuse Spur Unit for Electric Curtain 菲士蘇供電動窗簾		2	1	2	
	Lighting Switch 燈掣		2	3	2	
	Lighting Point 燈位		2	2	2	
	Equipment Switch 設備開關		1	1	1	
	Twin Socket Outlet 雙頭插座		1	1	1	
Master Bedroom	Single Socket Outlet with USB Module 單頭連USB插座		2	2	2	
主人睡房	TV / FM Outlet 電視 / 電台天線插座		1	1	1	
	Data Point 網絡插座		1	1	1	
	Fuse Spur Unit for Electric Curtain 菲士蘇供電動窗簾		1	1	1	
		Fuse Spur Unit for Cabinet Lighting 菲士蘇供櫃燈	1	1	1	
	Fuse Spur Unit for Air-conditioner Unit 菲士蘇供冷氣機		2	1	2	

Notes:

- 1. The number as shown in the above table denotes the numbers provided.
- 2. The symbol " " as shown in the above table denotes "Not Provided".
- 3. The symbol " / " as shown in the above table denotes "Not Applicable".

- 1. 上表顯示的數目代表提供的數量。
- 2. 上表 " " 代表「不提供」。
- 3. 上表 " / " 代表「不適用」。

Schedule of Mechanical and Electrical Provisions of Residential Flats

住宅單位機電裝置數量説明表

	Crown Tower		7/F - 12/F, 15/F - 23/F & 25/F 7樓至12樓、15樓至23樓及25標		
Location	Exposed Type	Non-exposed Type	Α	В	С
位置	外露形	非外露形	^		
	Lighting Switch		2	1	2
	<u></u> 燈掣				_
	Lighting Point		1	1	1
	燈位 Bayinmant Switch				
	Equipment Switch		1	-	1
	設備開關 Single Socket Outlet				
	單頭插座		1	1	1
Bedroom 2	Twin Socket Outlet				
睡房2	雙頭插座		1	1	1
H±1/52	Twin Socket Outlet with USB Module				
	雙頭連USB插座		1	1	1
	TV / FM Outlet				_
	電視 / 電台天線插座		1	1	1
	Data Point			4	4
	網絡插座		1	1	1
	Fuse Spur Unit for Air-conditioner Unit		1	1	1
	菲士蘇供冷氣機			ı	l
	Lighting Switch		1	1	1
	燈掣		'	'	'
	Lighting Point		1	1	1
	燈位		'	'	·
	Single Socket Outlet		1	1	1
	單頭插座				
Bedroom 3	Twin Socket Outlet		1	1	1
	雙頭插座 Twin Socket Outlet with USB Module				
睡房3			1	1	1
	雙頭連USB插座 TV / FM Outlet				
	電視/電台天線插座		1	1	1
	Data Point				
	網絡插座		1	1	1
	Fuse Spur Unit for Air-conditioner Unit			,	
			1	1	1

Notes:

- 1. The number as shown in the above table denotes the numbers provided.
- 2. The symbol " " as shown in the above table denotes "Not Provided".
- 3. The symbol " / " as shown in the above table denotes "Not Applicable".

- 1. 上表顯示的數目代表提供的數量。
- 2. 上表 " " 代表「不提供」。
- 3. 上表 " / " 代表「不適用」。

Schedule of Mechanical and Electrical Provisions of Residential Flats

住宅單位機電裝置數量説明表

				7/F - 12/F, 15/F - 23/F & 25/F 7樓至12樓、15樓至23樓及25樓		
Location 位置	Exposed Type 外露形	Non-exposed Type 非外露形	A	В	С	
	Lighting Switch 燈掣		1	1	1	
	Lighting Point 燈位		1	1	1	
	Single Socket Outlet 單頭插座		1	1	1	
Bedroom 4	Twin Socket Outlet 雙頭插座		1	1	1	
睡房4	Twin Socket Outlet with USB Module 雙頭連USB插座		1	1	1	
	TV / FM Outlet 電視 / 電台天線插座		1	1	1	
	Data Point 網絡插座		1	1	1	
	Fuse Spur Unit for Air-conditioner Unit 菲士蘇供冷氣機		1	1	1	
	Lighting Switch 燈掣		1	1	1	
	Lighting Point 燈位		2	2	2	
Utility Room (with Lavatory)	Twin Socket Outlet 雙頭插座		1	1	1	
工作間 (連洗手間)	Equipment Switch 設備開關		1	1	1	
	Fuse Spur Unit for Air-conditioner Unit 菲士蘇供冷氣機		1	1	1	
		Power Supply Point for Electric Water Heater 供電位供電熱水爐	1	1	1	

Notes:

- 1. The number as shown in the above table denotes the numbers provided.
- 2. The symbol " " as shown in the above table denotes "Not Provided".
- 3. The symbol " / " as shown in the above table denotes "Not Applicable".

- 1. 上表顯示的數目代表提供的數量。
- 2. 上表 " " 代表「不提供」。
- 3. 上表 " / " 代表「不適用」。

Schedule of Mechanical and Electrical Provisions of Residential Flats

住宅單位機電裝置數量説明表

	Crown Tower			F, 15/F-23 【丶15樓至2	
Location 位置	Exposed Type 外露形	Non-exposed Type 非外露形	А	В	С
	Lighting Switch 燈掣		1	-	1
	Lighting Point 燈位		8	5	8
	Twin Socket Outlet 雙頭插座		1	1	1
	Twin Socket Outlet with USB Module 雙頭連USB插座		1	1	1
		Single Socket Outlet 單頭插座	1	-	1
		Single Socket Outlet for Refrigerator 單頭插座供雪櫃	1	1	1
		Single Socket Outlet for Washer Dryer 單頭插座供洗衣乾衣機	1	1	1
		Single Socket Outlet for Exhaust Hood 單頭插座供抽油煙機	1	1	1
Kitchen 廚房		Single Socket Outlet for Wine Cellar 單頭插座供酒櫃	1	1	1
נען נעו		Single Socket Outlet for Combi Steam Microwave Oven 單頭插座供微波蒸焗爐	-	1	-
		Connection Unit for Steam Oven 電接駁點供蒸焗爐	1	-	1
		Connection Unit for Oven 電接駁點供焗爐	1	-	1
		Connection Unit for Induction Hob 電接駁點供電磁爐	1	1	1
		Connection Unit for Electric Water Heater 電接駁點供電熱水爐	1	1	1
		Fuse Spur Unit for Gas Hob 菲士蘇供煤氣爐	2	2	2
		Fuse Spur Unit for Exhaust Fan 菲士蘇供抽氣扇	2	2	2
		Fuse Spur Unit for Kitchen Cabinet Lighting 菲士蘇供廚櫃燈	2	2	2

Notes:

- 1. The number as shown in the above table denotes the numbers provided.
- 2. The symbol " " as shown in the above table denotes "Not Provided".
- 3. The symbol " / " as shown in the above table denotes "Not Applicable".

- 1. 上表顯示的數目代表提供的數量。
- 2. 上表 " " 代表「不提供」。
- 3. 上表 " / " 代表「不適用」。

Schedule of Mechanical and Electrical Provisions of Residential Flats

住宅單位機電裝置數量説明表

	Crown Tower			F, 15/F-23 【、15樓至2	
Location 位置	Exposed Type 外露形	Non-exposed Type 非外露形	Α	В	С
		Washer Dryer Connection Point 洗衣乾衣機接駁點	1	1	1
Kitchen 廚房		Towngas Connection Point 煤氣接駁點	1	1	1
		Fuse Spur Unit for Air-conditioner Unit 菲士蘇供冷氣機	1	-	1
	Lighting Point 燈位		7	5	7
Master Rathroom		Single Socket Outlet with USB Module 單頭連USB插座	1	1	1
Master Bathroom 主人浴室		Power Supply Point for Electric Water Heater 供電位供電熱水爐	1	1	1
		Connection Unit for Thermo-ventilator 電接駁點供浴室寶	1	1	1
		Fuse Spur Unit for Cabinet Lighting 菲士蘇供櫃燈	2	2	2
	Lighting Point 燈位		5	1	5
		Single Socket Outlet with USB Module 單頭連USB插座	1	1	1
Bathroom 2 浴室 2		Power Supply Point for Electric Water Heater 供電位供電熱水爐	1	1	1
		Connection Unit for Thermo-ventilator 電接駁點供浴室寶	1	1	1
		Fuse Spur Unit for Cabinet Lighting 菲士蘇供櫃燈	2	1	2
	Lighting Point 燈位		4	4	4
		Single Socket Outlet with USB Module 單頭連USB插座	1	1	1
Bathroom 浴室		Power Supply Point for Electric Water Heater 供電位供電熱水爐	1	1	1
		Connection Unit for Thermo-ventilator 電接駁點供浴室寶	1	1	1
		Fuse Spur Unit for Cabinet Lighting 菲士蘇供櫃燈	2	2	2

Notes:

- 1. The number as shown in the above table denotes the numbers provided.
- 2. The symbol " " as shown in the above table denotes "Not Provided".
- 3. The symbol " / " as shown in the above table denotes "Not Applicable".

- 1. 上表顯示的數目代表提供的數量。
- 2. 上表 " " 代表「不提供」。
- 3. 上表 " / " 代表「不適用」。

Schedule of Mechanical and Electrical Provisions of Residential Flats

住宅單位機電裝置數量説明表

	Crown Tower 7			7/F - 12/F, 15/F - 23/F & 25/ 7樓至12樓、15樓至23樓及25		
Location 位置	Exposed Type 外露形	Non-exposed Type 非外露形	Α	В	С	
Balcony	Lighting Point		1	1	1	
露台 露台	燈位		·	•	·	
Utility Platform	Lighting Point		1	1	1	
工作平台	燈位		'	'	'	

Notes:

- 1. The number as shown in the above table denotes the numbers provided.
- 2. The symbol " " as shown in the above table denotes "Not Provided".
- 3. The symbol " / " as shown in the above table denotes "Not Applicable".

- 1. 上表顯示的數目代表提供的數量。
- 2. 上表 "-"代表「不提供」。
- 3. 上表 " / " 代表「不適用」。

Schedule of Mechanical and Electrical Provisions of Residential Flats

住宅單位機電裝置數量説明表

	Crown Tower			6/F 6樓		//F /樓
Location 位置	Exposed Type 外露形	Non-exposed Type 非外露形	Villa A	Villa B	Penthouse A	Penthouse B
Main Entrance 大門入口	Door Bell Button 門鐘掣		1	1	1	1
		Distribution Board 配電箱	1	-	1	-
		Door Bell 門鐘	1	1	1	1
		Fuse Spur Unit for Door Bell 菲士蘇供門鐘	1	1	1	1
		Fuse Spur Unit for Cabinet Lighting 菲士蘇供櫃燈	1	1	1	1
		Single Socket Outlet 單頭插座	2	2	2	2
		Twin Socket Outlet 雙頭插座	1	1	1	1
		Fiber Outlet 光纖插座	1	1	1	1
Living Room and Dining Room		Data Point 網絡插座	1	1	1	1
客廳及飯廳		LAN Port Faceplate 區域網絡連接埠	2	2	2	2
	Lighting Switch <u>燈</u> 掣		7	7	8	7
	Lighting Point 燈位		7	8	9	11
	Equipment Switch 設備開關		4	4	4	4
	Single Socket Outlet with USB Module 單頭連USB插座		1	1	1	1
	Twin Socket Outlet 雙頭插座		5	5	4	5
	Twin Socket Outlet with USB Module 雙頭連USB插座		1	1	1	1
	TV / FM Outlet 電視 / 電台天線插座		2	2	2	2

Notes:

- 1. The number as shown in the above table denotes the numbers provided.
- 2. The symbol " " as shown in the above table denotes "Not Provided".
- 3. The symbol " / " as shown in the above table denotes "Not Applicable".

- 1. 上表顯示的數目代表提供的數量。
- 2. 上表 " " 代表「不提供」。
- 3. 上表 " / " 代表「不適用」。

Schedule of Mechanical and Electrical Provisions of Residential Flats 住宅單位機電裝置數量説明表

	Crown Tower		26	i/F i樓	27/F 27樓	
Location 位置	Exposed Type 外露形	Non-exposed Type 非外露形	Villa A	Villa B	Penthouse A	Penthouse B
	Telephone Outlet 電話插座		2	2	2	2
Living Room and	Data Point		2	2	2	2
Dining Room	網絡插座 Fuse Spur Unit for Air-conditioner Unit					
客廳及飯廳			2	3	2	3
	Fuse Spur Unit for Electric Curtain 菲士蘇供電動窗簾		2	2	2	2
	Lighting Switch 燈掣		2	2	2	2
	Lighting Point 燈位		2	2	2	2
	Equipment Switch 設備開關		1	1	1	1
	Twin Socket Outlet 雙頭插座		1	1	1	1
Master Bedroom	Single Socket Outlet with USB Module 單頭連USB插座		2	2	2	2
主人睡房	TV / FM Outlet 電視 / 電台天線插座		1	1	1	1
	Data Point 網絡插座		1	1	1	1
	Fuse Spur Unit for Electric Curtain 菲士蘇供電動窗簾		1	1	1	1
	Fuse Spur Unit for Air-conditioner Unit 菲士蘇供冷氣機		2	2	2	2
		Fuse Spur Unit for Cabinet Lighting 菲士蘇供櫃燈	1	1	1	1

Notes:

- 1. The number as shown in the above table denotes the numbers provided.
- 2. The symbol " " as shown in the above table denotes "Not Provided".
- 3. The symbol " / " as shown in the above table denotes "Not Applicable".

- 1. 上表顯示的數目代表提供的數量。
- 2. 上表 " " 代表「不提供」。
- 3. 上表 " / " 代表「不適用」。

Schedule of Mechanical and Electrical Provisions of Residential Flats

住宅單位機電裝置數量説明表

	Crown Tower			6/F 6樓	27 27	//F /樓
Location 位置	Exposed Type 外露形	Non-exposed Type 非外露形	Villa A	Villa B	Penthouse A	Penthouse B
	Lighting Switch 燈掣		2	2	2	2
	Lighting Point 燈位		1	1	1	1
	Equipment Switch 設備開關		1	1	1	1
	Single Socket Outlet 單頭插座		1	1	1	1
Bedroom 2 睡房2	Twin Socket Outlet 雙頭插座		1	1	1	1
-±73 -	Twin Socket Outlet with USB Module 雙頭連USB插座		1	1	1	1
	TV / FM Outlet 電視 / 電台天線插座		1	1	1	1
	Data Point 網絡插座		1	1	1	1
	Fuse Spur Unit for Air-conditioner Unit 菲士蘇供冷氣機		1	1	1	1
	Lighting Switch 燈掣		1	1	1	1
	Lighting Point 燈位		1	1	1	1
	Single Socket Outlet 單頭插座		1	1	1	1
Bedroom 3	Twin Socket Outlet 雙頭插座		1	1	1	1
睡房3	Twin Socket Outlet with USB Module 雙頭連USB插座		1	1	1	1
	TV / FM Outlet 電視 / 電台天線插座		1	1	1	1
	Data Point 網絡插座		1	1	1	1
	Fuse Spur Unit for Air-conditioner Unit 菲士蘇供冷氣機		1	1	1	1

Notes:

- 1. The number as shown in the above table denotes the numbers provided.
- 2. The symbol " " as shown in the above table denotes "Not Provided".
- 3. The symbol " / " as shown in the above table denotes "Not Applicable".

- 1. 上表顯示的數目代表提供的數量。
- 2. 上表 " " 代表「不提供」。
- 3. 上表 " / " 代表「不適用」。

Schedule of Mechanical and Electrical Provisions of Residential Flats 住宅單位機電裝置數量説明表

	Crown Tower		26 26		27 27	//F /樓
Location 位置	Exposed Type 外露形	Non-exposed Type 非外露形	Villa A	Villa B	Penthouse A	Penthouse B
	Lighting Switch 燈掣		1	1	1	1
	Lighting Point 燈位		1	1	1	1
	Single Socket Outlet 單頭插座		1	1	1	1
Bedroom 4	Twin Socket Outlet 雙頭插座		1	1	1	1
睡房4	Twin Socket Outlet with USB Module 雙頭連USB插座		1	1	1	1
	TV / FM Outlet 電視 / 電台天線插座		1	1	1	1
	Data Point 網絡插座		1	1	1	1
	Fuse Spur Unit for Air-conditioner Unit 菲士蘇供冷氣機		1	1	1	1
	Distribution Board 配電箱		-	1	-	1
	Lighting Switch 燈掣		1	1	1	1
Utility Room	Lighting Point 燈位		2	2	2	2
(with Lavatory) 工作間 (連洗手間)	Twin Socket Outlet 雙頭插座		1	1	1	1
工IFIB (建 <i>ル</i> ナ间)	Equipment Switch 設備開關		1	1	1	1
	Fuse Spur Unit for Air-conditioner Unit 菲士蘇供冷氣機		1	1	1	1
		Power Supply Point for Electric Water Heater 供電位供電熱水爐	1	1	1	1

Notes:

- 1. The number as shown in the above table denotes the numbers provided.
- 2. The symbol " " as shown in the above table denotes "Not Provided".
- 3. The symbol " / " as shown in the above table denotes "Not Applicable".

- 1. 上表顯示的數目代表提供的數量。
- 2. 上表 " " 代表「不提供」。
- 3. 上表 " / " 代表「不適用」。

Schedule of Mechanical and Electrical Provisions of Residential Flats

住宅單位機電裝置數量説明表

	Crown Tov	ver	26 26	6/F 6樓	27 27	//F /樓
Location 位置	Exposed Type 外露形	Non-exposed Type 非外露形	Villa A	Villa B	Penthouse A	Penthouse B
	Lighting Switch 燈掣		1	1	1	1
	Lighting Point 燈位		8	8	8	8
	Twin Socket Outlet 雙頭插座		1	1	1	1
	Twin Socket Outlet with USB Module 雙頭連USB插座		1	1	1	1
		Single Socket Outlet 單頭插座	1	1	1	1
		Single Socket Outlet for Refrigerator 單頭插座供雪櫃	1	1	1	1
		Single Socket Outlet for Washer Dryer 單頭插座供洗衣乾衣機	1	1	1	1
		Single Socket Outlet for Dish Washer 單頭插座供洗碗碟機	1	1	1	1
Kitchen 廚房		Single Socket Outlet for Exhaust Hood 單頭插座供抽油煙機	1	1	1	1
		Single Socket Outlet for Wine Cellar 單頭插座供酒櫃	1	1	1	1
		Connection Unit for Steam Oven 電接駁點供蒸焗爐	1	1	1	1
		Connection Unit for Oven 電接駁點供焗爐	1	1	1	1
		Connection Unit for Induction Hob 電接駁點供電磁爐	1	1	1	1
		Connection Unit for Electric Water Heater 電接駁點供電熱水爐	1	1	1	1
		Fuse Spur Unit for Gas Hob 菲士蘇供煤氣爐	2	2	2	2
		Fuse Spur Unit for Exhaust Fan 菲士蘇供抽氣扇	2	2	2	2
		Fuse Spur Unit for Kitchen Cabinet Lighting 菲士蘇供廚櫃燈	2	2	2	2

Notes:

- 1. The number as shown in the above table denotes the numbers provided.
- 2. The symbol " " as shown in the above table denotes "Not Provided".
- 3. The symbol " / " as shown in the above table denotes "Not Applicable".

- 1. 上表顯示的數目代表提供的數量。
- 2. 上表 " " 代表「不提供」。
- 3. 上表 " / " 代表「不適用」。

Schedule of Mechanical and Electrical Provisions of Residential Flats 住宅單位機電裝置數量説明表

	Crown T		26 26		2° 2°	7/F 7樓
Location 位置	Exposed Type 外露形	Non-exposed Type 非外露形	Villa A	Villa B	Penthouse A	Penthouse B
		Washer Dryer Connection Point 洗衣乾衣機接駁點	1	1	1	1
Kitchen		Dish Washer Connection Point 洗碗碟機接駁點	1	1	1	1
廚房		Towngas Connection Point 煤氣接駁點	2	2	2	2
		Fuse Spur Unit for Air-conditioner Unit 菲士蘇供冷氣機	1	1	1	1
	Lighting Point 燈位		7	7	7	7
		Single Socket Outlet with USB Module 單頭連USB插座	1	1	1	1
Master Bathroom 主人浴室		Power Supply Point for Electric Water Heater 供電位供電熱水爐	1	1	1	1
		Connection Unit for Thermo-ventilator 電接駁點供浴室寶	1	1	1	1
		Fuse Spur Unit for Cabinet Lighting 菲士蘇供櫃燈	2	2	2	2
	Lighting Point 燈位		5	5	5	5
		Single Socket Outlet with USB Module 單頭連USB插座	1	1	1	1
Bathroom 2 浴室 2		Power Supply Point for Electric Water Heater 供電位供電熱水爐	1	1	1	1
		Connection Unit for Thermo-ventilator 電接駁點供浴室寶	1	1	1	1
		Fuse Spur Unit for Cabinet Lighting 菲士蘇供櫃燈	2	2	2	2

Notes:

- 1. The number as shown in the above table denotes the numbers provided.
- 2. The symbol " " as shown in the above table denotes "Not Provided".
- 3. The symbol " / " as shown in the above table denotes "Not Applicable".

- 1. 上表顯示的數目代表提供的數量。
- 2. 上表 " " 代表「不提供」。
- 3. 上表 " / " 代表「不適用」。

Schedule of Mechanical and Electrical Provisions of Residential Flats

住宅單位機電裝置數量説明表

	Crown Tower		26 26	i/F i樓	27 27	//F /樓
Location 位置	Exposed Type 外露形	Non-exposed Type 非外露形	Villa A	Villa B	Penthouse A	Penthouse B
	Lighting Point 燈位		4	4	4	4
		Single Socket Outlet with USB Module 單頭連USB插座	1	1	1	1
Bathroom 浴室		Power Supply Point for Electric Water Heater 供電位供電熱水爐	1	1	1	1
		Connection Unit for Thermo-ventilator 電接駁點供浴室寶	1	1	1	1
		Fuse Spur Unit for Cabinet Lighting 菲士蘇供櫃燈	2	2	2	2
	Lighting Switch 燈掣		1	1	1	1
Store Room 儲物房	Lighting Point 燈位		1	1	1	1
	Single Socket Outlet 單頭插座		1	1	1	1
Balcony 露台	Lighting Point 燈位		1	1	1	1
Utility Platform 工作平台	Lighting Point 燈位		1	1	1	1

Notes:

- 1. The number as shown in the above table denotes the numbers provided.
- 2. The symbol " " as shown in the above table denotes "Not Provided".
- 3. The symbol " / " as shown in the above table denotes "Not Applicable".

- 1. 上表顯示的數目代表提供的數量。
- 2. 上表 " " 代表「不提供」。
- 3. 上表 " / " 代表「不適用」。

Schedule of Mechanical and Electrical Provisions of Residential Flats 住宅單位機電裝置數量説明表

	Crown Tower		26 26	i/F i樓		27/F 27 樓	
Location 位置	Exposed Type 外露形	Non-exposed Type 非外露形	Villa A	Villa B	Penthouse A	Penthouse B	
	Lighting Point 燈位		6	8	1	1	
	Single Waterproof Socket Outlet 單頭防水插座		1	1	1	1	
Flat Roof 平台		Waterproof Fuse Spur Unit for BBQ Counter Lighting 防水菲士蘇供燒烤桌燈	1	1	1	1	
		Power Supply Point for Electric Water Heater 供電位供電熱水爐	-	1	1	1	
		Power Supply Point 供電位	-	1	1	1	
	Waterproof Lighting Switch 防水燈掣		1	1	1	1	
	Lighting Point 燈位		1	1	22	19	
Roof	Single Waterproof Socket Outlet 單頭防水插座		1	1	1	1	
天台		Waterproof Fuse Spur Unit for BBQ Counter Lighting 防水菲士蘇供燒烤桌燈	1	1	1	1	
		Power Supply Point for Electric Water Heater 供電位供電熱水爐	1	1	1	1	
		Power Supply Point 供電位	1	1	1	1	

Notes:

- 1. The number as shown in the above table denotes the numbers provided.
- 2. The symbol " " as shown in the above table denotes "Not Provided".
- 3. The symbol " / " as shown in the above table denotes "Not Applicable".

- 1. 上表顯示的數目代表提供的數量。
- 2. 上表 " " 代表「不提供」。
- 3. 上表 " / " 代表「不適用」。

Schedule of Mechanical and Electrical Provisions of Residential Flats

單位機電裝置數量説明表

	Queen Tower 1		6/F 6樓	
Location 位置	Exposed Type 外露形	Non-exposed Type 非外露形	Garden Suite A	Garden Suite B
Main Entrance 大門入口	Door Bell Button 門鐘掣		1	1
八八八口] 埋手	Distribution Board 配電箱	1	1
		Door Bell 門鐘	1	1
		Fuse Spur Unit for Door Bell 菲士蘇供門鐘	1	1
		Fuse Spur Unit for Cabinet Lighting 菲士蘇供櫃燈	1	1
		Single Socket Outlet 單頭插座	2	2
		Twin Socket Outlet 雙頭插座	1	1
		Fiber Outlet 光纖插座	1	1
Living Room and		Data Point 網絡插座	1	1
Dining Room 客廳及飯廳		LAN Port Faceplate 區域網絡連接埠	2	2
	Lighting Switch 燈掣		6	6
	Lighting Point 燈位		7	7
	Equipment Switch 設備開關		4	4
	Single Socket Outlet with USB Module 單頭連USB插座		1	1
	Twin Socket Outlet 雙頭插座		5	5
	Twin Socket Outlet with USB Module 雙頭連USB插座		1	1
	TV / FM Outlet 電視 / 電台天線插座		2	2

Notes:

- 1. The number as shown in the above table denotes the numbers provided.
- 2. The symbol " " as shown in the above table denotes "Not Provided".
- 3. The symbol " / " as shown in the above table denotes "Not Applicable".

- 1. 上表顯示的數目代表提供的數量。
- 2. 上表 " " 代表「不提供」。
- 3. 上表 " / " 代表「不適用」。

Schedule of Mechanical and Electrical Provisions of Residential Flats

單位機電裝置數量説明表

	Queen Tower	1		/F 樓
Location 位置	Exposed Type 外露形	Non-exposed Type 非外露形	Garden Suite A	Garden Suite B
	Telephone Outlet 電話插座		2	2
Living Room and	Data Point 網絡插座		2	2
Dining Room 客廳及飯廳	Fuse Spur Unit for Air-conditioner Unit		2	2
	<u>菲士蘇供冷氣機</u> Fuse Spur Unit for Electric Curtain		2	2
	菲士蘇供電動窗簾 Lighting Switch		2	2
	/ <u>燈掣</u> Lighting Point		2	2
	燈位 Equipment Switch			
	設備開關 Twin Socket Outlet		1	1
	雙頭插座 Single Socket Outlet with USB Module		1	1
Master Bedroom	單頭連USB插座 TV / FM Outlet		2	2
主人睡房	電視/電台天線插座		1	1
	Data Point 網絡插座		1	1
	Fuse Spur Unit for Electric Curtain 菲士蘇供電動窗簾		1	1
		Fuse Spur Unit for Cabinet Lighting 菲士蘇供櫥燈	1	1
	Fuse Spur Unit for Air-conditioner Unit 菲士蘇供冷氣機		1	1

Notes:

- 1. The number as shown in the above table denotes the numbers provided.
- 2. The symbol " " as shown in the above table denotes "Not Provided".
- 3. The symbol " / " as shown in the above table denotes "Not Applicable".

- 1. 上表顯示的數目代表提供的數量。
- 2. 上表 " " 代表「不提供」。
- 3. 上表 " / " 代表「不適用」。

Schedule of Mechanical and Electrical Provisions of Residential Flats

單位機電裝置數量説明表

	Queen Tower 1			F 樓
Location 位置	Exposed Type 外露形	Non-exposed Type 非外露形	Garden Suite A	Garden Suite B
	Lighting Switch 燈掣		1	1
	Lighting Point 燈位		1	1
	Single Socket Outlet 單頭插座		1	1
Bedroom 2	Twin Socket Outlet 雙頭插座		1	1
睡房2	Twin Socket Outlet with USB Module 雙頭連USB插座		1	1
	TV / FM Outlet 電視 / 電台天線插座		1	1
	Data Point 網絡插座		1	1
	Fuse Spur Unit for Air-conditioner Unit		1	1
	Lighting Switch 燈掣		1	1
	Lighting Point 燈位		1	1
	Single Socket Outlet 單頭插座		1	1
Bedroom 3	Twin Socket Outlet 雙頭插座		1	1
睡房3	Twin Socket Outlet with USB Module 雙頭連USB插座		1	1
	TV / FM Outlet 電視 / 電台天線插座		1	1
	Data Point 網絡插座		1	1
	Fuse Spur Unit for Air-conditioner Unit 菲士蘇供冷氣機		1	1

Notes:

- 1. The number as shown in the above table denotes the numbers provided.
- 2. The symbol " " as shown in the above table denotes "Not Provided".
- 3. The symbol " / " as shown in the above table denotes "Not Applicable".

- 1. 上表顯示的數目代表提供的數量。
- 2. 上表 " " 代表「不提供」。
- 3. 上表 " / " 代表「不適用」。

Schedule of Mechanical and Electrical Provisions of Residential Flats 單位機電裝置數量説明表

Queen Tower 1		6/F 6樓		
Location 位置	Exposed Type 外露形	Non-exposed Type 非外露形	Garden Suite A	Garden Suite B
	Lighting Switch 燈掣		1	1
	Lighting Point 燈位		1	1
	Single Socket Outlet 單頭插座		1	1
Bedroom 4	Twin Socket Outlet 雙頭插座		1	1
睡房4	Twin Socket Outlet with USB Module 雙頭連USB插座		1	1
	TV / FM Outlet 電視 / 電台天線插座		1	1
	Data Point 網絡插座		1	1
	Fuse Spur Unit for Air-conditioner Unit 菲士蘇供冷氣機		1	1
	Lighting Switch 燈掣		1	1
	Lighting Point 燈位		1	1
	Single Socket Outlet 單頭插座		1	1
Study Room	Twin Socket Outlet 雙頭插座		1	1
書房	Twin Socket Outlet with USB Module 雙頭連USB插座		1	1
	TV / FM Outlet 電視 / 電台天線插座		1	1
	Data Point 網絡插座		1	1
	Fuse Spur Unit for Air-conditioner Unit 菲士蘇供冷氣機		1	1

Notes:

- 1. The number as shown in the above table denotes the numbers provided.
- 2. The symbol " " as shown in the above table denotes "Not Provided".
- 3. The symbol " / " as shown in the above table denotes "Not Applicable".

- 1. 上表顯示的數目代表提供的數量。
- 2. 上表 " " 代表「不提供」。
- 3. 上表 "/"代表「不適用」。

Schedule of Mechanical and Electrical Provisions of Residential Flats

單位機電裝置數量説明表

	Queen Tower 1		6/F 6樓	
Location 位置	Exposed Type 外露形	Non-exposed Type 非外露形	Garden Suite A	Garden Suite B
	Lighting Switch 燈掣		1	1
	Lighting Point 燈位		2	2
Utility Room (with Lavatory)	Twin Socket Outlet 雙頭插座		1	1
工作間 (連洗手間)	Equipment Switch 設備開關		1	1
	Fuse Spur Unit for Air-conditioner Unit 菲士蘇供冷氣機		1	1
		Power Supply Point for Electric Water Heater 供電位供電熱水爐	1	1
	Lighting Switch 燈掣		1	1
	Lighting Point 燈位		8	8
	Twin Socket Outlet 雙頭插座		1	1
	Twin Socket Outlet with USB Module 雙頭連USB插座		1	1
Kitchen		Single Socket Outlet 單頭插座	1	1
廚房		Single Socket Outlet for Refrigerator 單頭插座供雪櫃	1	1
		Single Socket Outlet for Washer Dryer 單頭插座供洗衣乾衣機	1	1
		Single Socket Outlet for Exhaust Hood 單頭插座供抽油煙機	1	1
		Single Socket Outlet for Wine Cellar 單頭插座供酒櫃	1	1
		Single Socket Outlet for Dish Washer 單頭插座供洗碗碟機	1	1

Notes:

- 1. The number as shown in the above table denotes the numbers provided.
- 2. The symbol " " as shown in the above table denotes "Not Provided".
- 3. The symbol " / " as shown in the above table denotes "Not Applicable".

- 1. 上表顯示的數目代表提供的數量。
- 2. 上表 " " 代表「不提供」。
- 3. 上表 " / " 代表「不適用」。

Schedule of Mechanical and Electrical Provisions of Residential Flats

單位機電裝置數量説明表

Queen Tower 1			6/F 6樓	
Location 位置	Exposed Type 外露形	Non-exposed Type 非外露形	Garden Suite A	Garden Suite B
		Connection Unit for Steam Oven 電接駁點供蒸焗爐	1	1
		Connection Unit for Oven 電接駁點供焗爐	1	1
		Connection Unit for Induction Hob 電接駁點供電磁爐	1	1
		Connection Unit for Electric Water Heater 電接駁點供電熱水爐	1	1
		Fuse Spur Unit for Gas Hob 菲士蘇供煤氣爐	2	2
Kitchen 廚房		Fuse Spur Unit for Exhaust Fan 菲士蘇供抽氣扇	2	2
		Fuse Spur Unit for Kitchen Cabinet Lighting 菲士蘇供廚櫃燈	2	2
		Washing Dryer Connection Point 洗衣乾衣機接駁點	1	1
		Dish Washer Connection Point 洗碗碟機接駁點	1	1
		Towngas Connection Point 煤氣接駁點	2	2
		Fuse Spur Unit for Air-conditioner Unit 菲士蘇供冷氣機	1	1
	Lighting Point 燈位		6	6
		Single Socket Outlet with USB Module 單頭連USB插座	1	1
Master Bathroom 主人浴室		Power Supply Point for Electric Water Heater 供電位供電熱水爐	1	1
		Connection Unit for Thermo-ventilator 電接駁點供浴室寶	1	1
		Fuse Spur Unit for Cabinet Lighting 菲士蘇供櫃燈	2	2

Notes:

- 1. The number as shown in the above table denotes the numbers provided.
- 2. The symbol " " as shown in the above table denotes "Not Provided".
- 3. The symbol " / " as shown in the above table denotes "Not Applicable".

- 1. 上表顯示的數目代表提供的數量。
- 2. 上表 " " 代表「不提供」。
- 3. 上表 " / " 代表「不適用」。

Schedule of Mechanical and Electrical Provisions of Residential Flats

單位機電裝置數量説明表

	Queen Tower 1			6/F 6樓		
Location 位置	Exposed Type 外露形	Non-exposed Type 非外露形	Garden Suite A	Garden Suite B		
	Lighting Point 燈位		4	4		
		Single Socket Outlet with USB Module 單頭連USB插座	1	1		
Bathroom 浴室		Power Supply Point for Electric Water Heater 供電位供電熱水爐	1	1		
/ -		Connection Unit for Thermo-ventilator 電接駁點供浴室寶	1	1		
		Fuse Spur Unit for Cabinet Lighting 菲士蘇供櫃燈	2	2		
Utility Platform 工作平台	Lighting Point 燈位		1	1		
	Lighting Point 燈位		12	11		
	Single Waterproof Socket Outlet 單頭防水插座		3	3		
Private Garden		Waterproof Fuse Spur Unit for BBQ Counter Lighting 防水菲士蘇供燒烤爐燈	1	1		
私人花園		Waterproof Fuse Spur Unit for Sensor Faucet 防水菲士蘇供感應器水龍頭	1	1		
		Power Supply Point for Electric Water Heater 供電位供電熱水爐	1	1		
		Power Supply Point 供電位	1	1		

Notes:

- 1. The number as shown in the above table denotes the numbers provided.
- 2. The symbol " " as shown in the above table denotes "Not Provided".
- 3. The symbol " / " as shown in the above table denotes "Not Applicable".

- 1. 上表顯示的數目代表提供的數量。
- 2. 上表 " " 代表「不提供」。
- 3. 上表 " / " 代表「不適用」。

Schedule of Mechanical and Electrical Provisions of Residential Flats

單位機電裝置數量説明表

Queen Tower 1		7/F - 12/F, 15/F - 23/F & 25/F 7樓至12樓、15樓至23樓及25			
Location 位置	Exposed Type 外露形	Non-exposed Type 非外露形	А	В	С
Main Entrance 大門入口	Door Bell Button 門鐘掣		1	1	1
ЛПЛП	7.522.3	Distribution Board 配電箱	1	1	1
		Door Bell 門鐘	1	1	1
		Fuse Spur Unit for Door Bell 菲士蘇供門鐘	1	1	1
		Fuse Spur Unit for Cabinet Lighting 菲士蘇供櫃燈	1	1	1
		Single Socket Outlet 單頭插座	2	2	2
		Twin Socket Outlet 雙頭插座	1	1	1
		Fiber Outlet 光纖插座	1	1	1
Living Room and Dining Room		Data Point 網絡插座	1	1	1
客廳及飯廳		LAN Port Faceplate 區域網絡連接埠	2	2	2
	Lighting Switch <u>燈</u> 掣		6	5	6
	Lighting Point 燈位		7	5	7
	Equipment Switch 設備開關		4	4	4
	Single Socket Outlet with USB Module 單頭連USB插座		1	1	1
	Twin Socket Outlet 雙頭插座		5	5	5
	Twin Socket Outlet with USB Module 雙頭連USB插座		1	1	1
	TV / FM Outlet 電視 / 電台天線插座		2	2	2

Notes:

- 1. The number as shown in the above table denotes the numbers provided.
- 2. The symbol " " as shown in the above table denotes "Not Provided".
- 3. The symbol " / " as shown in the above table denotes "Not Applicable".

- 1. 上表顯示的數目代表提供的數量。
- 2. 上表 " " 代表「不提供」。
- 3. 上表 " / " 代表「不適用」。

Schedule of Mechanical and Electrical Provisions of Residential Flats

單位機電裝置數量説明表

	Queen Tower 1			7/F - 12/F, 15/F - 23/F & 25/F 7樓至12樓、15樓至23樓及25		
Location 位置	Exposed Type 外露形	Non-exposed Type 非外露形	A	В	С	
Living Room and Dining Room	Telephone Outlet 電話插座		2	2	2	
	Data Point 網絡插座		2	2	2	
客廳及飯廳	Fuse Spur Unit for Air-conditioner Unit 菲士蘇供冷氣機		2	2	2	
	Fuse Spur Unit for Electric Curtain 菲士蘇供電動窗簾		2	1	2	
	Lighting Switch 燈掣		2	3	2	
	Lighting Point 燈位		2	2	2	
	Equipment Switch 設備開關		1	1	1	
	Twin Socket Outlet 雙頭插座		1	1	1	
Master Bedroom	Single Socket Outlet with USB Module 單頭連USB插座		2	2	2	
主人睡房	TV / FM Outlet 電視 / 電台天線插座		1	1	1	
	Data Point 網絡插座		1	1	1	
		Fuse Spur Unit for Cabinet Lighting 菲士蘇供櫥燈	1	1	1	
	Fuse Spur Unit for Electric Curtain 菲士蘇供電動窗簾		1	1	1	
	Fuse Spur Unit for Air-conditioner Unit 菲士蘇供冷氣機		1	1	1	

Notes:

- 1. The number as shown in the above table denotes the numbers provided.
- 2. The symbol " " as shown in the above table denotes "Not Provided".
- 3. The symbol " / " as shown in the above table denotes "Not Applicable".

- 1. 上表顯示的數目代表提供的數量。
- 2. 上表 " " 代表「不提供」。
- 3. 上表 " / " 代表「不適用」。

Schedule of Mechanical and Electrical Provisions of Residential Flats

單位機電裝置數量説明表

	Queen Tower 1		7/F - 12/F, 15/F - 23/F & 25/F 7樓至12樓、15樓至23樓及25		
Location 位置	Exposed Type 外露形	Non-exposed Type 非外露形	Α	В	С
	Lighting Switch 燈掣		1	1	1
	Lighting Point 燈位		1	1	1
	Single Socket Outlet 單頭插座		1	1	1
Bedroom 2	Twin Socket Outlet 雙頭插座		1	1	1
睡房2	Twin Socket Outlet with USB Module 雙頭連USB插座		1	1	1
	TV / FM Outlet 電視 / 電台天線插座		1	1	1
	Data Point 網絡插座		1	1	1
	Fuse Spur Unit for Air-conditioner Unit 菲士蘇供冷氣機		1	1	1
	Lighting Switch 燈掣		1	1	1
	Lighting Point 燈位		1	1	1
	Single Socket Outlet 單頭插座		1	1	1
Bedroom 3	Twin Socket Outlet 雙頭插座		1	1	1
睡房3	Twin Socket Outlet with USB Module 雙頭連USB插座		1	1	1
	TV / FM Outlet 電視 / 電台天線插座		1	1	1
	Data Point 網絡插座		1	1	1
	Fuse Spur Unit for Air-conditioner Unit 菲士蘇供冷氣機		1	1	1

Notes:

- 1. The number as shown in the above table denotes the numbers provided.
- 2. The symbol " " as shown in the above table denotes "Not Provided".
- 3. The symbol " / " as shown in the above table denotes "Not Applicable".

- 1. 上表顯示的數目代表提供的數量。
- 2. 上表 " " 代表「不提供」。
- 3. 上表 " / " 代表「不適用」。

Schedule of Mechanical and Electrical Provisions of Residential Flats

單位機電裝置數量説明表

	Queen Tower 1		7/F - 12/ 7樓至12樓	7/F - 12/F, 15/F - 23/F & 25/F 7樓至12樓、15樓至23樓及25樓		
Location 位置	Exposed Type 外露形	Non-exposed Type 非外露形	А	В	С	
	Lighting Switch 燈掣		1	1	1	
	Lighting Point 燈位		1	1	1	
	Single Socket Outlet 單頭插座		1	1	1	
Bedroom 4	Twin Socket Outlet 雙頭插座		1	1	1	
睡房4	Twin Socket Outlet with USB Module 雙頭連USB插座		1	1	1	
	TV / FM Outlet 電視 / 電台天線插座		1	1	1	
	Data Point 網絡插座		1	1	1	
	Fuse Spur Unit for Air-conditioner Unit 菲士蘇供冷氣機		1	1	1	
	Lighting Switch 燈掣		1	1	1	
	Lighting Point 燈位		1	1	1	
	Single Socket Outlet 單頭插座		1	1	1	
Study Room	Twin Socket Outlet 雙頭插座		1	1	1	
書房	Twin Socket Outlet with USB Module 雙頭連USB插座		1	1	1	
	TV / FM Outlet 電視 / 電台天線插座		1	1	1	
	Data Point 網絡插座		1	1	1	
	Fuse Spur Unit for Air-conditioner Unit 菲士蘇供冷氣機		1	1	1	

Notes:

- 1. The number as shown in the above table denotes the numbers provided.
- 2. The symbol " " as shown in the above table denotes "Not Provided".
- 3. The symbol " / " as shown in the above table denotes "Not Applicable".

- 1. 上表顯示的數目代表提供的數量。
- 2. 上表 " " 代表「不提供」。
- 3. 上表 " / " 代表「不適用」。

Schedule of Mechanical and Electrical Provisions of Residential Flats 單位機電裝置數量説明表

7/F - 12/F, 15/F - 23/F & 25/F Queen Tower 1 7樓至12樓、15樓至23樓及25梯 Exposed Type Location Non-exposed Type 位置 外露形 非外露形 Lighting Switch 1 Lighting Point 2 2 2 Twin Socket Outlet Utility Room 1 雙頭插座 (with Lavatory) Equipment Switch 工作間 (連洗手間) 1 1 1 設備開關 Fuse Spur Unit for Air-conditioner Unit 1 1 菲士蘇供冷氣機 Power Supply Point for Electric Water Heater 1 1 1 供電位供電熱水爐 Lighting Switch Lighting Point 8 8 5 燈位 Twin Socket Outlet 1 1 雙頭插座 Twin Socket Outlet with USB Module 1 雙頭連USB插座 Single Socket Outlet 1 1 Kitchen 單頭插座 Single Socket Outlet for Refrigerator 廚房 1 單頭插座供雪櫃 Single Socket Outlet for Washer Dryer 單頭插座供洗衣乾衣機 Single Socket Outlet for Exhaust Hood 單頭插座供抽油煙機 Single Socket Outlet for Wine Cellar 1 單頭插座供酒櫃 Single Socket Outlet for Combi Steam Microwave Oven 1

單頭插座供微波焗爐

Notes:

- 1. The number as shown in the above table denotes the numbers provided.
- 2. The symbol " " as shown in the above table denotes "Not Provided".
- 3. The symbol " / " as shown in the above table denotes "Not Applicable".

- 1. 上表顯示的數目代表提供的數量。
- 2. 上表 "- "代表「不提供」。
- 3. 上表 "/"代表「不適用」。

Schedule of Mechanical and Electrical Provisions of Residential Flats 單位機電裝置數量説明表

	Queen Tower 1			F, 15/F - 23/ §、15樓至2	
Location 位置	Exposed Type 外露形	Non-exposed Type 非外露形	А	В	С
		Connection Unit for Steam Oven 電接駁點供蒸焗爐	1	-	1
		Connection Unit for Oven 電接駁點供焗爐	1	-	1
		Connection Unit for Induction Hob 電接駁點供電磁爐	1	1	1
		Connection Unit for Electric Water Heater 電接駁點供電熱水爐	1	1	1
Kitchen		Fuse Spur Unit for Gas Hob 菲士蘇供煤氣爐	2	2	2
廚房		Fuse Spur Unit for Exhaust Fan 菲士蘇供抽氣扇	2	2	2
		Fuse Spur Unit for Kitchen Cabinet Lighting 菲士蘇供廚櫃燈	2	2	2
		Washing Dryer Connection Point 洗衣乾衣機接駁點	1	1	1
		Towngas Connection Point 煤氣接駁點	2	2	2
		Fuse Spur Unit for Air-conditioner Unit 菲士蘇供冷氣機	1	-	1
	Lighting Point 燈位		6	5	6
		Single Socket Outlet with USB Module 單頭連USB插座	1	1	1
Master Bathroom 主人浴室		Power Supply Point for Electric Water Heater 供電位供電熱水爐	1	1	1
		Connection Unit for Thermo-ventilator 電接駁點供浴室寶	1	1	1
		Fuse Spur Unit for Cabinet Lighting 菲士蘇供櫃燈	2	2	2

Notes:

- 1. The number as shown in the above table denotes the numbers provided.
- 2. The symbol " " as shown in the above table denotes "Not Provided".
- 3. The symbol " / " as shown in the above table denotes "Not Applicable".

- 1. 上表顯示的數目代表提供的數量。
- 2. 上表 " " 代表「不提供」。
- 3. 上表 " / " 代表「不適用」。

Schedule of Mechanical and Electrical Provisions of Residential Flats 單位機電裝置數量説明表

	Queen Tower 1		7/F - 12/F, 15/F - 23/F & 25 7樓至12樓、15樓至23樓及2		
Location 位置	Exposed Type 外露形	Non-exposed Type 非外露形	A	В	С
	Lighting Point 燈位		4	4	4
		Single Socket Outlet with USB Module 單頭連USB插座	1	1	1
Bathroom 浴室		Power Supply Point for Electric Water Heater 供電位供電熱水爐	1	1	1
		Connection Unit for Thermo-ventilator 電接駁點供浴室寶	1	1	1
		Fuse Spur Unit for Cabinet Lighting 菲士蘇供櫃燈	2	2	2
Balcony 露台	Lighting Point 燈位		1	1	1
Utility Platform 工作平台	Lighting Point 燈位		1	1	1

Notes:

- 1. The number as shown in the above table denotes the numbers provided.
- 2. The symbol " " as shown in the above table denotes "Not Provided".
- 3. The symbol " / " as shown in the above table denotes "Not Applicable".

- 1. 上表顯示的數目代表提供的數量。
- 2. 上表 " " 代表「不提供」。
- 3. 上表 " / " 代表「不適用」。

Schedule of Mechanical and Electrical Provisions of Residential Flats

單位機電裝置數量説明表

	Queen Tower 1		26/F 26樓		27/F 27 樓	
Location 位置	Exposed Type 外露形	Non-exposed Type 非外露形	Villa A	Villa B	Penthouse A	Penthouse B
Main Entrance	Door Bell Button		4	4	4	4
大門入口	門鐘掣		1	1	1	1
		Distribution Board 配電箱	-	1	-	1
		Door Bell 門鐘	1	1	1	1
		Fuse Spur Unit for Door Bell 菲士蘇供門鐘	1	1	1	1
		Fuse Spur Unit for Cabinet Lighting 菲士蘇供櫃燈	1	1	1	1
		Single Socket Outlet 單頭插座	2	2	2	2
		Twin Socket Outlet 雙頭插座	1	1	1	1
		Fiber Outlet 光纖插座	1	1	1	1
Living Room and		Data Point 網絡插座	1	1	1	1
Dining Room 客廳及飯廳		LAN Port Faceplate 區域網絡連接埠	2	2	2	2
	Lighting Switch 燈掣		7	7	7	8
	Lighting Point 燈位		8	7	11	9
	Equipment Switch 設備開關		4	4	4	4
	Single Socket Outlet with USB Module 單頭連USB插座		1	1	1	1
	Twin Socket Outlet 雙頭插座		5	5	5	4
	Twin Socket Outlet with USB Module 雙頭連USB插座		1	1	1	1
	TV / FM Outlet 電視 / 電台天線插座		2	2	2	2

Notes:

- 1. The number as shown in the above table denotes the numbers provided.
- 2. The symbol " " as shown in the above table denotes "Not Provided".
- 3. The symbol " / " as shown in the above table denotes "Not Applicable".

- 1. 上表顯示的數目代表提供的數量。
- 2. 上表 " " 代表「不提供」。
- 3. 上表 " / " 代表「不適用」。

Schedule of Mechanical and Electrical Provisions of Residential Flats

單位機電裝置數量説明表

	Queen Tower 1			26/F 26樓		27/F 27樓	
Location 位置	Exposed Type 外露形	Non-exposed Type 非外露形	Villa A	Villa B	Penthouse A	Penthouse B	
	Telephone Outlet 電話插座		2	2	2	2	
Living Room and	Data Point 網絡插座		2	2	2	2	
Dining Room 客廳及飯廳	Fuse Spur Unit for Air-conditioner Unit 菲士蘇供冷氣機		3	2	3	2	
	Fuse Spur Unit for Electric Curtain 菲士蘇供電動窗簾		2	2	2	2	
	Lighting Switch 燈掣		2	2	2	2	
	Lighting Point 燈位		2	2	2	2	
	Equipment Switch 設備開關		1	1	1	1	
	Twin Socket Outlet 雙頭插座		1	1	1	1	
Master Bedroom	Single Socket Outlet with USB Module 單頭連USB插座		2	2	2	2	
主人睡房	TV / FM Outlet 電視 / 電台天線插座		1	1	1	1	
	Data Point 網絡插座		1	1	1	1	
	Fuse Spur Unit for Electric Curtain 菲士蘇供電動窗簾		1	1	1	1	
	Fuse Spur Unit for Air-conditioner Unit 菲士蘇供冷氣機		1	1	1	1	
	Annual N. N. T. Or per	Fuse Spur Unit for Cabinet Lighting 菲士蘇供櫥燈	1	1	1	1	

Notes:

- 1. The number as shown in the above table denotes the numbers provided.
- 2. The symbol " " as shown in the above table denotes "Not Provided".
- 3. The symbol " / " as shown in the above table denotes "Not Applicable".

- 1. 上表顯示的數目代表提供的數量。
- 2. 上表 " " 代表「不提供」。
- 3. 上表 "/"代表「不適用」。

Schedule of Mechanical and Electrical Provisions of Residential Flats

單位機電裝置數量説明表

	Queen Tower 1			26/F 26樓		27/F 27樓	
Location 位置	Exposed Type 外露形	Non-exposed Type 非外露形	Villa A	Villa B	Penthouse A	Penthouse B	
	Lighting Switch 燈掣		1	1	1	1	
	Lighting Point 燈位		1	1	1	1	
	Single Socket Outlet 單頭插座		1	1	1	1	
Bedroom 2	Twin Socket Outlet 雙頭插座		1	1	1	1	
睡房2	Twin Socket Outlet with USB Module 雙頭連USB插座		1	1	1	1	
	TV / FM Outlet 電視 / 電台天線插座		1	1	1	1	
	Data Point 網絡插座		1	1	1	1	
	Fuse Spur Unit for Air-conditioner Unit 菲士蘇供冷氣機		1	1	1	1	
	Lighting Switch <u></u> 燈掣		1	1	1	1	
	Lighting Point 燈位 Single Socket Outlet		1	1	1	1	
	單頭插座 Twin Socket Outlet		1	1	1	1	
Bedroom 3 睡房3	雙頭插座 Twin Socket Outlet with USB Module		1	1	1	1	
哩 <i>厉</i> 3	雙頭連USB插座 TV / FM Outlet		1	1	1	1	
	電視 / 電台天線插座 Data Point		1	1	1	1	
	網絡插座 Fuse Spur Unit for Air-conditioner Unit		1	1	1	1	
	菲士蘇供冷氣機		1	1	1	1	

- 1. The number as shown in the above table denotes the numbers provided.
- 2. The symbol " " as shown in the above table denotes "Not Provided".
- 3. The symbol " / " as shown in the above table denotes "Not Applicable".

- 1. 上表顯示的數目代表提供的數量。
- 2. 上表 " " 代表「不提供」。
- 3. 上表 " / " 代表「不適用」。

Schedule of Mechanical and Electrical Provisions of Residential Flats 單位機電裝置數量説明表

	Queen Tower 1		26/F 26樓		27/F 27 樓	
Location 位置	Exposed Type 外露形	Non-exposed Type 非外露形	Villa A	Villa B	Penthouse A	Penthouse B
	Lighting Switch 燈掣		1	1	1	1
	Lighting Point 燈位		1	1	1	1
	Single Socket Outlet 單頭插座		1	1	1	1
Bedroom 4	Twin Socket Outlet 雙頭插座		1	1	1	/
睡房4	Twin Socket Outlet with USB Module 雙頭連USB插座		1	1	1	1
	TV / FM Outlet 電視 / 電台天線插座		1	1	1	1
	Data Point 網絡插座		1	1	1	1
	Fuse Spur Unit for Air-conditioner Unit 菲士蘇供冷氣機		1	1	1	1
	Lighting Switch <u>燈</u> 掣		1	1	1	1
	Lighting Point 燈位		1	1	1	1
	Single Socket Outlet 單頭插座		1	1	1	1
Study Room	Twin Socket Outlet 雙頭插座		1	1	1	1
書房	Twin Socket Outlet with USB Module 雙頭連USB插座		1	1	1	1
	TV / FM Outlet 電視 / 電台天線插座		I	1	1	1
	Data Point 網絡插座		1	1	1	1
	Fuse Spur Unit for Air-conditioner Unit 菲士蘇供冷氣機		1	1	1	1

Notes:

- 1. The number as shown in the above table denotes the numbers provided.
- 2. The symbol " " as shown in the above table denotes "Not Provided".
- 3. The symbol " / " as shown in the above table denotes "Not Applicable".

- 1. 上表顯示的數目代表提供的數量。
- 2. 上表 " " 代表「不提供」。
- 3. 上表 " / " 代表「不適用」。

Schedule of Mechanical and Electrical Provisions of Residential Flats

單位機電裝置數量説明表

	Queen Towe	er 1		26/F 26 樓		27/F 27樓	
Location 位置	Exposed Type 外露形	Non-exposed Type 非外露形	Villa A	Villa B	Penthouse A	Penthouse B	
	Distribution Board 配電箱		1	-	1	-	
	Lighting Switch 燈掣		1	1	1	1	
Utility Room	Lighting Point 燈位		2	2	2	2	
(with Lavatory)	Twin Socket Outlet 雙頭插座		1	1	1	1	
工作間 (連洗手間)	Equipment Switch 設備開關		1	1	1	1	
	Fuse Spur Unit for Air-conditioner Unit 菲士蘇供冷氣機		1	1	1	1	
		Power Supply Point for Electric Water Heater 供電位供電熱水爐	1	1	1	1	
	Lighting Switch 燈掣		1	1	1	1	
	Lighting Point 燈位		8	8	8	8	
	Twin Socket Outlet 雙頭插座		1	1	1	1	
	Twin Socket Outlet with USB Module 雙頭連USB插座		1	1	1	1	
Kitchen		Single Socket Outlet 單頭插座	1	1	1	1	
廚房		Single Socket Outlet for Refrigerator 單頭插座供雪櫃	1	1	1	1	
		Single Socket Outlet for Washer Dryer 單頭插座供洗衣乾衣機	1	1	1	1	
		Single Socket Outlet for Dish Washer 單頭插座供洗碗碟機	1	1	1	1	
		Single Socket Outlet for Exhaust Hood 單頭插座供抽油煙機	1	1	1	1	
		Single Socket Outlet for Wine Cellar 單頭插座供酒櫃	1	1	1	1	

Notes:

- 1. The number as shown in the above table denotes the numbers provided.
- 2. The symbol " " as shown in the above table denotes "Not Provided".
- 3. The symbol " / " as shown in the above table denotes "Not Applicable".

- 1. 上表顯示的數目代表提供的數量。
- 2. 上表 " " 代表「不提供」。
- 3. 上表 " / " 代表「不適用」。

Schedule of Mechanical and Electrical Provisions of Residential Flats 單位機電裝置數量説明表

	Queen Tower 1		26 26	6/F 3/建	27/F 27樓	
Location 位置	Exposed Type 外露形	Non-exposed Type 非外露形	Villa A	Villa B	Penthouse A	Penthouse B
	开路 ル	Connection Unit for Steam Oven	1	1	1	1
		電接駁點供蒸焗爐 Connection Unit for Oven 電接駁點供焗爐	1	1	1	1
		Connection Unit for Induction Hob 電接駁點供電磁爐	1	1	1	1
		Connection Unit for Electric Water Heater 電接駁點供電熱水爐	1	1	1	1
	Fuse Spur Unit for Gas Hob 菲士蘇供煤氣爐	2	2	2	2	
Kitchen 廚房		Fuse Spur Unit for Exhaust Fan 菲士蘇供抽氣扇	2	2	2	2
		Fuse Spur Unit for Kitchen Cabinet Lighting 菲士蘇供廚櫃燈	2	2	2	2
		Washer Dryer Connection Point 洗衣乾衣機接駁點	1	1	1	1
		Dish Washer Connection Point 洗碗碟機接駁點	1	1	1	1
		Towngas Connection Point 煤氣接駁點	1	1	1	1
		Fuse Spur Unit for Air-conditioner Unit 菲士蘇供冷氣機	1	1	1	1
	Lighting Point 燈位		6	6	6	6
M (D (Single Socket Outlet with USB Module 單頭連USB插座	1	1	1	1
Master Bathroom 主人浴室		Power Supply Point for Electric Water Heater 供電位供電熱水爐	1	1	1	1
		Connection Unit for Thermo-ventilator 電接駁點供浴室寶	1	1	1	1
		Fuse Spur Unit for Cabinet Lighting 菲士蘇供櫃燈	2	2	2	2

Notes:

- 1. The number as shown in the above table denotes the numbers provided.
- 2. The symbol " " as shown in the above table denotes "Not Provided".
- 3. The symbol " / " as shown in the above table denotes "Not Applicable".

- 1. 上表顯示的數目代表提供的數量。
- 2. 上表 " " 代表「不提供」。
- 3. 上表 " / " 代表「不適用」。

Schedule of Mechanical and Electrical Provisions of Residential Flats

單位機電裝置數量説明表

	Queen Tower 1			26/F 26樓		27/F 27樓	
Location 位置	Exposed Type 外露形	Non-exposed Type 非外露形	Villa A	Villa B	Penthouse A	Penthouse B	
Bathroom 浴室	Lighting Point 燈位		4	4	4	4	
		Single Socket Outlet with USB Module 單頭連USB插座	1	1	1	1	
		Power Supply Point for Electric Water Heater 供電位供電熱水爐	1	1	1	1	
		Connection Unit for Thermo-ventilator 電接駁點供浴室寶	1	1	1	1	
		Fuse Spur Unit for Cabinet Lighting 菲士蘇供櫃燈	2	2	2	2	
	Lighting Switch 燈掣		1	1	1	1	
Store Room 儲物房	Lighting Point 燈位		1	1	1	1	
	Single Socket Outlet 單頭插座		1	1	1	1	
Balcony 露台	Lighting Point 燈位		1	1	1	1	
Utility Platform 工作平台	Lighting Point 燈位		1	1	1	1	

Notes:

- 1. The number as shown in the above table denotes the numbers provided.
- 2. The symbol " " as shown in the above table denotes "Not Provided".
- 3. The symbol " / " as shown in the above table denotes "Not Applicable".

- 1. 上表顯示的數目代表提供的數量。
- 2. 上表 " " 代表「不提供」。
- 3. 上表 " / " 代表「不適用」。

Schedule of Mechanical and Electrical Provisions of Residential Flats

單位機電裝置數量説明表

	Queen Tower 1			26/F 26樓		//F /樓
Location 位置	Exposed Type 外露形	Non-exposed Type 非外露形	Villa A	Villa B	Penthouse A	Penthouse B
	Lighting Point 燈位		8	6	1	1
	Single Waterproof Socket Outlet 單頭防水插座		1	1	1	1
Flat Roof 平台		Waterproof Fuse Spur Unit for BBQ Counter Lighting 防水菲士蘇供燒烤桌燈	1	1	1	/
		Power Supply Point for Electric Water Heater 供電位供電熱水爐	1	-	1	/
		Power Supply Point 供電位	1	-	1	1
	Waterproof Lighting Switch 防水燈掣		1	1	1	1
	Lighting Point 燈位		1	1	23	14
Roof	Single Waterproof Socket Outlet 單頭防水插座		1	1	1	1
天台		Waterproof Fuse Spur Unit for BBQ Counter Lighting 防水菲士蘇供燒烤桌燈	1	1	1	1
		Power Supply Point for Electric Water Heater 供電位供電熱水爐	1	1	1	1
		Power Supply Point 供電位	1	1	1	1

Notes:

- 1. The number as shown in the above table denotes the numbers provided.
- 2. The symbol " " as shown in the above table denotes "Not Provided".
- 3. The symbol " / " as shown in the above table denotes "Not Applicable".

- 1. 上表顯示的數目代表提供的數量。
- 2. 上表 " " 代表「不提供」。
- 3. 上表 " / " 代表「不適用」。

Schedule of Mechanical and Electrical Provisions of Residential Flats

單位機電裝置數量説明表

	Queen Towe	r 2		6/F 6樓			
Location 位置	Exposed Type 外露形	Non-exposed Type 非外露形	А	В	С	D	
Main Entrance 大門入口	Door Bell Button 門鐘掣		1	1	1	1	
		Distribution Board 配電箱	1	1	1	1	
		Door Bell 門鐘	1	1	1	1	
		Fuse Spur Unit for Door Bell 菲士蘇供門鐘	1	1	1	1	
		Fuse Spur Unit for Cabinet Lighting 菲士蘇供櫃燈	1	1	1	1	
		Single Socket Outlet 單頭插座	2	2	2	2	
		Twin Socket Outlet 雙頭插座	1	1	1	1	
		Fiber Outlet 光纖插座	1	1	1	1	
Living Room and Dining Room		Data Point 網絡插座	1	1	1	1	
客廳及飯廳		LAN Port Faceplate 區域網絡連接埠	2	2	2	2	
	Lighting Switch 燈掣		6	6	6	6	
	Lighting Point 燈位		7	7	7	7	
	Equipment Switch 設備開關		4	4	4	4	
	Single Socket Outlet with USB Module 單頭連USB插座		1	1	1	1	
	Twin Socket Outlet 雙頭插座		7	5	5	6	
	Twin Socket Outlet with USB Module 雙頭連USB插座		1	1	1	1	
	TV / FM Outlet 電視 / 電台天線插座		2	2	2	2	

Notes:

- 1. The number as shown in the above table denotes the numbers provided.
- 2. The symbol " " as shown in the above table denotes "Not Provided".
- 3. The symbol " / " as shown in the above table denotes "Not Applicable".

- 1. 上表顯示的數目代表提供的數量。
- 2. 上表 " " 代表「不提供」。
- 3. 上表 " / " 代表「不適用」。

Schedule of Mechanical and Electrical Provisions of Residential Flats

單位機電裝置數量説明表

	Queen Tower 2			6/F 6樓			
Location 位置	Exposed Type 外露形	Non-exposed Type 非外露形	Α	В	С	D	
Living Room and Dining Room	Telephone Outlet 電話插座		2	2	2	2	
	Data Point 網絡插座		2	2	2	2	
客廳及飯廳	Fuse Spur Unit for Air-conditioner Unit 菲士蘇供冷氣機		2	2	2	2	
	Fuse Spur Unit for Electric Curtain 菲士蘇供電動窗簾		2	1	1	1	
	Lighting Switch 燈掣		3	2	2	3	
	Lighting Point 燈位		2	2	2	2	
	Equipment Switch 設備開關		1	1	1	1	
	Twin Socket Outlet 雙頭插座		1	1	1	1	
Master Bedroom	Single Socket Outlet with USB Module 單頭連USB插座		2	2	2	2	
主人睡房	TV / FM Outlet 電視 / 電台天線插座		1	1	1	1	
	Data Point 網絡插座		1	1	1	1	
	Fuse Spur Unit for Electric Curtain 菲士蘇供電動窗簾		1	1	1	1	
		Fuse Spur Unit for Cabinet Lighting 菲士蘇供櫃燈	1	1	1	1	
	Fuse Spur Unit for Air-conditioner Unit 菲士蘇供冷氣機		1	1	1	1	

Notes:

- 1. The number as shown in the above table denotes the numbers provided.
- 2. The symbol " " as shown in the above table denotes "Not Provided".
- 3. The symbol " / " as shown in the above table denotes "Not Applicable".

- 1. 上表顯示的數目代表提供的數量。
- 2. 上表 " " 代表「不提供」。
- 3. 上表 " / " 代表「不適用」。

Schedule of Mechanical and Electrical Provisions of Residential Flats

單位機電裝置數量説明表

	Queen Tower 2			6/F 6樓			
Location 位置	Exposed Type 外露形	Non-exposed Type 非外露形	A	В	С	D	
	Lighting Switch 燈掣		1	1	1	1	
	Lighting Point 燈位		1	1	1	1	
	Single Socket Outlet 單頭插座		1	1	1	1	
Bedroom 2	Twin Socket Outlet 雙頭插座		1	1	1	1	
睡房2	Twin Socket Outlet with USB Module 雙頭連USB插座		1	1	1	1	
	TV / FM Outlet 電視 / 電台天線插座		1	1	1	1	
	Data Point 網絡插座		1	1	1	1	
	Fuse Spur Unit for Air-conditioner Unit 菲士蘇供冷氣機		1	1	1	1	
	Lighting Switch 燈掣		1	1	1	1	
	Lighting Point 燈位		1	1	1	1	
	Single Socket Outlet 單頭插座		1	1	1	1	
Bedroom 3	Twin Socket Outlet 雙頭插座		1	1	1	1	
睡房3	Twin Socket Outlet with USB Module 雙頭連USB插座		1	1	1	1	
	TV / FM Outlet 電視 / 電台天線插座		1	1	1	1	
	Data Point 網絡插座		1	1	1	1	
	Fuse Spur Unit for Air-conditioner Unit 菲士蘇供冷氣機		1	1	1	1	

Notes:

- 1. The number as shown in the above table denotes the numbers provided.
- 2. The symbol " " as shown in the above table denotes "Not Provided".
- 3. The symbol " / " as shown in the above table denotes "Not Applicable".

- 1. 上表顯示的數目代表提供的數量。
- 2. 上表 "-"代表「不提供」。
- 3. 上表 " / " 代表「不適用」。

Schedule of Mechanical and Electrical Provisions of Residential Flats 單位機電裝置數量説明表

	Queen Tower 2			6/F 6樓			
Location 位置	Exposed Type 外露形	Non-exposed Type 非外露形	A	В	С	D	
	Lighting Switch 燈掣		1	1	1	/	
	Lighting Point 燈位		1	1	1	/	
	Single Socket Outlet 單頭插座		1	1	1	1	
Study Room	Twin Socket Outlet 雙頭插座		1	1	1	1	
書房	Twin Socket Outlet with USB Module 雙頭連USB插座		1	1	1	1	
	TV / FM Outlet 電視 / 電台天線插座		1	1	1	1	
	Data Point 網絡插座		1	1	1	1	
	Fuse Spur Unit for Air-conditioner Unit 菲士蘇供冷氣機		1	1	1	/	
	Lighting Switch 燈掣		1	1	1	1	
	Lighting Point 燈位		3	2	2	2	
Utility Room	Twin Socket Outlet 雙頭插座		1	1	1	1	
(with Lavatory) 工作間 (連洗手間)	Equipment Switch 設備開關		1	1	1	1	
	Fuse Spur Unit for Air-conditioner Unit 菲士蘇供冷氣機	Dower Supply Doint for Electric Water Heater	1	1	1	1	
		Power Supply Point for Electric Water Heater 供電位供電熱水爐	1	1	1	1	
		Fuse Spur Unit for Exhaust Fan 菲士蘇供抽氣扇	1	1	1	-	

Notes:

- 1. The number as shown in the above table denotes the numbers provided.
- 2. The symbol " " as shown in the above table denotes "Not Provided".
- 3. The symbol " / " as shown in the above table denotes "Not Applicable".

- 1. 上表顯示的數目代表提供的數量。
- 2. 上表 " " 代表「不提供」。
- 3. 上表 " / " 代表「不適用」。

Schedule of Mechanical and Electrical Provisions of Residential Flats

單位機電裝置數量説明表

	Queen To	ower 2			/F 樓	
Location	Exposed Type	Non-exposed Type	А	В	С	D
位置	外露形	非外露形				
	Lighting Switch		_	1	1	_
	燈掣			'		
	Lighting Point		5	5	5	5
	燈位					
	Twin Socket Outlet		1	1	1	1
	雙頭插座					
	Twin Socket Outlet with USB Module		1	1	1	1
	雙頭連USB插座		·		· .	
		Single Socket Outlet for Refrigerator	1	1	1	1
		單頭插座供雪櫃	•			
		Single Socket Outlet for Washer Dryer	1	1	1	1
		單頭插座供洗衣乾衣機	<u> </u>		· ·	
		Single Socket Outlet for Exhaust Hood	1	1	1	1
		單頭插座供抽油煙機				<u> </u>
		Single Socket Outlet for Wine Cellar	1	1	1	1
Kitchen		單頭插座供酒櫃	1 ' 1 '		'	<u> </u>
廚房		Single Socket Outlet for Combi Steam Microwave Oven	1	1	1	1
		單頭插座供微波蒸焗爐	<u>'</u>	<u>'</u>	<u>'</u>	<u> </u>
		Connection Unit for Induction Hob	1	1	1	1
		電接駁點供電磁爐	'	<u>'</u>	'	<u> </u>
		Connection Unit for Electric Water Heater	1	1	1	1
		電接駁點供電熱水爐	<u>'</u>	<u>'</u>	<u>'</u>	
		Fuse Spur Unit for Gas Hob	2	2	2	2
		菲士蘇供煤氣爐				
		Fuse Spur Unit for Exhaust Fan	1	1	1	2
		菲士蘇供抽氣扇	<u>'</u>	<u>'</u>		
		Fuse Spur Unit for Kitchen Cabinet Lighting	2	2	2	2
		菲士蘇供廚櫃燈				
		Washer Dryer Connection Point	1	1	1	1
		洗衣乾衣機接駁點	'			
		Towngas Connection Point	2	2	2	2
		煤氣接駁點				

Notes:

- 1. The number as shown in the above table denotes the numbers provided.
- 2. The symbol " " as shown in the above table denotes "Not Provided".
- 3. The symbol " / " as shown in the above table denotes "Not Applicable".

- 1. 上表顯示的數目代表提供的數量。
- 2. 上表 "- "代表「不提供」。
- 3. 上表 " / " 代表「不適用」。

Schedule of Mechanical and Electrical Provisions of Residential Flats 單位機電裝置數量説明表

	Queen To	wer 2	6/F 6樓					
Location 位置	Exposed Type 外露形	Non-exposed Type 非外露形	А	В	С	D		
	Lighting Point 燈位		6	5	5	5		
		Single Socket Outlet with USB Module 單頭連USB插座	1	1	1	1		
Master Bathroom 主人浴室		Power Supply Point for Electric Water Heater 供電位供電熱水爐	1	1	1	1		
		Connection Unit for Thermo-ventilator 電接駁點供浴室寶	1	1	1	1		
		Fuse Spur Unit for Cabinet Lighting 菲士蘇供櫃燈	2	2	2	2		
	Lighting Point 燈位		4	4	4	4		
		Single Socket Outlet with USB Module 單頭連USB插座	1	1	1	1		
Bathroom 浴室		Power Supply Point for Electric Water Heater 供電位供電熱水爐	1	1	1	1		
		Connection Unit for Thermo-ventilator 電接駁點供浴室寶	1	1	1	1		
		Fuse Spur Unit for Cabinet Lighting 菲士蘇供櫃燈	2	2	2	2		
Balcony 露台	Lighting Point 燈位		1	1	1	1		
Utility Platform 工作平台	Lighting Point 燈位		1	1	1	1		

Notes:

- 1. The number as shown in the above table denotes the numbers provided.
- 2. The symbol " " as shown in the above table denotes "Not Provided".
- 3. The symbol " / " as shown in the above table denotes "Not Applicable".

- 1. 上表顯示的數目代表提供的數量。
- 2. 上表 " " 代表「不提供」。
- 3. 上表 " / " 代表「不適用」。

Schedule of Mechanical and Electrical Provisions of Residential Flats

單位機電裝置數量説明表

	Queen Tower 2				F, 15/F-23 :、15樓至2		
Location 位置	Exposed Type 外露形	Non-exposed Type 非外露形	А	В	С	D	Е
Main Entrance	Door Bell Button		1	1	1	1	1
大門入口	門鐘掣		'	'	'	'	l
		Distribution Board 配電箱	1	1	1	1	1
		Door Bell 門鐘	1	1	1	1	1
		Fuse Spur Unit for Door Bell 菲士蘇供門鐘	1	1	1	1	1
		Fuse Spur Unit for Cabinet Lighting 菲士蘇供櫃燈	1	1	1	1	1
		Single Socket Outlet 單頭插座	2	2	2	2	2
		Twin Socket Outlet 雙頭插座	1	1	1	1	1
		Fiber Outlet 光纖插座	1	1	1	1	1
Living Room and		Data Point 網絡插座	1	1	1	1	1
Dining Room 客廳及飯廳		LAN Port Faceplate 區域網絡連接埠	2	2	2	2	2
	Lighting Switch 燈掣		6	6	6	6	6
	Lighting Point 燈位		7	5	7	7	7
	Equipment Switch 設備開關		4	4	4	4	4
	Single Socket Outlet with USB Module 單頭連USB插座		1	1	1	1	1
	Twin Socket Outlet 雙頭插座		7	6	5	5	6
	Twin Socket Outlet with USB Module 雙頭連USB插座		1	1	1	1	1
	TV / FM Outlet 電視 / 電台天線插座		2	2	2	2	2

Notes:

- 1. The number as shown in the above table denotes the numbers provided.
- 2. The symbol " " as shown in the above table denotes "Not Provided".
- 3. The symbol " / " as shown in the above table denotes "Not Applicable".

- 1. 上表顯示的數目代表提供的數量。
- 2. 上表 "-"代表「不提供」。
- 3. 上表 " / " 代表「不適用」。

Schedule of Mechanical and Electrical Provisions of Residential Flats

單位機電裝置數量説明表

	Queen Tower 2		7/F - 12/F, 15/F - 23/F & 25/F 7樓至12樓、15樓至23樓及25樓						
Location 位置	Exposed Type 外露形	Non-exposed Type 非外露形	A	В	С	D	Ш		
	Telephone Outlet 電話插座		2	2	2	2	2		
Living Room and	Data Point 網絡插座		2	2	2	2	2		
Dining Room 客廳及飯廳	Fuse Spur Unit for Air-conditioner Unit 菲士蘇供冷氣機		2	2	2	2	2		
	Fuse Spur Unit for Electric Curtain 菲士蘇供電動窗簾		2	1	1	1	1		
	Lighting Switch 燈掣		3	3	2	2	3		
	Lighting Point 燈位		2	3	2	2	2		
	Equipment Switch 設備開關		1	1	1	1	1		
	Twin Socket Outlet 雙頭插座		1	1	1	1	1		
Master Bedroom	Single Socket Outlet with USB Module 單頭連USB插座		2	2	2	2	2		
主人睡房	TV / FM Outlet 電視 / 電台天線插座		1	1	1	1	1		
	Data Point 網絡插座		1	1	1	1	1		
		Fuse Spur Unit for Cabinet Lighting 菲士蘇供櫃燈	1	1	1	1	1		
	Fuse Spur Unit for Electric Curtain 菲士蘇供電動窗簾		1	1	1	1	1		
	Fuse Spur Unit for Air-conditioner Unit 菲士蘇供冷氣機		1	1	1	1	1		

Notes:

- 1. The number as shown in the above table denotes the numbers provided.
- 2. The symbol " " as shown in the above table denotes "Not Provided".
- 3. The symbol " / " as shown in the above table denotes "Not Applicable".

- 1. 上表顯示的數目代表提供的數量。
- 2. 上表 " " 代表「不提供」。
- 3. 上表 " / " 代表「不適用」。

Schedule of Mechanical and Electrical Provisions of Residential Flats

單位機電裝置數量説明表

	Queen Tower 2		7/F - 12/F, 15/F - 23/F & 25/F 7樓至12樓、15樓至23樓及25樓						
Location 位置	Exposed Type 外露形	Non-exposed Type 非外露形	A	В	С	D	Е		
	Lighting Switch 燈掣		1	1	1	1	1		
	Lighting Point 燈位		1	1	1	1	1		
	Single Socket Outlet 單頭插座		1	1	1	1	1		
Bedroom 2	Twin Socket Outlet 雙頭插座		1	1	1	1	1		
睡房2	Twin Socket Outlet with USB Module 雙頭連USB插座		1	1	1	1	1		
	TV / FM Outlet 電視 / 電台天線插座		1	1	1	1	1		
	Data Point 網絡插座		1	1	1	1	1		
	Fuse Spur Unit for Air-conditioner Unit 菲士蘇供冷氣機		1	1	1	1	1		
	Lighting Switch 燈掣		1	1	1	1	1		
	Lighting Point 燈位		1	1	1	1	1		
	Single Socket Outlet 單頭插座		1	1	1	1	1		
Bedroom 3	Twin Socket Outlet 雙頭插座		1	1	1	1	1		
睡房3	Twin Socket Outlet with USB Module 雙頭連USB插座		1	1	1	1	1		
	TV / FM Outlet 電視 / 電台天線插座		1	1	1	1	1		
	Data Point 網絡插座		1	1	1	1	1		
	Fuse Spur Unit for Air-conditioner Unit 菲士蘇供冷氣機		1	1	1	1	1		

Notes:

- 1. The number as shown in the above table denotes the numbers provided.
- 2. The symbol " " as shown in the above table denotes "Not Provided".
- 3. The symbol " / " as shown in the above table denotes "Not Applicable".

- 1. 上表顯示的數目代表提供的數量。
- 2. 上表 " " 代表「不提供」。
- 3. 上表 " / " 代表「不適用」。

Schedule of Mechanical and Electrical Provisions of Residential Flats

單位機電裝置數量説明表

	Queen Tower 2			7/F - 12/F, 15/F - 23/F & 25/F 7樓至12樓、15樓至23樓及25樓						
Location 位置	Exposed Type 外露形	Non-exposed Type 非外露形	А	В	С	D	Е			
	Lighting Switch 燈掣		1	1	1	1	1			
	Lighting Point 燈位		1	1	1	1	1			
	Single Socket Outlet 單頭插座		1	1	1	1	1			
Study Room	Twin Socket Outlet 雙頭插座		1	/	1	1	1			
書房	Twin Socket Outlet with USB Module 雙頭連USB插座		1	1	1	1	1			
	TV / FM Outlet 電視 / 電台天線插座		1	/	1	1	1			
	Data Point 網絡插座		1	/	1	1	1			
	Fuse Spur Unit for Air-conditioner Unit 菲士蘇供冷氣機		1	/	1	1	1			
	Lighting Switch 燈掣 Lighting Point		1	1	1	1	1			
	燈位 Twin Socket Outlet		3	2	2	2	2			
Utility Room	雙頭插座 Equipment Switch		1	1	1	1	1			
(with Lavatory) 工作間 (連洗手間)	設備開關 Fuse Spur Unit for Air-conditioner Unit		1	1	1	1	1			
	非士蘇供冷氣機 	Power Supply Point for Electric Water Heater	1	1	1	1	1			
		供電位供電熱水爐 Fuse Spur Unit for Exhaust Fan	1	1	1	1	1			
		菲士蘇供抽氣扇	1	-	1	1	-			

Notes:

- 1. The number as shown in the above table denotes the numbers provided.
- 2. The symbol " " as shown in the above table denotes "Not Provided".
- 3. The symbol " / " as shown in the above table denotes "Not Applicable".

- 1. 上表顯示的數目代表提供的數量。
- 2. 上表 " " 代表「不提供」。
- 3. 上表 " / " 代表「不適用」。

Schedule of Mechanical and Electrical Provisions of Residential Flats 單位機電裝置數量説明表

	Queen Tower 2			7/F - 12/F, 15/F - 23/F & 25/F 7樓至12樓、15樓至23樓及25樓					
Location 位置	Exposed Type 外露形	Non-exposed Type 非外露形	А	В	С	D	Е		
	Lighting Switch 燈掣		-	-	1	1	-		
	Lighting Point 燈位		5	5	5	5	5		
	Twin Socket Outlet 雙頭插座		1	1	1	1	1		
	Twin Socket Outlet with USB Module 雙頭連USB插座		1	1	1	1	1		
		Single Socket Outlet for Refrigerator 單頭插座供雪櫃	1	1	1	1	1		
		Single Socket Outlet for Washer Dryer 單頭插座供洗衣乾衣機	1	1	1	1	1		
		Single Socket Outlet for Exhaust Hood 單頭插座供抽油煙機	1	1	1	1	1		
Kitchen		Single Socket Outlet for Wine Cellar 單頭插座供酒櫃	1	1	1	1	1		
廚房		Single Socket Outlet for Combi Steam Microwave Oven 單頭插座供微波蒸焗爐	1	1	1	1	1		
		Connection Unit for Induction Hob 電接駁點供電磁爐	1	1	1	1	1		
		Connection Unit for Electric Water Heater 電接駁點供電熱水爐	1	1	1	1	1		
		Fuse Spur Unit for Gas Hob 菲士蘇供煤氣爐	2	2	2	2	2		
		Fuse Spur Unit for Exhaust Fan 菲士蘇供抽氣扇	1	2	1	1	2		
		Fuse Spur Unit for Kitchen Cabinet Lighting 菲士蘇供廚櫃燈	2	2	2	2	2		
		Washer Dryer Connection Point 洗衣乾衣機接駁點	1	1	1	1	1		
		Towngas Connection Point 煤氣接駁點	2	2	2	2	2		

Notes:

- 1. The number as shown in the above table denotes the numbers provided.
- 2. The symbol " " as shown in the above table denotes "Not Provided".
- 3. The symbol " / " as shown in the above table denotes "Not Applicable".

- 1. 上表顯示的數目代表提供的數量。
- 2. 上表 " " 代表「不提供」。
- 3. 上表 " / " 代表「不適用」。

Schedule of Mechanical and Electrical Provisions of Residential Flats 單位機電裝置數量説明表

	Queen To	wer 2	7/F - 12/F, 15/F - 23/F & 25/F 7樓至12樓、15樓至23樓及25樓						
Location 位置	Exposed Type 外露形	Non-exposed Type 非外露形	А	В	С	D	E		
	Lighting Point 燈位		6	5	5	5	5		
		Single Socket Outlet with USB Module 單頭連USB插座	1	1	1	1	1		
Master Bathroom 主人浴室		Power Supply Point for Electric Water Heater 供電位供電熱水爐	1	1	1	1	1		
		Connection Unit for Thermo-ventilator 電接駁點供浴室寶	1	1	1	1	1		
		Fuse Spur Unit for Cabinet Lighting 菲士蘇供櫃燈	2	2	2	2	2		
	Lighting Point 燈位		4	4	4	4	4		
		Single Socket Outlet with USB Module 單頭連USB插座	1	1	1	1	1		
Bathroom 浴室		Power Supply Point for Electric Water Heater 供電位供電熱水爐	1	1	1	1	1		
		Connection Unit for Thermo-ventilator 電接駁點供浴室寶	1	1	1	1	1		
		Fuse Spur Unit for Cabinet Lighting 菲士蘇供櫃燈	2	2	2	2	2		
Balcony 露台	Lighting Point 燈位		1	1	1	1	1		
Utility Platform 工作平台	Lighting Point 燈位		1	1	1	1	1		

Notes:

- 1. The number as shown in the above table denotes the numbers provided.
- 2. The symbol " " as shown in the above table denotes "Not Provided".
- 3. The symbol " / " as shown in the above table denotes "Not Applicable".

- 1. 上表顯示的數目代表提供的數量。
- 2. 上表 " " 代表「不提供」。
- 3. 上表 " / " 代表「不適用」。

Schedule of Mechanical and Electrical Provisions of Residential Flats

單位機電裝置數量説明表

	Queen Tower 2		26 26		27/F 27樓		
Location 位置	Exposed Type 外露形	Non-exposed Type 非外露形	Queen Mansion	Villa B	Penthouse A	Penthouse B	
Main Entrance 大門入口	Door Bell Button 門鐘掣		1	1	1	1	
		Distribution Board 配電箱	1	-	-	-	
		Door Bell 門鐘	1	1	1	1	
		Fuse Spur Unit for Door Bell 菲士蘇供門鐘	1	1	1	1	
		Fuse Spur Unit for Cabinet Lighting 菲士蘇供櫃燈	1	1	1	1	
		Single Socket Outlet 單頭插座	2	2	2	2	
		Twin Socket Outlet 雙頭插座	1	1	1	1	
		Fiber Outlet 光纖插座	1	1	1	1	
Living Room and		Data Point 網絡插座	1	1	1	1	
Dining Room 客廳及飯廳		LAN Port Faceplate 區域網絡連接埠	2	2	2	2	
	Lighting Switch 燈掣		6	6	7	6	
	Lighting Point 燈位		7	8	9	8	
	Equipment Switch 設備開關		4	4	4	4	
	Single Socket Outlet with USB Module 單頭連USB插座		1	1	1	1	
	Twin Socket Outlet 雙頭插座		5	5	5	5	
	Twin Socket Outlet with USB Module 雙頭連USB插座		1	1	1	1	
	TV / FM Outlet 電視 / 電台天線插座		2	2	2	2	

Notes:

- 1. The number as shown in the above table denotes the numbers provided.
- 2. The symbol " " as shown in the above table denotes "Not Provided".
- 3. The symbol " / " as shown in the above table denotes "Not Applicable".

- 1. 上表顯示的數目代表提供的數量。
- 2. 上表 " " 代表「不提供」。
- 3. 上表 " / " 代表「不適用」。

Schedule of Mechanical and Electrical Provisions of Residential Flats 單位機電裝置數量説明表

	Queen Tower 2		26 26	i/F 複	27/F 27樓		
Location 位置	Exposed Type 外露形	Non-exposed Type 非外露形	Queen Mansion	Villa B	Penthouse A	Penthouse B	
	Telephone Outlet 電話插座		2	2	2	2	
Living Room and	Data Point 網絡插座		2	2	2	2	
Dining Room 客廳及飯廳	Fuse Spur Unit for Air-conditioner Unit 菲士蘇供冷氣機		4	4	4	4	
	Fuse Spur Unit for Electric Curtain 菲士蘇供電動窗簾		2	1	2	1	
	Lighting Switch 燈掣		3	2	2	2	
	Lighting Point 燈位		5	3	5	3	
	Equipment Switch 設備開關		1	1	1	1	
	Twin Socket Outlet 雙頭插座		1	1	1	1	
Master Bedroom	Single Socket Outlet with USB Module 單頭連USB插座		2	2	2	2	
主人睡房	TV / FM Outlet 電視 / 電台天線插座		1	1	1	1	
	Data Point 網絡插座		1	1	1	1	
		Fuse Spur Unit for Cabinet Lighting 菲士蘇供櫃燈	1	1	1	1	
	Fuse Spur Unit for Electric Curtain 菲士蘇供電動窗簾		1	1	1	1	
	Fuse Spur Unit for Air-conditioner Unit 菲士蘇供冷氣機		2	2	2	2	

Notes:

- 1. The number as shown in the above table denotes the numbers provided.
- 2. The symbol " " as shown in the above table denotes "Not Provided".
- 3. The symbol " / " as shown in the above table denotes "Not Applicable".

- 1. 上表顯示的數目代表提供的數量。
- 2. 上表 " " 代表「不提供」。
- 3. 上表 "/"代表「不適用」。

Schedule of Mechanical and Electrical Provisions of Residential Flats

單位機電裝置數量説明表

	Queen Tower 2		26 ₀		27/F 27樓		
Location 位置	Exposed Type 外露形	Non-exposed Type 非外露形	Queen Mansion	Villa B	Penthouse A	Penthouse B	
	Lighting Switch 燈掣		1	1	1	1	
	Lighting Point 燈位		1	2	1	2	
	Single Socket Outlet 單頭插座		1	1	1	1	
Bedroom 2	Twin Socket Outlet 雙頭插座		1	1	1	1	
睡房2	Twin Socket Outlet with USB Module 雙頭連USB插座		1	1	1	1	
	TV / FM Outlet 電視 / 電台天線插座		1	1	1	1	
	Data Point 網絡插座		1	1	1	1	
	Fuse Spur Unit for Air-conditioner Unit 菲士蘇供冷氣機		1	1	1	1	
	Lighting Switch 燈掣		1	2	1	2	
	Lighting Point 燈位		1	1	1	1	
	Equipment Switch 設備開關		-	1	-	1	
	Single Socket Outlet 單頭插座		1	1	1	1	
Bedroom 3 睡房3	Twin Socket Outlet 雙頭插座		1	1	1	1	
	Twin Socket Outlet with USB Module 雙頭連USB插座		1	1	1	1	
	TV / FM Outlet 電視 / 電台天線插座		1	1	1	1	
	Data Point 網絡插座		1	1	1	1	
	Fuse Spur Unit for Air-conditioner Unit 菲士蘇供冷氣機		1	1	1	1	

Notes:

- 1. The number as shown in the above table denotes the numbers provided.
- 2. The symbol " " as shown in the above table denotes "Not Provided".
- 3. The symbol " / " as shown in the above table denotes "Not Applicable".

- 1. 上表顯示的數目代表提供的數量。
- 2. 上表 " " 代表「不提供」。
- 3. 上表 " / " 代表「不適用」。

Schedule of Mechanical and Electrical Provisions of Residential Flats 單位機電裝置數量説明表

	Queen Tower 2		26 26		27/F 27樓		
Location 位置	Exposed Type 外露形	Non-exposed Type 非外露形	Queen Mansion	Villa B	Penthouse A	Penthouse B	
	Lighting Switch 燈掣		3	1	3	1	
	Lighting Point 燈位		1	1	1	1	
	Equipment Switch		1	-	1	-	
	設備開關 Single Socket Outlet		-	1	-	1	
Bedroom 4	單頭插座 Single Socket Outlet with USB Module		2	-	2	-	
Bedroom 4 睡房4	單頭連USB插座 Twin Socket Outlet		1	1	1	1	
	雙頭插座 Twin Socket Outlet with USB Module		_	1	_	1	
	雙頭連USB插座 TV / FM Outlet		1	1	1	1	
	電視 / 電台天線插座 Data Point		1	1	1	1	
	網絡插座 Fuse Spur Unit for Air-conditioner Unit		1	<u>'</u>	'	•	
	菲士蘇供冷氣機 Lighting Switch		1	1	1	1	
	<u>燈</u> 掣 Lighting Point		1	1	1	1	
Store Room next to Main Entrance	燈位 Single Socket Outlet		1	1	1	1	
主入口旁之儲物房	單頭插座	Distribution Do and	1	1	1	1	
		Distribution Board 配電箱	-	1	1	1	

Notes:

- 1. The number as shown in the above table denotes the numbers provided.
- 2. The symbol " " as shown in the above table denotes "Not Provided".
- 3. The symbol " / " as shown in the above table denotes "Not Applicable".

- 1. 上表顯示的數目代表提供的數量。
- 2. 上表 "- "代表「不提供」。
- 3. 上表 " / " 代表「不適用」。

Schedule of Mechanical and Electrical Provisions of Residential Flats

單位機電裝置數量説明表

	Queen Tower 2		26 26		27 27	//F /樓
Location 位置	Exposed Type 外露形	Non-exposed Type 非外露形	Queen Mansion	Villa B	Penthouse A	Penthouse B
	Lighting Switch 燈掣		1	1	1	1
	Lighting Point 燈位		2	2	1	2
Store (with Lavatory)	Twin Socket Outlet 雙頭插座		1	1	1	1
儲物房 (連洗手間)	Equipment Switch 設備開關		1	1	1	1
(Fuse Spur Unit for Air-conditioner Unit 菲士蘇供冷氣機		1	1	1	1
		Power Supply Point for Electric Water Heater 供電位供電熱水爐	1	1	1	1
	Lighting Switch 燈掣		1	1	1	1
	Lighting Point 燈位		1	1	I	1
Utility Room 工作間		Twin socket outlet for Washer & Dryer 雙頭插座供洗衣機及乾衣機	1	1	1	1
		Washer Connection Point 洗衣機接駁點	1	1	1	1
		Power Supply Point for Swimming Pool Pump 供電位供泳池水泵	1	-	1	-

Notes:

- 1. The number as shown in the above table denotes the numbers provided.
- 2. The symbol " " as shown in the above table denotes "Not Provided".
- 3. The symbol " / " as shown in the above table denotes "Not Applicable".

- 1. 上表顯示的數目代表提供的數量。
- 2. 上表 "- "代表「不提供」。
- 3. 上表 " / " 代表「不適用」。

Schedule of Mechanical and Electrical Provisions of Residential Flats

單位機電裝置數量説明表

	Queen Tower 2		26 26		27 27	//F /樓
Location 位置	Exposed Type 外露形	Non-exposed Type 非外露形	Queen Mansion	Villa B	Penthouse A	Penthouse B
	Lighting Switch 燈掣		1	1	1	1
	Lighting Point 燈位		1	1	2	1
Utility Room (with Lavatory)	Equipment Switch 設備開關		1	1	1	1
工作間 (連洗手間)		Twin socket outlet for Washer & Dryer 雙頭插座供洗衣機及乾衣機	1	1	1	1
(Washer Connection Point 洗衣機接駁點	1	1	1	1
		Power Supply Point for Electric Water Heater 供電位供電熱水爐	1	1	1	1
	Lighting Switch 燈掣		1	1	1	1
Store	Lighting Point 燈位		I	1	1	1
儲物房	Twin Socket Outlet 雙頭插座		1	1	1	1
	Fuse Spur Unit for Air-conditioner Unit 菲士蘇供冷氣機		I	1	1	1

Notes:

- 1. The number as shown in the above table denotes the numbers provided.
- 2. The symbol " " as shown in the above table denotes "Not Provided".
- 3. The symbol " / " as shown in the above table denotes "Not Applicable".

- 1. 上表顯示的數目代表提供的數量。
- 2. 上表 " " 代表「不提供」。
- 3. 上表 " / " 代表「不適用」。

Schedule of Mechanical and Electrical Provisions of Residential Flats

單位機電裝置數量説明表

Queen Tower 2		26/F 26樓		27/F 27樓		
Location 位置	Exposed Type 外露形	Non-exposed Type 非外露形	Queen Mansion	Villa B	Penthouse A	Penthouse B
	Lighting Switch 燈掣		1	1	-	-
	Lighting Point 燈位		10	8	8	11
	Twin Socket Outlet 雙頭插座		2	1	1	1
	Twin Socket Outlet with USB Module 雙頭連USB插座		1	1	1	1
		Single Socket Outlet for Refrigerator 單頭插座供雪櫃	1	1	1	1
		Single Socket Outlet for Dish Washer 單頭插座供洗碗碟機	1	1	1	1
		Single Socket Outlet for Exhaust Hood 單頭插座供抽油煙機	1	1	1	1
Kitchen		Single Socket Outlet for Wine Cellar 單頭插座供酒櫃	1	1	1	1
廚房		Connection Unit for Steam Oven 電接駁點供蒸焗爐	1	1	1	1
		Connection Unit for Oven 電接駁點供焗爐	1	1	1	1
		Connection Unit for Induction Hob 電接駁點供電磁爐	1	1	1	1
		Connection Unit for Electric Water Heater 電接駁點供電熱水爐	1	1	1	1
		Fuse Spur Unit for Gas Hob 菲士蘇供煤氣爐	2	2	2	2
		Fuse Spur Unit for Exhaust Fan 菲士蘇供抽氣扇	2	2	2	2
		Fuse Spur Unit for Kitchen Cabinet Lighting 菲士蘇供廚櫃燈	2	2	2	2
		Fuse Spur Unit for Air-conditioner Unit 菲士蘇供冷氣機	1	1	1	1

Notes:

- 1. The number as shown in the above table denotes the numbers provided.
- 2. The symbol " " as shown in the above table denotes "Not Provided".
- 3. The symbol " / " as shown in the above table denotes "Not Applicable".

- 1. 上表顯示的數目代表提供的數量。
- 2. 上表 " " 代表「不提供」。
- 3. 上表 " / " 代表「不適用」。

Schedule of Mechanical and Electrical Provisions of Residential Flats 單位機電裝置數量説明表

	Queen Tower 2		26/ 26		27 27	//F /樓
Location 位置	Exposed Type 外露形	Non-exposed Type 非外露形	Queen Mansion	Villa B	Penthouse A	Penthouse B
Kitchen		Dish Washer Connection Point 洗碗碟機接駁點	1	1	1	1
廚房		Towngas Connection Point 煤氣接駁點	2	2	2	2
	Lighting Point 燈位		8	7	8	7
		Single Socket Outlet with USB Module 單頭連USB插座	1	1	1	1
Master Bathroom 主人浴室		Power Supply Point for Electric Water Heater 供電位供電熱水爐	1	1	1	1
		Connection Unit for Thermo-ventilator 電接駁點供浴室寶	1	1	1	1
		Fuse Spur Unit for Cabinet Lighting 菲士蘇供櫃燈	2	2	2	2
	Lighting Point 燈位		4	5	4	5
		Single Socket Outlet with USB Module 單頭連USB插座	1	1	1	1
Bathroom 2 浴室 2		Power Supply Point for Electric Water Heater 供電位供電熱水爐	1	1	1	1
		Connection Unit for Thermo-ventilator 電接駁點供浴室寶	1	1	1	1
		Fuse Spur Unit for Cabinet Lighting 菲士蘇供櫃燈	2	2	2	2
	Lighting Point 燈位		6	4	6	4
		Single Socket Outlet with USB Module 單頭連USB插座	1	1	1	1
Bathroom 3 浴室 3		Power Supply Point for Electric Water Heater 供電位供電熱水爐	1	1	1	1
		Connection Unit for Thermo-ventilator 電接駁點供浴室寶	1	1	1	1
		Fuse Spur Unit for Cabinet Lighting 菲士蘇供櫃燈	2	2	2	2

Notes:

- 1. The number as shown in the above table denotes the numbers provided.
- 2. The symbol " " as shown in the above table denotes "Not Provided".
- 3. The symbol " / " as shown in the above table denotes "Not Applicable".

- 1. 上表顯示的數目代表提供的數量。
- 2. 上表 " " 代表「不提供」。
- 3. 上表 " / " 代表「不適用」。

Schedule of Mechanical and Electrical Provisions of Residential Flats

單位機電裝置數量説明表

	Queen Tower 2		26/F 26樓		27/F 27樓	
Location 位置	Exposed Type 外露形	Non-exposed Type 非外露形	Queen Mansion	Villa B	Penthouse A	Penthouse B
Balcony 露台	Lighting Point 燈位		1	1	1	1
Utility Platform 工作平台	Lighting Point 燈位		1	1	1	1
	Lighting Point 燈位		13	8	1	1
Flat Roof	Single Waterproof Socket Outlet 單頭防水插座		1	1	1	1
平台		Waterproof Fuse Spur Unit for BBQ Counter Lighting 防水菲士蘇供燒烤爐燈	1	1	1	1
		Power Supply Point for Electric Water Heater 供電位供電熱水爐	1	-	1	1
	Waterproof Lighting Switch 防水燈掣		1	1	1	1
	Lighting Point 燈位		1	1	27	16
Roof	Single Waterproof Socket Outlet 單頭防水插座		1	1	3	3
天台		Waterproof Fuse Spur Unit for BBQ Counter Lighting 防水菲士蘇供燒烤爐燈	1	1	1	1
		Power Supply Point for Electric Water Heater 供電位供電熱水爐	1	1	1	1
		Power Supply Point 供電位	1	1	1	1

Notes:

- 1. The number as shown in the above table denotes the numbers provided.
- 2. The symbol " " as shown in the above table denotes "Not Provided".
- 3. The symbol " / " as shown in the above table denotes "Not Applicable".

- 1. 上表顯示的數目代表提供的數量。
- 2. 上表 " " 代表「不提供」。
- 3. 上表 " / " 代表「不適用」。

SERVICE AGREEMENTS 服務協議

Potable and flushing water is supplied by Water Supplies Department.

Electricity is supplied by CLP Power Hong Kong Limited.

Towngas is supplied by The Hong Kong and China Gas Company Limited.

食水及沖廁水由水務署供應。

電力由中華電力有限公司供應。

煤氣由香港中華煤氣有限公司供應。

GOVERNMENT RENT 地税

The Vendor will pay/ has paid (as the case may be) all outstanding Government rent in respect of the specified residential property up to and including the date of the Assignment of the residential property.

賣方將會繳付/已繳付(視屬何種情況而定)指明住宅物業之地税直至包括住宅物業之買賣成交日期。

MISCELLANEOUS PAYMENTS BY PURCHASER 買方的雜項付款

- 1. On the delivery of the vacant possession of the residential property to the purchaser, the purchaser is liable to reimburse the owner (Mainco Limited) for the deposits for water, electricity and gas.
- 2. On that delivery, the purchaser is not liable to pay to the owner (Mainco Limited) a debris removal fee.

Note: The purchaser should pay to the Manager and not the owner of the Phase (Mainco Limited) the deposits for communal water and electricity meters and debris removal fee.

- 1. 在向買方交付住宅物業在空置情況下的管有權時,買方須負責向擁有人(Mainco Limited)補還水、電力 及氣體的按金。
- 2. 在交付時,買方不須向擁有人(Mainco Limited)支付清理廢料的費用。

備註:買方須向期數管理人而非擁有人(Mainco Limited)繳付公用水及電力錶按金及清理廢料的費用。

DEFECTS LIABILITY WARRANTY PERIOD 欠妥之處的保養責任期

Defects liability warranty period for the residential property and the fittings, finishes and appliances as provided in the agreement for sale and purchase is within six (6) months from the date of completion of the sale and purchase.

按買賣合約規定,住宅物業及其內裝置、裝修物料及設備之欠妥之處的保養責任期為住宅物業之成交日 期起計為期六(6)個月內。

- 1. The Land Grant requires the owners in the Development to maintain slope at their own costs.
- Special Condition No. (33)(a) of the Land Grant stipulates that where there is or has been any cutting away, removal or setting back of any land, or any building-up or filling-in or any slope treatment works of any kind whatsoever, the Grantee shall at his own expense carry out and construct such slope treatment works, retaining walls or other support, protection, drainage or ancillary or other works as shall or may then or at any time thereafter be necessary to protect and support such land within the Lot and also any adjacent or adjoining Government or leased land and to obviate and prevent any falling away, landslip or subsidence occurring thereafter. The Grantee shall at all times during the term of the Land Grant maintain at his own expense the said land, slope treatment works, retaining walls or other support, protection, drainage or ancillary or other works in good and substantial repair and condition to the satisfaction of the Director of Lands ("the Director"). Special Condition No. (33)(c) of the Land Grant stipulates that in the event that as a result of works done by the Grantee or owing to any other reasons, any falling away, landslip or subsidence occurs at any time, the Grantee shall at his own expense reinstate and make good the same to the satisfaction of the Director and shall indemnify the Government, its agents and contractors from and against all costs, charges, damages, demands and claims whatsoever which shall or may be made, suffered or incurred through or by reason of such falling away, landslip or subsidence. Special Condition No. (33)(d) of the Land Grant stipulates that the Director shall be entitled by notice in writing to call upon the Grantee to carry out, construct and maintain the said land, slope treatment works, retaining walls, or other support, protection, and drainage or ancillary or other works or to reinstate and make good any falling away, landslip or subsidence, and if the Grantee shall neglect or fail to comply with the notice to the satisfaction of the Director within the period specified, the Director may forthwith execute and carry out any necessary works and the Grantee shall on demand repay to the Government the cost thereof, together with any administrative or professional fees and charges.
- Special Condition No. (37)(a) of the Land Grant stipulates that the Grantee shall at his own expense carry out and complete to the satisfaction of the Director such geotechnical investigations and such slope treatment, landslide preventive, mitigation and remedial works on the area shown coloured green hatched black on the plan annexed to the Land Grant ("the Green Hatched Black Area") as the Director in his absolute discretion may require and shall, at all times during the term of the Land Grant, at his own expense, maintain in good and substantial repair and condition to the satisfaction of the Director the Green Hatched Black Area including all land, slope treatment works, earth-retaining structures, drainage and any other works therein and thereon. In the event that any landslip, subsidence or falling away occurs within the Green Hatched Black Area at any time during the term of the Land Grant, the Grantee shall at his own expense reinstate and make good the same to the satisfaction of the Director together with any adjacent or adjoining areas which, in the opinion of the Director (whose opinion shall be final and binding on the Grantee), have also been affected. The Grantee shall at all times indemnify and keep indemnified the Government, its agents and contractors against all liabilities, losses, charges, demands, actions, claims, proceedings, costs, damages and expenses whatsoever incurred by reason of such landslip, subsidence or falling away. The Grantee shall ensure at all times that there shall be no illegal excavation or dumping on the Green Hatched Black Area and, subject to the prior written approval of the Director, the Grantee may erect fences or other barriers for the prevention of such illegal excavation or dumping. In addition to any other rights or remedies the Director may have in respect of any breach of the Land Grant, the Director may at any time by notice in writing call upon the Grantee to carry out such geotechnical investigations, slope treatment, landslip preventive, mitigation and remedial works and to maintain, reinstate and make good any land, structure or works affected by such landslip,

subsidence or falling away, and if the Grantee shall neglect or fail to comply with such notice to the satisfaction of the Director within the period specified therein, the Director may, after the expiry of such period, execute and carry out the required works and the Grantee shall on demand repay to the Government the cost thereof. Notwithstanding Special Condition No. (37)(a) of the Land Grant, the obligations and rights of the Grantee in respect of the Green Hatched Black Area or any part thereof under Special Condition No. (37) of the Land Grant shall absolutely determine upon the Government giving to the Grantee notice to that effect, and no claim whatsoever shall be made against the Government or the Director or his authorized officers by the Grantee in respect of any loss, damage or disturbance suffered or any expense incurred as a result of such determination.

- Each of the owners of residential properties is obliged to contribute towards the cost of maintenance work.
- The plan for the slopes, retaining walls and related structures ("Slope and Retaining Structures")
 constructed or to be constructed, within or outside the land on which the development is situated is
 set out on page BC003.
- 6. Under the draft Deed of Mutual Covenant and Management Agreement of the Development, the Manager shall have the owner's authority to engage suitable qualified personnel to inspect keep and maintain in good substantial repair and condition the Slope and Retaining Structures as required by the Land Grant, and where applicable, in accordance with "Geoguide 5 Guide to Slope Maintenance" issued by the Geotechnical Engineering Office as amended from time to time and the maintenance manual for the Slope Structures and with such other guidelines issued from time to time by appropriate Government departments regarding the maintenance of slopes, retaining walls and related structures and to carry out any necessary works in relation thereto.

MAINTENANCE OF SLOPES

斜坡維修

- 1. 批地文件規定,發展項目的擁有人須自費維修斜坡。
- 2. 批地文件特別條件第(33)(a)條規定,若有或曾有任何土地之削去、清除或後移,或任何種類的堆土、填土或斜坡處理工程,承授人須自費進行及興建該等有需要之斜坡處理工程、擋土牆或其他支撐、防護或排水系統或附屬或將會或可能會或於今後任何時間成為必要的其他工程,以保護及支持該地段內的該等土地及任何毗連或毗鄰之政府土地或已出租土地,及排除及預防其後發生的任何泥土剝落、山泥傾瀉或土地下陷。承授人須於批地年期期間內的所有時間自費保養上述土地、斜坡處理工程、擋土牆或其他支撐、防護措施、排水系統或輔助或其他工程於修繕妥當及良好的狀況,致使地政總署署長(「署長」)滿意。批地文件特別條件第(33)(c)條規定,若於任何時間內由於承授人進行的工程或任何其他原因而造成任何泥土剝落、泥石傾瀉或土地下陷,承授人須自費還原和修復致使署長滿意,並須就因該等泥土剝落、山泥傾瀉或土地下陷而將會或可能引致、蒙受或招致的任何成本、費用、賠償、要求及申索彌償政府、其代理人及承辦商。批地文件特別條件第(33)(d)條規定署長有權以書面通知形式要求承授人進行、興建及保養上述土地、斜坡處理工程、擋土牆或其他支撐、防護措施、排水系統或輔助或其他工程,及還原和修復任何泥土剝落、泥石傾瀉或土地下陷,且如承授人忽略或未能在指明期限內遵從該通知致使署長滿意,署長可即時執行和進行任何有需要的工程,而承授人須在應要時向政府歸還該工程的費用連同任何行政或專業費用及收費。
- 3. 批地文件特別條件第(37)(a)條規定,承授人必須按署長絕對酌情決定的要求,自費在附錄圖則上 以綠色間黑斜線顯示的範圍(**「綠色間黑斜線範圍」**),進行與完成土力工程勘察、斜坡處理、 防止山泥傾瀉、緩解及補救工程,以達致署長滿意及必須在批地年期的期間內任何時候自費保養 綠色間黑斜線範圍,使其處於修繕妥當及良好的狀況,以達致署長滿意,包括一切土地、斜坡處理 工程、護土構築物、排水渠及在綠色間黑斜線範圍之內及之上的任何其他工程。如於批地年期的期間 內任何時候綠色間黑斜線範圍內發生任何山泥傾瀉、土地下陷或泥土剝落的情況,承授人須自費還原 及修復該綠色間黑斜線範圍以及署長認為(以其看法為最終看法並對承授人具約束力)與任何該等 地區毗連或毗鄰亦受影響範圍,以達致署長滿意。承授人須就上述山泥傾瀉、土地下陷或泥土剝落 而招致的一切責任、損失、收費、要求、訴訟、申索、司法程序、費用、損害和開支,對政府、其 代理人及承建商作出彌償。承授人須確保任何時候在綠色間黑斜線範圍內不得有任何非法挖掘或 棄置垃圾。在署長的事先書面批准下,承授人可搭建圍欄或其他障礙物,以防止非法挖掘或棄置 垃圾。除署長享有就違反批地文件條件具有任何其他權利或補償外,署長可在任何時候以書面通知 要求承授人進行上述土力工程勘測、斜坡處理、防止山泥傾瀉、緩解及補救工程並保養、還原及 修復受到上述山泥傾瀉、土地下陷或泥土剝落影響的任何土地、構築物或工程。如承授人忽略或 未能於通知所述期限內遵從該等通知以達致署長滿意,署長可於該等期限屆滿後執行及進行所需 工程,而承授人須應要求向政府支付有關費用。儘管批地文件特別條件第(37)(a)條另有規定,承授人 按批地文件特別條件第(37)條就綠色間黑斜線範圍或其任何部分的責任及權利將於政府向承授人給 予相關通知時完全終止。承授人不能對有關終止產生的任何損失、損害、滋擾或侵擾或招致的任何 開支向政府、署長或其授權的人員索取賠償。
- 4. 每名住宅物業擁有人均須分擔維修工程的費用。
- 5. 第BC003頁之圖則顯示已經或將會在發展項目所位於的土地之內或之外建造的斜坡、護土牆及有關構築物(「斜坡及護土構築物」)。
- 6. 根據發展項目公契及管理協議擬稿,管理人獲擁有人授權,聘請適當的合資格人士,按土力工程處 印發的「岩土指南第五冊 - 斜坡維修指南」(以不時的修訂本為準)和斜坡保養手冊及有關政府 部門不時發出有關保養斜坡、護土牆及相關構築物的其他指引(視乎情況適用),視察、維持及保養 批地文件要求的斜坡及護土構築物於修繕妥當及良好的保養狀態並對其進行一切必要的工程。

MAINTENANCE OF SLOPES 斜坡維修



No application to the Government for a modification of the Land Grant for the Phase is underway.

本期數現時並沒有向政府提出申請修改批地文件。

RELEVANT INFORMATION 有關資料

1. Noise mitigation measures

The following measures to mitigate road traffic noise impact from Sha Tin Road and Sha Lek Highway, etc. have been provided in the Phase:

- a) Fixed glazing and maintenance windows
- b) Windows with sliding panel behind (acoustic windows (baffle type))
- c) Auto close doors not for ventilation purpose (maintenance doors with auto-close system and not for ventilation purpose)
- d) Acoustic Balcony

Location of fixed glazing and maintenance windows, windows with sliding panel behind (acoustic windows (baffle type)), auto close doors not for ventilation purpose (maintenance doors with auto close system and not for ventilation purpose) and acoustic balcony:

Please refer to "Floor Plans of Residential Properties in the Phase" section of this Sales Brochure on pages AL001 to AL034 for details on the location of fixed glazing and maintenance windows, windows with sliding panel behind (acoustic windows (baffle type)), auto close doors not for ventilation purpose (maintenance doors with auto-close system and not for ventilation purpose) and acoustic balcony.

No owner shall alter, interfere with or remove, or permit or suffered to be altered, interfered with or removed any fixed glazing and maintenance windows, windows with sliding panel behind (acoustic windows (baffle type)) (if any), auto close doors not for ventilation purpose (maintenance doors with autoclose system and not for ventilation purpose) (if any) or acoustic balcony (if any) which form part of his residential unit except in accordance with the building plans.

2. Maintenance windows

Maintenance windows are openable for maintenance only.

Please refer to "Floor Plans of Residential Properties in the Phase" section of this Sales Brochure on pages AL001 to AL034 for details on the location of maintenance windows.

3. Gondola

During the necessary maintenance of the external walls of the Phase to be arranged by the Manager of the Development, the gondola will be operating in the airspace outside windows and above the roof/ flat roof/ garden/ the parapet walls of such units: -

Location

6/F to 12/F, 15/F to 23/F, 25/F to Roof of Crown Tower, Queen Tower 1 and Queen Tower 2

4. Residential units affected by Mobile Phone Antenna/ Communal Aerial Broadcast Distribution System/ Lightning Rod

<u>Description</u> <u>Location</u>

Mobile Phone Antenna Upper Roof Floor of Queen Tower 2

Communal Aerial Broadcast Distribution Upper Roof Floor of Queen Tower 1

System

Lightning Rod Upper Roof Floor of Crown Tower, Queen Tower 1 and Queen Tower 2

Please refer to the "Layout Plan of the Development" section of this Sales Brochure on page AK001 for identification of their approximate locations. Prospective purchasers should note the impact (if any) of the above facilities on individual units.

1. 噪音緩解措施

期數已提供以下措施以緩解沙田路、沙瀝公路等帶來的道路交通噪音影響:

- a) 固定式窗戶及維修窗
- b) 背面裝設滑動嵌板的窗戶(減音窗(擋音式))
- c) 不作通風用途的自動關閉式門(不作通風用途具自動關閉系統的維修門)
- d) 減音露台

固定式窗戶及維修窗、背面裝設滑動嵌板的窗戶(減音窗(擋音式))、不作通風用途的自動關閉式門 (不作通風用途具自動關閉系統的維修門)及減音露台的位置:

有關固定式窗戶及維修窗、背面裝設滑動嵌板的窗戶(減音窗(擋音式))、不作通風用途的自動關閉式門(不作通風用途具自動關閉系統的維修門)及減音露台位置的詳情,請參閱本售樓説明書第AL001至AL034頁「期數的住宅物業的樓面平面圖」一節。

任何業主不可(除非根據建築圖則)更改、干擾或移除或准許他人更改、干擾或移除其住宅單位的任何固定式窗戶及維修窗、背面裝設滑動嵌板的窗戶(減音窗(擋音式))(如有)、不作通風用途的自動關閉式門(不作通風用途具自動關閉系統的維修門)(如有)或減音露台(如有)。

2. 維修窗戶

維修窗戶只能在作維修時開啟。

有關維修窗戶位置的詳情,請參閱本售樓説明書第AL001至AL034頁「期數的住宅物業的樓面平面圖」一節。

3. 吊幣

在發展項目管理人安排期數外牆之必要維修進行期間,吊船將在該等大樓單位之窗戶外及天台/平台/花園/護牆上及其上之空間運作:—

位置

Crown Tower、Queen Tower 1 及 Queen Tower 2 之6樓至12樓、15樓至23樓、25樓至天台

4. 受電話天線/公共天線分布系統/避雷針影響之住宅單位

説明 <u>位置</u>

電話天線 Queen Tower 2 之上層天台 公共天線分布系統 Queen Tower 1 之上層天台

避雷針 Crown Tower、Queen Tower 1 及 Queen Tower 2 之上層天台

請參閱本售樓説明書第AK001頁的「發展項目的布局圖」一節,以識別其大約位置。請準買家注意上述設施對個別單位造成的影響(如有)。

RELEVANT INFORMATION 有關資料

5. External wall lighting

Location

7/F, 8/F, 10/F, 11/F, 15/F, 16/F, 18/F, 19/F, 21/F, 22/F, 25/F, 26/F and Roof of Crown Tower, Queen Tower 1 and Queen Tower 2

LED lighting on the external walls of the Phase may be turned on. Prospective purchasers should note the impact (if any) of the illumination of the LED lighting on individual units.

6. Main Entrance of the Development Improvement Works

Improvement of main entrance of the Development is being carried out by the Vendor and is expected to be completed in 2023, subject to Government's approvals.

7. Mitigation measures required by Drainage Impact Assessment

According to Drainage Impact Assessment report approved by Planning Department and Drainage Services Department, necessary drainage measures to alleviate flooding risks at adjoining areas to the Development as approved by the relevant Government authorities have been provided in the Development.

All drainage measures required by the Drainage Impact Assessment report and provided in the Development shall be maintained and operated by all owners of the Development at their own expenses.

8. Activities at Terraced Theatre

The terraced theatre of the Phase at the internal courtyard are facilities of the clubhouse and equipped with lighting and sound system. There will be occasional social events to be held at this facility. The Vendor advises prospective purchasers to conduct on-site visit for a better understanding of the development site and its facilities.

5. 外牆裝飾燈

位置

Crown Tower、Queen Tower 1 及Queen Tower 2 之7樓、8樓、10樓、11樓、15樓、16樓、18樓、19樓、21樓、22樓、25樓、26樓及天台

期數外牆LED裝飾燈可能開啟。請準買家注意LED裝飾燈之燈光對個別單位造成的影響(如有)。

6. 位於發展項目正門的改善工程

賣方現正進行位於發展項目正門的改善工程,預計於2023年完成,以政府的批准為準。

7. 排水影響評估要求的緩解措施

根據規劃署及渠務署批准的排水影響評估報告,為減低發展項目毗鄰地區發生水浸風險所需的排水措施已按照有關政府當局批准的設計在發展項目中提供。

所有按排水影響評估報告要求提供及已在發展項目中提供之排水措施必須由發展項目之所有業權擁有人自 費維修及維持其運作。

8. 於露天劇院之活動

此期數的露天劇院位於內部庭院,為會所設施,設有照明及音響系統,並將會舉辦非經常性的社交活動。 賣方建議準買方到發展地盤作實地考察,以對發展項目地盤及其設施有較佳了解。

WEBSITE ADDRESS FOR THE PHASE 期數的互聯網網址

The website address designated by the Vendor for the Phase for purpose of Part 2 of the Residential Properties (First-hand Sales) Ordinance: www.stmichel.com.hk/p1

賣方為施行《一手住宅物業銷售條例》第2部就期數指定的互聯網網站的網址: www.stmichel.com.hk/p1

INFORMATION IN APPLICATION FOR CONCESSION ON GROSS FLOOR AREA OF BUILDING 申請建築物總樓面面積寬免的資料

Breakdown of GFA Concessions Obtained for All Features

• Latest information on breakdown of GFA concessions as shown on the general building plans submitted to and approved by the Building Authority (BA) prior to the printing of the sales brochure is tabulated below. Information marked (#) may be based on information provided by the authorized person if the sales brochure is printed prior to submission of the final amendment plans to the BA. The breakdown of GFA concessions may be subject to further changes until final amendment plans are submitted to and approved by the BA prior to the issuance of the occupation permit for

the d	evelopment.	
		Area (m²)
	Disregarded GFA under Building (Planning) Regulations 23(3)(b)
1	Carpark and loading/unloading area excluding public transport terminus	15812.490
2	Plant rooms and similar services	
2.1	Mandatory feature or essential plant room, area of which is limited by respective Practice Notes for Authorized Persons, Registered Structural Engineers and Registered Geotechnical Engineers (PNAP) or regulation such as lift machine room, telecommunications and broadcasting (TBE) room, TBE room for access facilities for mobile services, rooftop telecommunications equipment room, intermediate telecommunications equipment room, refuse storage chamber, etc.	697.963
2.2	Mandatory feature or essential plant room, area of which is NOT limited by any PNAP or regulation such as room occupied solely by fire services installations (FSI) and equipment, meter room, transformer room, potable and flushing water tank, etc.	4228.847
2.3	Non-mandatory or non-essential plant room such as air-conditioning (A/C) plant room, air handling unit (AHU) room, etc.	Not Applicable
	Green Features under Joint Practice Notes 1 and 2	
3	Balcony	610.242
4	Wider common corridor and lift lobby	Not Applicable
5	Communal sky garden	Not Applicable
6	Acoustic fin	Not Applicable
7	Wing wall, wind catcher and funnel	Not Applicable
8	Non-structural prefabricated external wall	240.624
9	Utility platform	276.728
10	Noise barrier	Not Applicable

		Area (m²)
	Amenity Features	
11	Caretaker's quarters, counter, office, store, guard room and lavatory for	53.456
	watchman and management staff and owners' corporation office Residential recreational facilities including void, plant room, swimming pool	
12	filtration plant room, covered walkway, etc. serving solely the recreational	1811.552
12	facilities	1011.552
13	Covered landscaped and play area	911.359
14	Horizontal screen/covered walkway and trellis	235.380
15	Larger lift shaft	787.203
16	Chimney shaft	Not Applicable
	Other non-mandatory or non-essential plant room, such as boiler room,	
17	satellite master antenna television (SMATV) room	1.080
	Pipe duct, air duct and vertical riser for mandatory feature or essential plant	400.050
18	room	492.959
19	Pipe duct, air duct for non-mandatory or non-essential plant room	Not Applicable
20	Plant room, pipe duct, air duct for environmentally friendly system and feature	134.606
21	Void in duplex domestic flat and house	11.240
22	Sunshade and reflector	Not Applicable
23	Projecting planters and minor projection such as A/C box, A/C platform, window cill and projecting window	Not Applicable
	Other projection such as A/C box and A/C platform not covered in paragraph	
24	3(b) and (c) of PNAP APP-19, and maintenance walkway	Not Applicable
	Other Exempted Items	
25	Refuge floor including refuge floor cum sky garden	Not Applicable
26	Covered area under large projecting / overhanging feature	Not Applicable
27	Public transport terminus	Not Applicable
28	Party structure and common staircase	Not Applicable
29	Horizontal area of staircase, lift shaft and vertical duct solely serving floor	2868.273
	accepted as not being accountable for GFA	
30	Public passage	Not Applicable
31	Covered set back area	Not Applicable
20	Bonus GFA	Not Applicable
32	Bonus GFA Additional Green Features under Joint Practice Note (No. 8)	Not Applicable
33	Buildings adopting Modular Integrated Construction	Not Applicable
00	Dunungs adopting modular integrated constitution	I MOLAPPIICADIE

Note:

The above table is based on the requirements as stipulated in the Practice Note for Authorized Persons, Registered Structural Engineers and Registered Geotechnical Engineers ADM-2 issued by the Buildings Department. The Buildings Department may revise such requirements from time to time as appropriate.

INFORMATION IN APPLICATION FOR CONCESSION ON GROSS FLOOR AREA OF BUILDING 申請建築物總樓面面積寬免的資料

Estimated Energy Performance or Consumption for the Common Parts of the Development

Latest information on the estimated energy performance or consumption for the common parts of the development as submitted to the Building Authority prior to the printing of the sales brochures:

Part I		
Provision of Central Air Conditioning	YES	
Provision of Energy Efficient Features	YES	
	High efficient lighting	
Energy Efficient Features proposed:	2. High efficient A/C unit	

Part II: The predicted annual energy use of the proposed building/ part of building (Note 1)					
Location	Internal Floor Area Served (m²)	Annual Energy Use of Baseline Building (Note 2)		Annual Energy Use of Proposed Building	
Location	internal Floor Area Gervea (iii)	Electricity kWh/m²/annum	Town Gas / LPG unit/m²/annum	<u>Electricity</u> kWh/m²/annum	Town Gas / LPG unit/m²/annum
Area served by central building services installation (Notes 3)	23,632	453	Not Applicable	412	Not Applicable

Part III: The following installations are designed in accordance with the relevant Codes of Practices published by the Electrical & Mechanical Services Department (EMSD)				
Type of Installations	YES	NO	Not Applicable	
Lighting Installations	✓			
Air Conditioning Installations	✓			
Electrical Installations	✓			
Lift & Escalator Installations	✓			
Performance-based Approach			✓	

Environment Assessment of the Building



1. In general, the lower the estimated "Annual Energy Use" of the building, the more efficient of the building in terms of energy use.

For example, if the estimated "annual energy use of proposed building" is less than the estimated "annual energy use of baseline building", it means the predicted use of energy is more efficient in the proposed building than in the baseline building. The larger the reduction, the greater the efficiency.

The predicted annual energy use, in terms of electricity consumption (kWh/m²/annum) and town gas/LPG consumption (unit/m²/annum), of the development by the internal floor area served, where:-

- (a) "total annual energy use" has the same meaning of "annual energy use" in the BEAM Plus New Buildings (current version); and
- (b) "internal floor area", in relation a building, a space or a unit means the floor area of all enclosed space measured to the internal faces of enclosing external and/or party walls.
- 2. "Baseline Building" has the same meaning as "Baseline Building Model (zero-credit benchmark)" in the BEAM Plus New Buildings (current version).
- 3. "Central Building Services Installation" has the same meaning as that in the Code of Practice for Energy Efficiency of Building Services Installation issued by the Electrical and Mechanical Services Department.

INFORMATION IN APPLICATION FOR CONCESSION ON GROSS FLOOR AREA OF BUILDING 申請建築物總樓面面積寬免的資料

獲寬免總樓面面積的設施分項

● 於印製售樓説明書前呈交予並已獲建築事務監督批准的一般建築圖則上有關總樓面面積寬免的分項的最新資料,請見下表。如印製售樓説明書時尚未呈交最終修訂圖則予建築事務監督,則有(#)號的資料可以由認可人士提供的資料作為基礎。直至最終修訂圖則於發出佔用許可證前呈交予並獲建築事務監督批准前,以下分項資料仍可能有所修改。

		面積(平方米)				
	根據《建築物(規劃)條例》第23(3)(b)條不計算的總樓面面積					
1	停車場及上落客貨地方(公共交通總站除外)	15812.490				
2	機房及相類設施					
2.1	所佔面積受相關《認可人士、註冊結構工程師及註冊岩土工程師作業備考》 (《作業備考》)或規例限制的強制性設施或必要機房,例如升降機機房、電 訊及廣播設備室(訊播室)、為流動通訊接達設施而設的訊播室、天台電訊設 備室、中層電訊設備室、垃圾房等	697.963				
2.2	所佔面積不受任何《作業備考》或規例限制的強制性設施或必要機房,例如僅 由消防裝置及設備佔用的房間、電錶房、電力變壓房、食水及鹹水缸等	4228.847				
2.3	非強制性或非必要機房,例如空調機房、送風櫃房等	不適用				
	根據聯合作業備考第1及第2號提供的環保設施					
3	露台	610.242				
4	加闊的公用走廊及升降機大堂	不適用				
5	公用空中花園	不適用				
6	隔聲鰭	不適用				
7	翼牆、捕風器及風斗	不適用				
8	非結構預製外牆	240.624				
9	工作平台	276.728				
10	隔音屏障	不適用				

		面積(平方米)		
	適意設施			
11	管理員宿舍、供保安人員和管理處員工使用的櫃位、辦事處、貯物室、警衛室 和廁所,以及業主立案法團辦事處	53.456		
12	住戶康樂設施,包括僅供康樂設施使用的中空空間、機房、游泳池的濾水機房 、有蓋人行道等	1811.552		
13	有蓋園景區及遊樂場地	911.359		
14	横向屏障/ 有蓋人行道及花棚	235.380		
15	擴大升降機槽	787.203		
16	煙囪管道	不適用		
17	其他非強制性或非必要機房,例如鍋爐房、衞星電視共用天線房	1.080		
18	強制性設施或必要機房所需的管槽、氣槽及垂直立管	492.959		
19	非強制性設施或非必要機房所需的管槽及氣槽	不適用		
20	環保系統及設施所需的機房、管槽及氣槽	134.606		
21	複式住宅單位及洋房的中空空間	11.240		
22	遮陽篷及反光罩	不適用		
23	伸出式花槽及小型伸出物,例如空調機箱、空調機平台、窗檻及伸出的窗台	不適用		
24	《作業備考》APP-19 第 3(b) 及 (c) 段沒有涵蓋的其他伸出物,如空調機箱及空調機平台,及維修通道	不適用		
	其他項目			
25	庇護層,包括庇護層兼空中花園	不適用		
26	大型伸出/ 外懸設施下的有蓋地方	不適用		
27	公共交通總站	不適用		
28	共用構築物及公用樓梯	不適用		
29	僅供獲接納不計入總樓面面積的樓層使用的樓梯、升降機槽及垂直管道的水平 面積	2868.273		
30	公眾通道	不適用		
31	有蓋的後移部分	不適用		
額外總樓面面積				
32	額外總樓面面積	不適用		
根據聯合作業備考(第8號)提供的額外環保設施				
33	採用「組裝合成」建築法的樓宇	不適用		

註

上述表格是根據屋宇署所發出的《認可人士、註冊結構工程師及註冊岩土工程師作業備考》ADM-2 規定的要求而制訂的。屋宇署會按實際需要不時更改有關要求。

INFORMATION IN APPLICATION FOR CONCESSION ON GROSS FLOOR AREA OF BUILDING

申請建築物總樓面面積寬免的資料

發展項目的公用部分的預計能量表現或消耗

於印製售樓説明書前呈交予建築事務監督發展項目的公用部份的預計能量表現或消耗的最近期資料:

第I部分		
是		
是		
1. 節能照明系統		
2. 節能空調系統		

第Ⅱ部分: 擬興建樓宇/部分樓宇預計每年能源消耗量(註腳1):-					
(A) EP	使用有關裝置的內部樓面面積 (平方米)	基線樓宇每年能源消耗量(註腳2)		擬興建樓宇每年能源消耗量	
位置		電力	煤氣/石油氣	電力	煤氣/石油氣
		千瓦小時/平方米/年	用量單位/平方米/年	千瓦小時/平方米/年	用量單位/平方米/年
有使用中央屋宇裝備裝置(註腳3)的部分	23,632	453	不適用	412	不適用

第Ⅲ部分: 以下裝置乃按機電工程署公布的相關實務守則設計:-				
裝置類型	是	否	不適用	
照明裝置	✓			
空調裝置 電力裝置	✓			
電力裝置	✓			
升降機及自動梯的裝置	✓			
以總能源為本的方法			✓	

建築物的環境評估

級色建築認證 在印刷此售樓說明書或其附頁前,本物業根據香港級色建築 議會有限公司頒授/發出的綠建環評認證評級。 SILVER 銀級與學學學 BEAM Plus 東西爾里 FAS0025/24

註腳:

1. 一般而言,一棟樓宇的預計"每年能源消耗量"愈低,其節約能源的效益愈高。如一棟樓宇預計的"每年能源消耗量"低於該樓宇的"基線樓宇每年能源消耗量",則代表預計該樓宇的能源應用較其基線樓宇有效,削減 幅度愈大則代表有關樓宇能源節約的效益愈高。

預計每年能源消耗量[以耗電量(千瓦小時/平方米/年)及煤氣/石油氣消耗量(用量單位/平方米/年)計算],指將發展項目的每年能源消耗總量除以使用有關裝置的內部樓面面積所得出的商,其中:

- (a) "每年能源消耗量"與新建樓宇BEAM Plus標準(現行版本)中的「年能源消耗」具有相同涵義;及
- (b) 樓宇、空間或單位的"內部樓面面積",指外牆及/或共用牆的內壁之內表面起量度出來的樓面面積。
- 2. "基準樓宇"與新建樓宇BEAM Plus標準(現行版本)中的"基準建築物模式(零分標準)"具有相同涵義。
- 3. "中央屋宇裝備裝置"與機電工程署發出的《屋宇裝備裝置能源效益實務守則》中的涵義相同。

DATE OF PRINTING OF SALES BROCHURE 售樓説明書印製日期

Date of printing of this Sales Brochure: 22nd March 2021.

本售樓説明書印製日期: 2021年3月22日。

POSSIBLE FUTURE CHANGE 日後可能出現的改變

There may be future changes to the Phase and the surrounding areas.

期數及其周邊地區日後可能出現改變。

Examination / Revision Date	Revision Made 所作修改		
檢視/修改日期	Page Number 頁次	Revision Made 所作修改	
	AE001, AE002	Relationship between Parties involved in the Phase is updated. 更新有參與期數的各方的關係。	
28th April 2021	Al001, Al002	Aerial Photographs of the Phase are updated. 更新期數的鳥瞰照片。	
2021年4月28日	AU001-AU006	Elevation Plans for the Phase are updated. 更新期數的立面圖。	
	AX013, AX016	Fittings, Finishes and Appliances are updated. 更新裝置、裝修物料及設備。	
	AH001	Location plan of the Development is updated. 更新發展項目的所在位置圖。	
	Al001, Al002	Aerial Photographs of the Phase are updated. 更新期數的鳥瞰照片。	
	AK001	Layout Plan for the Development is updated. 更新發展項目的布局圖。	
	AL001, AL004, AL006, AL008, AL010, AL012, AL014, AL016, AL018, AL020, AL022, AL024, AL026, AL028, AL030, AL032, AL034	Floor Plans for Residential Properties in the Phase are updated. 更新期數的住宅物業的樓面平面圖。	
	AN001-AN006	Floor Plans for the Parking Spaces in the Phase are updated. 更新期數中的停車位的樓面平面圖。	
27th July 2021 2021年7月27日	AT001-AT004	Cross-section Plan of Building in the Phase are updated. 更新期數中的建築物的橫截面圖。	
	AU001-AU006	Elevation Plan for the Phase are updated. 更新期數的立面圖。	
	AV001	Information on Common Facilities in the Phase is updated. 更新期數中的公用設施的資料。	
	AX001, AX002, AX003, AX005, AX015, AX027, AX029, AX030, AX032, AX034, AX035, AX037, AX038, AX040, AX059, AX060, AX064, AX065, AX066, AX067, AX071, AX073, AX074, AX078, AX079, AX081, AX088, AX095, AX103, AX109, AX115	Fittings, Finishes and Appliances are updated. 更新裝置、裝修物料及設備。	
	BG001, BG003	Information in Application for Concession on Gross Floor Area of Building is updated. 更新申請建築物總樓面面積寬免的資料。	

Examination / Revision Date	Revision Made 所作修改		
檢視/修改日期	Page Number 頁次	Revision Made 所作修改	
	AB001-AB006	Notes to purchasers of first-hand residential properties are updated. 更新一手住宅物業買家須知。	
	AF001, AF004	Information on design of the Phase is updated. 更新期數的設計的資料。	
	AH001	Location plan of the Development is updated. 更新發展項目的所在位置圖。	
	Al001, Al002	Aerial Photographs of the Phase are updated. 更新期數的鳥瞰照片。	
	AK001	Layout Plan of the Development is updated. 更新發展項目的布局圖。	
26th October 2021 2021年10月26日	AL006, AL008, AL010, AL012, AL016, AL018, AL020, AL022, AL026, AL030, AL032, AL034	Floor Plans of Residential Properties in the Phase are updated. 更新期數的住宅物業的樓面平面圖。	
	AN001-AN005	Floor Plans of Parking Spaces in the Phase are updated. 更新期數中的停車位的樓面平面圖。	
	AT001-AT004	Cross-section Plans of Building in the Phase are updated. 更新期數中的建築物的橫截面圖。	
	AU001-AU006	Elevation Plans for the Phase are updated. 更新期數的立面圖。	
	AV001	Information on Common Facilities in the Phase is updated. 更新期數中的公用設施的資料。	
	BG001, BG003	Information in Application for Concession on Gross Floor Area of Building is updated. 更新申請建築物總樓面面積寬免的資料。	
	AH001	Location Plan of the Development is updated. 更新發展項目的所在位置圖。	
	AJ001	Outline Zoning Plan relating to the Development is updated. 更新關乎發展項目的分區計劃大綱圖。	
	AK001	Layout Plan of the Development is updated. 更新發展項目的布局圖。	
24th January 2022 2022年1月24日	AL028	Floor Plan of Residential Properties in the Phase is updated. 更新期數的住宅物業的樓面平面圖。	
	AU001-AU006	Elevation Plans for the Phase are updated. 更新期數的立面圖。	
	AX022	Fittings, Finishes and Appliances is updated. 更新裝置、裝修物料及設備。	
	BG001, BG003	Information in Application for Concession on Gross Floor Area of Building is updated. 更新申請建築物總樓面面積寬免的資料。	

Examination / Revision Date 檢視/修改日期	Revision Made 所作修改	
	Page Number 頁次	Revision Made 所作修改
20th April 2022 2022年4月20日	AC001	Information on the Phase is updated. 更新期數的資料。
	AF001, AF004	Information on design of the Phase is updated. 更新期數的設計的資料。
	AG001	Information on Property Management is updated. 更新物業管理的資料。
	AH001	Location Plan of the Development is updated. 更新發展項目的所在位置圖。
	AK001	Layout Plan of the Development is updated. 更新發展項目的布局圖。
	AL008, AL028, AL030, AL032	Floor Plans of Residential Properties in the Phase are updated. 更新期數的住宅物業的樓面平面圖。
	AN001-AN005	Floor Plans of the Parking Spaces in the Phase are updated. 更新期數中的停車位的樓面平面圖。
	AU001-AU006	Elevation Plans for the Phase are updated. 更新期數的立面圖。
6th May 2022 2022年5月6日	AX027-AX040	Fittings, Finishes and Appliances are updated. 更新裝置、裝修物料及設備。
29th July 2022 2022年7月29日	AH001	Location Plan of the Development is updated. 更新發展項目的所在位置圖。
	AU001-AU006	Elevation Plans for the Phase are updated. 更新期數的立面圖。
	AX027, AX029, AX030, AX032, AX034, AX035, AX037, AX038, AX040	Fittings, Finishes and Appliances are updated. 更新裝置、裝修物料及設備。

Examination / Revision Date 檢視/修改日期	Revision Made 所作修改	
	Page Number 頁次	Revision Made 所作修改
11th August 2022 2022年8月11日	AC001	Information on the Phase is updated. 更新期數的資料。
	AD001	Information on Vendor and Others Involved in the Phase is updated. 更新賣方及有參與期數的其他人的資料。
	AG001	Information on Property Management is updated. 更新物業管理的資料。
	AP001, AP004, AP005, AP007	Summary of Deed of Mutual Covenant are updated. 更新公契的摘要。
	AW001	Inspection of Plans and Deed of Mutual Covenant is updated. 更新閲覽圖則及公契。
	BA001	Miscellaneous Payments by Purchaser is updated. 更新買方的雜項付款。
	BE001	Relevant Information is updated. 更新有關資料。
	BJ001-BJ002	Information Required to be set out by the Director of Lands under Consent Scheme are deleted. 取消按地政總署署長同意方案要求列出的資料。
27th October 2022 2022年10月27日	AH001	Location Plan of the Development is updated. 更新發展項目的所在位置圖。
	AX009	Fittings, Finishes and Appliances is updated. 更新裝置、裝修物料及設備。
	AX009A - AX009B	Additional pages for updated Fittings, Finishes and Appliances. 附加頁供已更新的裝置、裝修物料及設備。
19th January 2023 2023年1月19日	AH001	Location Plan of the Development is updated. 更新發展項目的所在位置圖。
	AJ001	Outline Zoning Plan relating to the Development is updated. 更新關乎發展項目的分區計劃大綱圖。
	AK001	Layout Plan of the Development is updated. 更新發展項目的布局圖。
	AX027, AX029, AX030, AX032, AX034, AX035, AX037, AX038, AX040	Fittings, Finishes and Appliances are updated. 更新裝置、裝修物料及設備。
14th February 2023 2023年2月14日	AX027, AX029, AX030, AX032, AX034, AX035, AX037, AX038, AX040	Fittings, Finishes and Appliances are updated. 更新裝置、裝修物料及設備。
17th April 2023 2023年4月17日	AB003, AB006	Notes to purchasers of first-hand residential properties are updated. 更新一手住宅物業買家須知。
	Al001 - Al003	Aerial Photographs of the Phase are updated. 更新期數的鳥瞰照片。

Examination / Revision Date 檢視/修改日期	Revision Made 所作修改	
	Page Number 頁次	Revision Made 所作修改
13th July 2023 2023年7月13日	AH001	Location Plan of the Development is updated. 更新發展項目的所在位置圖。
12th October 2023 2023年10月12日	AH001	Location Plan of the Development is updated. 更新發展項目的所在位置圖。
	Al002 - Al004	Aerial Photographs of the Phase are updated. 更新期數的鳥瞰照片。
	Al005	Additional Page for Aerial Photographs of the Phase. 附加頁供已更新期數的鳥瞰照片。
	BG001 - BG004	Information in Application for Concession on Gross Floor Area of Building is updated. 更新申請建築物總樓面面積寬免的資料。
9th January 2024 2024年1月9日	AH001	Location Plan of the Development is updated. 更新發展項目的所在位置圖。
	AJ001	Outline Zoning Plan relating to the Development is updated. 更新關乎發展項目的分區計劃大綱圖。
	BG001, BG003	Information in Application for Concession on Gross Floor Area of Building is updated. 更新申請建築物總樓面面積寬免的資料。
14th March 2024 2024年3月14日	AH001	Location Plan of the Development is updated. 更新發展項目的所在位置圖。
	BG002, BG004	Information in Application for Concession on Gross Floor Area of Building is updated. 更新申請建築物總樓面面積寬免的資料。
12th June 2024 2024年6月12日	Al002 - Al003	Aerial Photographs of the Phase are updated. 更新期數的鳥瞰照片。
	Al004 - Al005	Blank pages are added. 新增空白頁。
	AJ001	Outline Zoning Plan relating to the Development is updated. 更新關乎發展項目的分區計劃大綱圖。
11th September 2024 2024年9月11日	AH001	Location Plan of the Development is updated. 更新發展項目的所在位置圖。
	AL006, AL008, AL010, AL012, AL014, AL016, AL018, AL020, AL022, AL024, AL026, AL028, AL030, AL032, AL034	Floor Plans of Residential Properties in the Phase are updated. 更新期數的住宅物業的樓面平面圖。
9th December 2024 2024年12月9日	AD001	Information on Vendor and Others Involved in the Phase is updated. 更新賣方及有參與期數的其他人的資料。
	AH001	Location Plan of the Development is updated. 更新發展項目的所在位置圖。

Examination / Revision Date 檢視/修改日期	Revision Made 所作修改	
	Page Number 頁次	Revision Made 所作修改
6th March 2025 2025年3月6日	AH001	Location Plan of the Development is updated. 更新發展項目的所在位置圖。
	BG001, BG003	Information in Application for Concession on Gross Floor Area of Building is updated. 更新申請建築物總樓面面積寬免的資料。





